



2302 E. SAGE RD.

KINGSVILLE, TEXAS 78363

MEMORANDUM

TO:

South Texas Water Authority Board of Directors

FROM:

Rudy Galvan, Jr., President

DATE:

September 21, 2020

SUBJECT:

Meeting Notice and Agenda for the South Texas Water Authority

A Regular Meeting of the STWA Board of Directors is scheduled for:

Tuesday, September 29, 2020

5:30 p.m.
South Texas Water Authority
2302 East Sage Road, Kingsville, Texas

The Board will consider and act upon any lawful subject which may come before it, including among others, the following:

PLEASE NOTE: THIS MEETING WILL BE HELD BY REMOTE ACCESS ONLY IN ACCORDANCE WITH THE MARCH 16, 2020 ORDER BY GOVERNOR ABBOTT TEMPORARILY SUSPENDING CERTAIN REQUIREMENTS OF THE TEXAS OPEN MEETINGS ACT TO ADVANCE THE GOAL OF LIMITING FACE-TO-FACE MEETINGS TO SLOW THE SPREAD OF COVID-19. NO PERSONS WILL BE AT THE MEETING LOCATION AND NO EQUIPMENT WILL BE AT THE MEETING FOR ACCESS TO THE MEETING. HOWEVER, MEMBERS OF THE PUBLIC MAY ACCESS THIS MEETING BY TELEPHONE AND PARTICIPATE IN THE MEETING BY CALLING ONE OF THE FOLLOWING TOLL-FREE NUMBERS AND ENTERING THE MEETING ID AND PASSWORD BELOW:

(877) 853-5257 or (888) 475-4499 MEETING ID: 864 8840 2221 PASSWORD: 826484

PLEASE SEE THE AUTHORITY'S WEBSITE AT <u>WWW.STWA.ORG</u> FOR THE MEETING PACKET.

Agenda

- 1. Call to order.
- 2. Citizen comments. This is an opportunity for citizens to address the Board of Directors concerning an issue of community interest that is not on the agenda. Comments on the agenda items must be made when the agenda item comes before the Board. The President may place a time limit on all comments. The response of the Board to any comment under this heading is limited to making a statement of specific factual information in response to the inquiry, or, reciting existing policy in response to the inquiry. Any deliberation of the issue is limited to a proposal to place it on the agenda for a later meeting.
- 3. Approval of Minutes. (Attachment 1)
- 4. Treasurer's Report/Payment of Bills. (Attachment 2)
- 5. Fiscal Year 2020 Budget Amendments. (Attachment 3)

- 6. Tax year 2020 tax roll/levy for the South Texas Water Authority's district in Kleberg County. (Attachment 4)
- 7. **Resolution 20-29**. Resolution adopting the tax roll/levy for the South Texas Water Authority's district in Kleberg County for tax year 2020. (Attachment 5)
- 8. Tax year 2020 tax roll/levy for the South Texas Water Authority's district in Nueces County. (Attachment 6)
- 9. **Resolution 20-30.** Resolution adopting the tax roll/levy for the South Texas Water Authority's district in Nueces County for tax year 2020. (Attachment 7)
- 10. STWA Investment Policies: (Attachment 8)
 - a) South Texas Water Authority General Fund
 - b) South Texas Water Authority Debt Service Fund
 - c) South Texas Water Authority Capital Projects Fund
- 11. **Resolutions 20-31 through 20-33.** Resolutions approving the following South Texas Water Authority Investment Policies: (Attachment 9)
 - a) South Texas Water Authority General Fund
 - b) South Texas Water Authority Debt Service Fund
 - c) South Texas Water Authority Capital Projects Fund
- 12. Chapter V Employee Compensation and Procedure for Compensation and Interim Salaries for Management Positions. (Attachment 10)
- 13. FY 2021 Staffing. (Attachment 11)
 - Executive Director anticipated retirement in August 2021 and Replacement Procedures: Selection Committee, Advertisement, Qualifications, Use of Consultant
- 14. Discussion with possible action on camera and/or security system. (Attachment 12)
- 15. Vehicle, trailer and equipment GPS devices. (Attachment 13)
- 16. Request by the City of Driscoll to Pay Past Due Invoices in Installments Written Agreement Authorization to Work with Legal Counsel to Develop Agreement, Presentation to the City of Driscoll for Approval and Execution if Approved by the City of Driscoll Council. (Attachment 14)
- 17. Purchase of updated time clock system. (Attachment 15)
- 18. C. Ekrut, NewGen Strategies, Summary of City of Corpus Christi Rate Model Proposed Rates Wholesale Water Rate Review. (Attachment 16)

19. Nueces County project for construction of Banquete Pump Station to serve the Nueces Water Control and Improvement District #5 (Banquete) and Nueces Water Supply Corporation. (Attachment 17)

20. Adjournment.

The Board may go into closed session at any time when permitted by Chapter 551, Government Code. Before going into closed session a quorum of the Board must be assembled in the meeting room, the meeting must be convened as an open meeting pursuant to proper notice, and the presiding officer must announce that a closed session will be held and must identify the sections of Chapter 551, Government Code, authorizing the closed session.

RG/CGS/fdl Attachment

This meeting notice was posted on STWA's website, www.stwa.org, and on indeer and outdoor bulletin poards at STWA's administrative offices.

2302 East Sage Road, Kingsville, Texas at

Assistant Secretary

ATTACHMENT 1

Approval of Minutes

Public Hearing Minutes September 8, 2020

(This meeting was held remotely by phone and Zoom.)

Board Members Present:

Board Members Absent:

Rudy Galvan, Jr. Brandon Barrera Filiberto Treviño Jose Graveley Kathleen Lowman Lupita Perez Patsy Rodgers

Staff Present:

Guests Present:

Carola G. Serrato Frances De Leon Jo Ella Wagner Baldemar Garcia, Ricardo Water Supply Corporation

1. <u>Call to Order</u>.

Mr. Rudy Galvan, Jr., Board President, called the Public Hearing of the STWA Board of Directors to order at 5:30 p.m. A quorum was present.

2. <u>Public Hearing on proposed \$0.086926 per \$100 valuation tax rate for Fiscal Year 2021/Tax Year 2020.</u>

Mr. Galvan announced the opening of the Public Hearing on the proposed \$0.086926 per \$100 valuation tax rate for Fiscal Year 2021/Tax Year 2020. Ms. Serrato stated that this year, legislation restricts the increase in the tax rate to 3.5%. Legal counsel Bill Flickinger reviewed the Water District Notice of Public Hearing on Tax Rate. The notice has been sent to the Nucces and Kleberg County Assessors and has been posted on STWA's website. No comments were received on the proposed tax rate.

3. Public Comment.

No public comments were made.

4. Adjournment.

With no further business to discuss, Mr. Graveley made a motion to adjourn the public hearing at 5:40 p.m. Mr. Treviño seconded. All voted in favor.

Respectfully submitted,

Assistant Secretary

Public Hearing Minutes September 8, 2020

(This meeting was held remotely by phone and Zoom.)

Board Members Present:

Board Members Absent:

Rudy Galvan, Jr. Brandon Barrera Filiberto Treviño Jose Graveley Kathleen Lowman Lupita Perez Patsy Rodgers

Staff Present:

Guests Present:

Carola G. Serrato Frances De Leon Jo Ella Wagner Baldemar Garcia, Ricardo Water Supply Corporation

1. Call to Order.

Mr. Rudy Galvan, Jr., Board President, called the Public Hearing of the STWA Board of Directors to order at 5:41 p.m.

- 2. Petition for Addition of Certain Lands to the South Texas Water Authority.
 - a. Robstown Hardware Company 30 Acre Tract out of Section thrity-five (35), Geo. H. Paul Subdivision of the Driscoll Ranch, a subdivision in Nueces County, Texas

Ms. Serrato stated that representatives of the Robstown Hardware Company property approached the Nueces Water Supply Corporation requesting service outside of the Authority's district boundaries. The resolution approving annexation will be presented at the Regular Board Meeting. Approval of the annexation petitions enables the landowners to receive service and pay in-district rates to the Nueces Water Supply Corporation, and allows the properties to become taxable.

3. Public Comment.

Mr. Galvan called for public comment. No comments from the public were made.

4. Adjournment.

With no further business to discuss, Mr. Treviño made a motion to adjourn the Public Hearing at 5:45 p.m. Ms. Lowman seconded and all voted in favor.

Respectfully submitted,

Frances De Leon
Assistant Secretary

Regular Board of Directors Meeting September 8, 2020

Minutes

(This meeting was held remotely by phone and Zoom.)

Board Members Present:

Board Members Absent:

Rudy Gaivan, Jr. Brandon Barrera Filiberto Treviño Jose Graveley Kathleen Lowman Lupita Perez Patsy Rodgers

Staff Present:

Guests Present:

Carola G. Serrato Frances De Leon Jo Ella Wagner Baldemar Garcia, Ricardo Water Supply Corporation

1. Call to Order.

Mr. Rudy Galvan, Jr., Board President, called the Regular Meeting of the STWA Board of Directors to order at 5:45 p.m. A quorum was present.

2. Citizen Comments.

Mr. Galvan opened the floor to citizen's comments. No comments were made.

3. <u>Approval of Minutes.</u>

Mr. Treviño made a motion to approve the minutes of the August 4, 2020 Regular Meeting as presented. Ms. Perez seconded. The motion passed by unanimous vote.

Mr. Treviño made a motion to approve the minutes of the August 20, 2020 Management Selection Committee Meeting as presented. Ms. Lowman seconded. The motion passed by unanimous vote.

4. <u>Treasurer's Report/Payment of Bills.</u>

The following reports were presented for the Board's consideration:

Treasurer's Report for period ending July 31, 2020
Revenue Fund Income Statement for period ending July 31, 2020
Tax Fund Income Statement for period ending July 31, 2020
Special Services Income Statement for period ending July 31, 2020
STWA Revenue Fund Balance Sheet – July 31, 2020
STWA Revenue Fund GL Account Summary Report as of July 31, 2020
STWA Debt Service Fund Income Statement for period ending July 31, 2020

STWA Debt Service Fund Balance Sheet – July 31, 2020
STWA Debt Service Fund GL Account Summary Report as of July 31, 2020
STWA Capital Projects Fund Income Statement for period ending July 31, 2020
STWA Capital Projects Fund Balance Sheet – July 31, 2020
STWA Capital Projects Fund GL Account Summary Report as of July 31, 2020
FY 2020 Cathodic Protection Expenses Breakdown
2012 Bond Election Report
Anticipated vs. Actual Water Rate Charged
Maintenance & Technical Report from O&M Supervisor
Cathodic Protection Update
STWA Staff Certifications

The following outstanding invoices were presented for Board approval:

•	Kevin Kieschnick	\$ 234.26
•	City of Corpus Christi	\$ 128,817.07
•	Nueces County Appraisal District	\$ 2,464.00
•	Willatt & Flickinger	\$ 1,724.40
•	Kleberg County Appraisal District	\$ 5,340.58

A motion was made by Mr. Graveley and seconded by Mr. Barrera to approve the Treasurer's Report and payment of the bills as presented. The motion carried.

5. <u>Fiscal Year 2021 budget, revenues and rates.</u>

Ms. Serrato presented the final Fiscal Year 2021 Budget based on the current Handling Charge of \$0.426386/1000 gallons, a total tax rate of \$0.086926/\$100 valuation – an increase of \$0.00015 or 3.49% from last year. The total tax rate is comprised of an O&M tax rate of \$0.070986/\$100 valuation and I&S tax rate of \$0.015940/\$100 valuation. The budget includes an increase of 12.5 cents/1000 gallons in the Cost of Water from the City of Corpus Christi, a 1.8% Cost of Living increase totaling \$7,807 with the exception of the Executive Director, the newly hired Field Technician and the vacant O&M Supervisor position, and capital purchases of \$242,763 resulting in an ending balance of \$292,395.

Mr. Barrera asked about the impact on the overall budget if the current tax rate is adopted. Ms. Serrato estimated the result would be about a \$90,000 decrease in revenues. Mr. Treviño made a motion to keep the same tax rate and place a freeze on salary increases, wage rates, cost of living and new hires for the next year. Ms. Serrato pointed out that a freeze would prevent hiring of the O&M Supervisor position which has already been advertised. Mr. Trevino elaborated that he meant new head count rather than new hires. Ms. Serrato stated that in regards to the cost of living increase, the current situation makes it difficult to keep employees motivated to continue coming to work. She pointed out that the City of Bishop and Kleberg County have provided incentives for those employees reporting to work. Mr. Barrera said he knows of no one getting raises right now and the benefits provided by STWA are better than those offered by the federal government and employees should be thankful that they have a job that offers those benefits. Ms. Lowman pointed out that employers have been paying essential workers extra and she feels

that STWA employees are essential workers who should be compensated for being at work whether it puts them in danger or not. Ms. Perez agreed and added that these are very hard times financially and emotionally and the focus should be on trying to help rather than taking away from employees. Mr. Graveley agreed that those were good points and added that he favors Mr. Trevino's motion with the exception of not providing the 1.8% cost of living increase. He added that employees should be shown appreciation for continuing to doing their jobs during the pandemic. Mr. Treviño rephrased his motion and moved to keep same tax rate but allow no additional head count until the pandemic conditions are stable. Mr. Graveley seconded and the motion failed on a vote of 4 to 2 with Ms. Lowman and Ms. Perez voting against. Mr. Gravely made a motion to keep the same tax rate. Mr. Barrera seconded. All voted in favor.

6. **Resolution 20-26.** Resolution adopting the recommended Fiscal Year 2021 budget.

Mr. Treviño made a motion to approve the FY 2021 budget. The motion was seconded by Mr. Gravely and passed by unanimous vote.

7. Resolution 20-27. Resolution adopting the Fiscal Year 2021/Tax Year 2020 tax rate.

Mr. Gravely made a motion to approve Resolution 20-27 adopting the Fiscal Year 2021/Tax Year 2020 M&O tax rate of \$0.070971 per \$100 assessed valuation and the I&S tax rate of \$0.015940 per \$100 assessed valuation for a total tax rate of \$0.086911 per \$100 of taxable value. The motion was seconded by Mr. Barrera and passed with all voting in favor.

8. Quote for painting of 32,000-gallon ground storage tank at Central Pump Station.

Ms. Serrato presented a quote from Pittsburg Tank in the amount of \$35,794 for painting the smaller Central ground storage tank. She explained that the cost for repainting is included in the FY21 budget. She added that Diamond Enterprises quoted about \$65,000 for painting the interior of the tank and spot painting the exterior. Pittsburg's quote is \$35,794 for painting the exterior and interior and applying a coating to the seams of the bolted tank. She added that another company was contacted by Armando Yruegas but did not submit a quote. In addition, she has been in contact with NG Painting but a quote has not been received. Legal counsel Bill Flickinger has advised that the Board can approve the quote as long as work does not begin until October 1st. Ms. Lowman made a motion to approve the quote from Pittsburg Tank in the amount of \$35,794 unless the quote from NG Painting is lower and giving Ms. Serrato the authority to decide. Mr. Graveley seconded. All voted in favor.

9. Quote for Black Mountain Accounting Software.

Ms. Serrato presented a quote for Black Mountain software for \$29,263 and requested authorization to purchase the software. She explained that the software should address issues with maintaining financial records and should assist with allocation of costs to provide service to wholesale customers. The package includes copies for STWA, RWSC and NWSC and the necessary training at no additional charge. Ms. Lowman made a motion to authorize purchase of the Black Mountain software at a cost of \$29,263. Mr. Treviño seconded. All voted in favor.

- 10. Approval of Annexation of Certain Lands to the South Texas Water Authority.
 - a. Robstown Hardware Company, 30 Acre Tract out of Section thirty-five (35), Geo. H. Paul Subdivision of the Driscoll Ranch, a subdivision of Nueces County, Texas.

Ms. Serrato stated that approval of Resolution 20-28 finalizes the annexation process for this property and she recommended adoption of the resolution.

11. Resolution 20-28. Resolution approving Annexation of Certain Lands to the South
Texas Water Authority. (Robstown Hardware Company, 30 Acre Tract out of Section
thirty-five (35), Geo. H. Paul Subdivision of the Driscoll Ranch, a subdivision of Nueces
County, Texas)

Mr. Graveley made a motion to adopt Resolution 20-28. The motion was seconded by Ms. Perez and passed unanimously.

12. <u>Chapter V – Employee Compensation and Procedure for Compensation.</u>

Ms. Serrato presented Chapter V – Employee Compensation and Procedure for Compensation of STWA's Personnel Policy. She stated that although the policy indicates that the Executive Director has the authority to determine staff compensation, a recent meeting of the Management Selection Committee included discussion about compensation for the Interim O&M Supervisor and a comment was made that the Interim Supervisor should not be compensated while performing extra duties. She added that if the Board wants to change the authority of the Executive Director to set salaries, an amendment to this policy will be needed. Mr. Treviño commented that other staff members have been assisting with the O&M Supervisor's task so he believes that the Interim Supervisor should only be compensated once he meets the qualifications and Ms. Serrato responded that he does have the needed certification. Mr. Treviño also commented that his experience at a previous employer had been that additional pay was not provided to interim employees unless they were hired permanently to fill the position. Ms. Serrato explained that those positions may have been salaried, however, the O&M Supervisor position is an hourly position. Mr. Graveley questioned why this matter was being discussed and why there was a desire to take this authority from the Executive Director. Mr. Galvan explained that the conversation came up during a conference call between Ms. Serrato and the executive officers and it was decided to place the item on the agenda. Ms. Lowman made a motion to not modify Chapter V. Ms. Perez seconded. The motion failed on a vote of 2 to 4 with Mr. Galvan, Mr. Barrera, Mr. Treviño and Mr. Graveley voting against. Mr. Barrera made a motion to amend the policy for interim employees being set by the executive officers but not to exceed what the previous employee's salary. Mr. Graveley stated that he felt the salary should remain the same and if the employee is selected, then back pay should be provided. Mr. Barrera responded that doing so would imply that the interim employee should have been receiving the pay. Mr. Barrera suggested amending the policy for setting of salaries of interim employees by the Executive Committee and keeping the salary the same but if selected for the position, then the employee should be provided back pay. Ms. Serrato stated that Mr. Barrera's suggestion should be streamlined further by adding that only interim manager's policies should be set in this manner and she agreed to prepare an amendment for the next meeting. Mr. Galvan requested that the Management Hiring Committee meet a week before the regular Board Meeting.

13. Salary of Interim O&M Supervisor.

Mr. Graveley made a motion to table this item until the next meeting. Ms. Lowman seconded. All voted in favor.

14. <u>FY 2021 Staffing</u>.

- Executive Director anticipated retirement in August 2021 and Replacement Procedures: Selection Committee, Advertisement, Qualifications, Use of Consultant
- Office Personnel Additional Full-time Office Clerk

Ms. Serrato stated that due to her anticipated retirement, she would like to begin preparing for her departure by planning the procedures for hiring her replacement, a selection committee, advertisement preference, candidate qualifications, and use of a consultant. Mr. Galvan stated that he would prefer that the entire Board be involved rather than a committee. Ms. Serrato said she would place items on the next agenda such as qualifications. She added that staff would like to begin finding a replacement for the part-time office assistant but wanted to speak with the Board before doing so. The Board consensus was to move forward with filling the part-time position.

15. <u>Texas Municipal League Intergovernmental Risk Pool Board of Trustees Election.</u>

The Board reviewed the candidate information on the Official Ballot for the Texas Municipal League Intergovernmental Risk Pool Board of Trustees Election. Ms. Serrato stated that she is not familiar with any of the candidates. Mr. Treviño made a motion not to cast a ballot. Mr. Barrera seconded. All voted in favor.

16. <u>Discussion with possible action on camera and/or security system.</u>

Ms. Serrato said she contacted Mr. Matt Cazalas, Alarm Security and Contracting, Inc, who stated that because of lighting and distance factors, most likely it would not be possible to capture identifying features from the cameras specified in the quotes provided. Instead, he recommended purchasing the less expensive system based on the camera resolution and possible use of the system. The systems quoted are stand alone systems. Ms. Serrato also contacted Protection One – ADT but this company provides systems that require a monthly service. She added that further research is needed on the systems to determine if any cameras are able to detect license plates. The Board decided to postpone action until more information becomes available.

17. Adjournment.

With no further business to discuss, Ms. Lowman made a motion to adjourn the meeting at 7:51 p.m. Mr. Treviño seconded. The motion passed by unanimous vote.

Respectfully submitted,

Frances De Leon, Assistant Secretary

ATTACHMENT 2

Treasurer's Report/Payment of Bills

Treasurer's Report For Period Ending August 31, 2020

STWA '	W	ater	Sales:

		Cost of Water			Out of			
		from City of			District			
Wy .	Water	Corpus Christi	Handling	Incremental	Surcharge			
	Usage	\$2.510710	Charge @	Increase @	and Pass-			
<u>Entity</u>	(1,000 g)	<u>per 1000 g</u>	\$0.426386/1000g	\$0.426386/1000g	Thru Credit	Total Due		
Kingsville	13,388	\$33,613.39	\$5,708.46	\$0.00	\$0.00	\$39,321.84		
Bishop	6,064	\$15,224.95	\$2,585.60	\$0.00	\$0.00	\$17,810.55		
Agua Dulce	2,485	\$6,239.97	\$1,059.71	\$0.00	\$0.00	\$7,299.68		
RWSC	10,799	\$27,113.16	\$4,604.54	\$0.00	\$0.00	\$31,717.70		
Driscoll	4,064	\$10,203.53	\$1,732.83	\$0.00	\$0.00	\$11,936.36		
NCWCID #5	1,711	\$4,296.65	\$729.69	\$729.69	\$805.00	\$6,561.03		
NWSC	18,451	\$46,326.34	\$7,867.46	\$0.00	\$0.00	\$54,193.80		
TOTAL	56,963	\$143,017.98	\$24,288.29	\$729.69	\$805.00	\$168,840.96		
Water Cost and Usage for Period of: City of Corpus Christi Invoice for Cost of Water Purchased: 07/31/20 to 08/31 \$131,								

Water Cost and Usage for Period of:	07/31/20	to	08/31/20
City of Corpus Christi Invoice for Cost of Water Purchased:			\$131,812.27
Gallons of Water Recorded by City of Corpus Christi:			52,500,000
Gallons of Water Recorded by STWA from Customer's Master Meters:			56,963,160
Water Loss Percentage:	••		-8.50%

Annual Usage for FY 2020	Annual
Gallons of Water Recorded by City of Corpus Christi:	483,150,000
Gallons of Water Recorded by STWA from Customer's Master Meters:	501,756,030
Water Loss Percentage: (year to date)	-3.85%

REVENUE FUND INCOME STATEMENT FOR PERIOD ENDING AUGUST 31, 2020

91.67%

					L	91.67%
REVENUES	MONTHLY	YEAR TO DATE	2020 AMENDED BUDGET	% OF 2020 AMENDED BUDGET	2019 YEAR TO DATE	2019 FINAL BUDGET
Water Service Revenue	142 040	1 060 714	1 226 041	050/	1 254 267	1 266 000
	143,018	1,268,714	1,336,941	95%	1,254,267	1,366,000
Handling Charge Revenue Premium Incremental Increase	24,288	214,176	226,930	94%	212,572	231,255
Surcharge - Out of District	730 649	22,580	20,000 7,787	113% 92%	36,194	38,600
Interest Income	603	7,138 25,957	34,800	92% 75%	6,691 56,041	7,299 59,750
Other Revenue	003	25,957	34,000	1576	30,041	59,750
Operating & Maintenance Fees	1,139	3,232	0	0%	0	0
Miscellaneous Revenues	11,230	35,818	20,000	179%	19,872	21,000
TOTAL REVENUES	181,656	1,577,614	1,646,458	96%	1,585,637	1,723,904
TOTAL NEVENOLO	101,000	1,077,014	1,040,430	3070	1,000,007	1,720,804
EXPENDITURES						
Water Service Expenditures:						
Bulk Water Purchases	131,812	1,220,385	1,336,941	91%	1,183,558	1,366,000
Payroll:Gosts:	,	.,,	.,,.	• • • • • • • • • • • • • • • • • • • •	.,,	.,,
Salaries & Wages - Perm. Employees	27,528	324,486	338,850	96%	280,362	328,813
Salaries & Wages - Part-Time	0	831	1,429	58%	1,270	1,607
Overtime - NWSC	0	0	0	0%	0	0
Stand-by Pay - NWSC	0	0	0	0%	0	0
Overtime - RWSC	0	0	0	0%	0	0
Stand-by Pay - RWSC	0	0	0	0%	0	0
Overtime - STWA	1,095	20,330	24,000	85%	19,064	23,000
Stand-by Pay - STWA	100	1,200	1,300	92%	1,204	1,354
Employee Retirement Premiums	3,768	53,059	51,677	103%	49,266	60,249
Group Insurance Premium	12,079	140,809	184,666	76%	148,747	159,188
Unemployment Compensation	(41)	•	1,176	106%	25	105
Workers' Compensation	(581)	7,700	6,250	123%	2,499	2,840
⊱:Çar⊧Allowance	500	5,500	6,000	92%	5,500	6,000
Hospital Insurance Tax	370	4,008	3,962	101%	3,313	4,533
Supplies & Materials						
Repairs & Maintenance	5,588	104,794	100,000	105%	71,969	90,000
Meter Expense	0	7,255	7,350	99%	2,350	2,350
Tank Repairs	0	45,000	45,000	0%	0	0
Major Repairs	0	0	25,000	0%	0	25,000
Other Operating Expenditures:						
Professional Fees						
Legal	1,724	35,100	45,000	78%	14,336	20,000
Auditing	0	9,454	9,750	97%	9,503	9,750
Engineering	0	22,531	15,175	148%	2,368	2,500
Management & Consulting	0	2,500	7,500	33%	3,585	7,500
rylnspectioning	0	1,900	3,000	63%	1,900	2,500
Leak Detection	0	0	0	0%	0	0
Banquete Overhead Tank Demolition	0	0	35,000	0%	0	0
Consum Supplies/Materials						
Postage	(49)		7,500	32%	5,838	6,000
Printing/Office Supplies	(1,234)		30,000	44%	16,868	22,000
Janitorial/Site Maintenance	722	4,952	6,000	83%	4,587	6,000
Fuel/Lubricants/Repairs	2,905	33,886	32,500	104%	38,821	46,000
Chemicals/Water Samples	2,542	35,023	52,500	67%	36,395	48,500
Safety Equipment	910	910	1,500	61%	1,717	2,500
Small Tools	0	933	2,000	47%	1,543	2,500

91	۱.6	7%
----	-----	----

्मक्रिक्काक्रिकेट	MONTHLY	YEAR TO	2020 AMENDED	% OF 2020 AMENDED	2019 YEAR TO	2019 FINAL
The state of the s		DATE	BUDGET	BUDGET	DATE	BUDGET
Recurring Operating Costs	4.044	44.404	44.000	4000/	00.400	04.000
Telephone/Communications	1,044	14,484	14,000	103%	20,463	24,000
Utilities	7,064	80,115	110,000	73%	77,103	94,000
D & O Liability Insurance	0	2,802	3,500	80%	1,373	3,500
Property Insurance	0	43,973	47,300	93%	47,292	47,292
General Liability	0	1,830	3,200	57%	3,196	3,200
Auto Insurance	0	2,443	2,450	100%	2,219	2,225
Travel/Training/Meetings	151	3,924	10,000	39%	4,938	7,000
Rental-Equipment/Uniforms	150	3,007	5,000	60%	2,845	5,000
Dues/Subscriptions/Publication	3,365	9,726	15,000	65%	14,661	20,000
Pass Through Cost	0	27	400	7%	1	50
Educational Materials எஞ்றவில்கள்	0	0	0	0%	0	0
Miscellaneous						
Miscellaneous Expenditures	320	6,272	7,500	84%	5,355	8,500
Total Administrative & Operations Exp.	201,831	2,267,985	2,599,376	87%	2,086,034	2,461,556
Capital Outlay						
Capital Acquisition	0	102,340	254,340	40%	256,481	278,444
Engineering	0	7,750	8,610	0%	7,500	17,200
TOTAL EXPENDITURES (w/o D.S. exp.)	201,831	2,378,075	2,862,326	83%	2,350,015	2,757,200
Excess (Deficiencies) of						
Revenue Over Expenditures	(20,174)	(800,460)	(1,215,868)	66%	(764,378)	(1,033,296)
OTHER FINANCE SOURCE (USES) Transfer to Other Funds						
Transfer from Tax Account	0	(1,440,367)	(1,427,329)	101%	(1,281,817)	(1,297,000)
Extra Ordinary Income		_		-0.4		(4 = 000)
Disposition of Assets (Surplus Sale)	0	0	(1,500)	0%	(15,238)	(15,238)
TOTAL OTHER FINANCING SOURCES (USES)	0	(1,440,367)	(1,428,829)	101%	(1,297,055)	(1,312,238)
EXCESS (DEFICIENCES) OF REVENUES OVER OTHER SOURCES (USES)	(20,174)	639,907	212,961		532,677	278,942
00011020 (0020)	(20,114)	000,001	£ 12,00 T		002,017	210,0-12
NET INCOME	(20,174)	639,907	212,961		532,677	278,942

TAX FUND INCOME STATEMENT FOR PERIOD ENDING AUGUST 31, 2020

91.67%

	MONTHLY	YEAR TO DATE	2020 AMENDED BUDGET	% OF 2020 AMENDED BUDGET	2019 YEAR TO DATE	2019 FINAL BUDGET
REVENUES						
Ad-Valorem - Current	4,297	1,489,300	1,465,721	102%	1,295,805	1,297,100
Delinquent Tax Revenue	2,651	30,173	30,000	101%	43,816	44,000
Penalty & Interest - Tax Accounts	2,948	22,516	19,000	119%	21,581	21,850
Miscellaneous	0	8	8	100%	94	94
TOTAL TAXES & INTEREST	9,896	1,541,997	1,514,729	102%	1,361,296	1,363,044
EXPENDITURES						
Tax Collector Fees	0	60,861	62,200	98%	42,430	42,431
Appraisal Districts	6,291	25,167	25,200	100%	22,866	22,867
TOTAMEXPENDITURES	6,291	86,028	87,400	98%	65,296	65,298
Transfer to General Fund	0	1,440,367	1,427,329	101%	1,281,817	1,297,746
		•	• •		•	
EXCESS REVENUES & OTHER FINANCING SOURCES OVER(UNDER)						
EXPENDITURES AND OTHER USES	3,604	15,602	0		14,183	0
	- •				•	

正向九星府自名6、

ACAMERITANC.

SPECIAL SERVICES INCOME STATEMENT FOR PERIOD ENDING AUGUST 31, 2020

						91.67%
TO CONTRACT OF THE PROPERTY OF	MONTHLY	YEAR TO DATE	2020 AMENDED BUDGET	% OF 2020 AMENDED BUDGET	2019 YEAR TO DATE	2019 FINAL BUDGET
REVENUES		57112	50501.	20202.		
Ricardo Water Supply Corporation	25,396	270,584	308,794	88%	238,701	275,384
Nueces Water Supply Corporation	23,890	324,045	334,531	97%	250,315	258,616
TOTAL REVENUES	49,286	594,628	643,325	92%	489,016	534,000
EXPENDITURES						
Personnel	24,079	299,351	334,754	89%	284,149	312,132
Overhead	25,437	249,224	294,580	85%	259,444	282,172
· "特别的人,我们就是一个						
TOTAL EXPENDITURES	49,516	548,575	629,334	87%	543,593	594,304
EXCESS REVENUES & OTHER FINANCING SOURCES OVER(UNDER)						
EXPENDITURES AND OTHER USES	(230)	46,053	13,991		(54,577)	(60,304)

South Texas Water Authority Balance Sheet August 31, 2020

P. D. C. H.

Total Liabilities & Fund Equity

	ASSETS	
Current Assets		
STWA - General	\$ 275,043.05	
STWA - Payroll	42,502.85	
STWA - Operations	50,122.66	
Petty Cash	150.00	
TexPool - STWA General	2,872,900.10	
Due From Capital Projects Fund	93,069.13	
Due from Debt Service Fund	3,459.81	
Due from D.SCollect Service	8,392.04	
Tax Accounts Receivable	171,762.90	
Allowance for Uncollect Taxes	(76,736.35)	
Service accts receivable	356,028.92	
Interlocal Rec-Bishop	2,046.52	
Interlocal Rec-Driscoll	2,346.67	
Interlocal Rec-Ricardo	8,089.43	
Interlocal Rec-Nueces	5,434.75	
Interlocal Rec Tax Assessor	1,405.46	
Inventory	19,660.50	
Prepaid Expenses	32,987.63	
Trepald Expenses	32,767.03	
Total Assets		\$ 3,868,666.07
Tax Aecon		
	LIABILITIES AND FUNDS EQU	JITY
Current Liabilities		
Trade Accounts Payable	\$ 156,999.69	
Salaries & Wages Payable	2,470.40	
Hospital Ins Tax Payable	1,486.08	
Withholding Taxes Payable	4,629.94	
Unemployment Comp. Pbl.	425,92	
Miscellaneous Payables	1,873.14	
Compensated Absences	17,508.91	
Deferred tax revenue	95,026.55	
Due to Debt Service Fund	1,117.09	
Total Liabilities		281,537.72
Fund Equity		
Unassigned Fund Balance	2,865,906.34	
Assigned Fund Ball Inventory	19,660.50	
Current Earning	701,561.51	
Carront Darming		
Total Fund Equity		3,587,128.35

3,868,666.07

The second secon

South Texas Water Authority Gl Account Summary Report As of: August 31, 2020

Account Description	Beginning Balance	Debit Change		Credit Change		Net Change	Ending Balance
Current Assets							
STWA - General	180,745.71 \$	405,836.88	\$	(311,539.54)	\$	94,297.34 \$	275,043.05
STWA - Payroll	30,078.18	50,019.53	•	(37,594.86)		12,424.67	42,502.85
STWA - Operations	41,016.38	50,482.28		(41,376.00)		9,106.28	50,122.66
Petty Cash	150.00	0.00		0.00		0.00	150.00
Transfers	0.00	300,000.00		(300,000.00)		0.00	0.00
TexPool - STWA General	3,064,728.38	8,171.72		(200,000.00)		(191,828.28)	2,872,900.10
Due From Capital Projects Fund	88,474.26	4,594.87		0.00		4,594.87	93,069.13
Due from Debt Service Fund	1,953.73	1,506.08		0.00		1,506.08	3,459.81
Due from D.SCollect Service	6,878.73	1,513.31		0.00		1,513.31	8,392.04
Tax Accounts Receivable	171,762.90	0.00		0.00		0.00	171,762.90
Allowance for Uncollect Taxes	(76,736.35)	0.00		0.00		0.00	(76,736.35)
Service acets receivable	333,430.23	219,035.90		(196,437.21)		22,598.69	356,028.92
Interlocal Rec-Bishop	387.63	1,658.89		0.00		1,658.89	2,046.52
Interlocal Rec-Driscoll	2,092.72	1,139.14		(885.19)		253.95	2,346.67
Interlocal Rec-Ricardo	5,993.14	6,888.16		(4,791.87)		2,096.29	8,089.43
Interlocal Rec-Nueces	6,870.87	5,323.74		(6,759.86)		(1,436.12)	5,434.75
Interlocal Rec Tax Assessor	738.89	1,405.28		(738.71)		666.57	1,405.46
Prepaid Expenses	27,332.61	32,987.63		(27,332.61)		5,655.02	32,987.63
Inventory	19,660.50	0.00		0.00		0.00	19,660.50
Total Assets	3,905,558.51	1,090,563.41		(1,127,455.85)		(36,892.44)	3,868,666.07
Current Liabilities							
Trade Accounts Payable	(171,410.08)	188,751.07		(174,340.68)		14,410.39	(156,999.69)
Salaries & Wages Payable	(5,373.12)	5,373.12		(2,470.40)		2,902.72	(2,470.40)
Hospital Ins Tax Payable	(2,049.48)	2,049,68		(1,486.28)		563.40	(1,486.08)
Withholding Taxes Payable	(6,925.95)	6,683.04		(4,387.03)		2,296.01	(4,629.94)
Emply Retire Prem Payable	0.00	13,659.08		(13,659.08)		0.00	0.00
Unemployment Comp. Pbl.	(422.99)	0.00		(2.93)		(2.93)	(425.92)
Miscellaneous Payables	(1,952.30)	9,477.19		(9,398.03)		79.16	(1,873.14)
Compensated Absences	(17,508.91)	0.00		0.00		0.00	(17,508.91)
Deferred tax revenue	(95,026.55)	0.00		0.00		0.00	(95,026.55)
Due to Debt Service Fund	(961.00)	0.00		(156.09)		(156.09)	(1,117.09)
Total Liabilities	(301,630.38)	225,993.18		(205,900.52)		20,092.66	(281,537.72)
Fund Equity							
Unassigned Fund Balance	(2,865,906.34)	0.00		0.00		0.00	(2,865,906.34)
Assigned Fund Bal Inventory	(19,660.50)	0.00		0.00		0.00	(19,660.50)
Total Fund Equity	(2,885,566.84)	0.00		0.00		0.00	(2,885,566.84)
Charles & War Colories & War Totals	<u>-</u>	1,316,556.59	\$	(1,333,356.37)	s	(16,799.78) \$	
			Τ.	(-,,,,	-		



DEBT SERVICE FUND INCOME STATEMENT FOR PERIOD ENDING AUGUST 31, 2020

91.67% 2020 % OF 2020 2019 2019 YEAR TO FINAL YEAR TO ADOPTED **ADOPTED** MONTHLY BUDGET DATE **BUDGET** BUDGET DATE **REVENUES** 97% 1.036 358,235 369,962 358,434 359,300 Ad-Valorem - Current 14,450 627 8,252 9,500 87% 13,915 Delinquent Tax Revenue Penalty & Interest - Tax Accounts 387 4,771 5.500 87% 5,543 5,950 2.020 92% 1,851 1,717 1,873 Out-of-District Surcharge 156 4,930 5,000 Intererest on Temporary Investments 19 1,817 4,250 43% Miscellaneous 0 0% 2,225 391,085 96% 384,672 386,720 **TOTAL TAXES & INTEREST** 374,792 OTHER FINANCING SOURCES 0% 0 Excess Bond Proceeds 0 0 0 0 0 0 0 386,720 TOTAL OTHER FINANCE SOURCES TOTAL REVENUE AND OTHER FINANCE SOURCES 2,225 374,792 391,085 96% 384,672 386,720 **EXPENDITURES** 200 **Fiscal Agent Fees** 100 200 200 100% 200 117,850 117,850 100% 122,350 122,350 **Bond Interest Expense** 58,925 **Bond Principal Payments** 230,000 230,000 230,000 100% 225.000 225,000 12,070 121% 11,737 11,737 Tax Collector Fees 14.640 0 6,325 Appraisal District Fees 1,513 6,054 6,308 96% 6,325 Miscellaneous 0% 0 0 0 0 368,743 366,428 365,612 365,612 **TOTAL EXPENDITURES** 290,538 101% **EXCESS REVENUES OVER(UNDER)** 24,657 19,061 21,108 **EXPENDITURES AND OTHER USES** 6.049 (288,313)

Dacal Ar

STWA Debt Service Fund Balance Sheet August 31, 2020

ASSETS

Current Assets Debt Service Acct TexPool \$ 71,962.08 Due from General \$ 1,117.08	
- 1200 (1911) XIGIGIAI	
Interlocal RecTax Assessors 394.48	
Taxes Receivable 52,543.25	
Allowance for Uncollectibles (11,370.61)	
	1,646.28
Other Assets	
Total Other Assets	0.00
Total Assets \$ 114	1,646.28
LIABILITIES AND FUNDS EQUITY	
Current Liabilities	
Deferred Tax Revenue \$ 41,172.64	
Due to General Fund 11,851.85	
Total Current Liabilities 53	3,024.49
	7,02 TITS
Long-Term Liabilities	
Total Long-Term Liabilities	0.00
Total Liabilities 53	3,024.49
Funds Equity	
Fund Balance 55,572.56	
Net Income 6,049.23	
1,049.23	
	1,621.79

STWA Debt Service Fund Gl Account Summary Report As of: August 31, 2020

Shart Ass

 $\mathcal{F}(q), \quad \mathcal{F}_{q}$

Account Number	Account Description	Beginning Balance	<u>D</u>	ebit Change	<u>C</u>	redit Change		Net Change	ļ	Ending Balance
10400	Debt Service Acct TexPool	357,627.18	\$	3,359.90	\$		S	(285,665.10)	\$	71,962.08
12200	Due from General	960.99		156.09		0.00		156.09		1,117.08
13001	Interlocal RecTax Assessor	179.29		394.48		(179.29)		215.19		394.48
13300	Taxes Receivable	52,543.25		0.00		0.00		0.00		52,543.25
13301	Allowance for Uncollectibles	(11,370.61)		0.00		0.00		0.00		(11,370.61)
21700	Deferred Tax Revenue	(41,172.64)		0.00		0.00		0.00		(41,172.64)
24000	Due to General Fund	(8,832.46)		0.00		(3,019.39)		(3,019.39)		(11,851.85)
39100	Fund Balance	(55,572.56)		0.00		0.00		0.00		(55,572.56)
1.55	5 J 1		-							
	Totals	294,362.44	\$ =	3,910.47	\$	(292,223.68)	\$	(288,313.21)	\$	6,049.23

CAPITAL PROJECTS FUND INCOME STATEMENT FOR PERIOD ENDING AUGUST 31, 2020

					L	91.67%
	MONTHLY	YEAR TO DATE	2020 ADOPTED BUDGET	% OF 2020 ADOPTED BUDGET	2019 YEAR TO DATE	2019 FINAL BUDGET
REVENUES						
Bond Proceeds	0	0	0	0%	0	0
Interest Income	114	7,679	17,000	45%	20,867	17,500
TOTAL REVENUE AND OTHER						
FINANCE SOURCES	114	7,679	17,000	45%	20,867	17,500
EXPENDITURES						
Right of Way Acquisition	0	0	0	0%	0	7,264
Engineering Fees	0	0	20,000	0%	0	245,594
Construction Costs	0	0	200,000	0%	6,441	305,977
42" Line-Cathodic Protection	4,595	134,109	516,809	26%	92,318	199,395
Pipeline Condition Assessment	0	0	0	0%	53,183	0
Legal & Administrative Fees	0	0	0	0%	0	181,712
Cost of Bond Issuance	0	0	0	0%	0	0
Miscellaneous Fees	<u>0</u>	<u>4,369</u>	<u>0</u>	0%	<u>0</u>	<u>0</u>
TOTAL EXPENDITURES	4,595	138,479	736,809	19%	151,942	939,942
EXCESS REVENUES OVER(UNDER) EXPENDITURES AND OTHER USES	(4,481)	(130,800)	(719,809)		(131,076)	(922,442)

عددود بدر ها ۱۹۶۶ من احدوده ارتاق

And States

 $\frac{S_{i}(S_{i,n}, \mathcal{S}) - S_{i}^{2}(S_{i}, S_{i}^{2})}{S_{i}^{2}(S_{i}^{2}, S_{i}^{2})} \leq \frac{S_{i}^{2}(S_{i}, S_{i}^{2}, S_{i}^{2})}{S_{i}^{2}(S_{i}^{2}, S_{i}^{2}, S_{i}^{2})}$

STWA Capital Projects Fund Balance Sheet August 31, 2020

ASSETS

Current Assets TexSTAR - Construction Fund	\$_	818,821.98		
Total Current Assets				818,821.98
Property and Equipment	_			
Total Property and Equipment				0.00
Other Assets	_			
Total Other Assets			_	0.00
Total Assets			\$_	818,821.98
Y YA DYY Y	TIES AND FU	INDS FOLL	TV	
LIADILI	TIES AND FU	JNDS EQUI	LLI	
Current Liabilities Due to General Fund	\$	93,069.12		
Total Current Liabilities				93,069.12
Long-Term Liabilities	-			
Total Long-Term Liabilities				0.00
Total Liabilities				93,069.12
Fund Balance Fund Balance Net Income	_	856,552.85 (130,799.99)		
Total Fund Balance			_	725,752.86
Total Liabilities & Fund Balance			\$	818,821.98

STWA Capital Projects Fund Gl Account Summary Report As of: August 31, 2020

Account Number	Account Description	Beginning Balance	Ξ	Debit Change	<u>Cr</u>	edit Change	Net Change	E	Ending Balance
11300 2400 39100	TexSTAR - Construction Due to General Fund Fund Balance	818,707.62 (88,474.25) (856,552.85)	\$	114.36 0.00 0.00	\$	0.00 (4,594.87) 0.00	\$ 114.36 (4,594.87) 0.00	\$	818,821.98 (93,069.12) (856,552.85)
	Totals	(126,319.48)	\$	114.36	\$	(4,594.87)	\$ (4,480.51)	\$	(130,799.99)

1400 - 15

Martin Company

CATHODIC PROTECTION FY2020

	Payroll	Materials	Total
October 2019	\$5,959.01	\$790.25	\$6,749.26 Due from Capital Projects Fund
November 2019	\$9,935.44	\$118.30	\$10,053.74 Due from Capital Projects Fund
December 2019	\$9,657.00	\$103.20	\$9,760.20 Due from Capital Projects Fund
January 2020	\$13,424.99	\$1,052.02	\$14,477.01 Due from Capital Projects Fund
February 2020	\$9,981.41	\$492.70	\$10,474.11 Due from Capital Projects Fund
March 2020	\$10,006.21	\$960.03	\$10,966.24 Due from Capital Projects Fund
April 2020	\$10,068.94	\$35,218.75	\$45,287.69 Due from Capital Projects Fund
May 2020	\$8,077.75	\$124.65	\$8,202.40 Due from Capital Projects Fund
June 2020	\$4,561.10	\$1,175.66	\$5,736.76 Due from Capital Projects Fund
July 2020	\$6,933.76	\$873.30	\$7,807.06 Due from Capital Projects Fund
August 2020	\$4,594.88	\$0.00	\$4,594.88 Due from Capital Projects Fund
September 2020	\$0.00	\$0.00	\$0.00 Due from Capital Projects Fund
Totals	\$93,200.48	\$40,908.86	\$134,109.34

MAIN LUC

enger in einer

Payroll Costs - CP Tech #1										100 May 100 Ma			- 12 - 12 - 12 - 12 - 12 - 12 - 12 - 12
ingle-	October	November	December	January	February	March	April	May	June	duly	August	September	Year to
হৈ	2019	2019	2019	2020	2020	2020 0	2020	2020	2020	2020	2020	2020	Date: Total
Payroll	\$1,216,00	\$3,040.00	\$2,802.50	\$4,560.00	\$3,068.50	\$3,040.00	\$3,068.00	\$2,485.08	\$1,452.75	\$2,383.99	\$1,564.99	\$0.00	\$28,681.81
Medicare	\$17.63			\$66.12	\$44.49	\$44.08		\$36.03	\$21.06	\$34.57	\$22.69	\$0.00	\$415.89
Retirement	\$145.92			\$547.20	\$368.22	\$364.80	\$368.16	\$298.21	\$174.33	\$286.08	\$187.80	\$0.00	\$3,441.82
Worker's Comp	\$44.84		\$103.33	\$168.13	\$101.81	\$100.86	\$101.79	\$82.45	\$48.20	\$79.10	\$51.92	\$0.00	\$994.51
Texas Workforce	\$1.22	\$3.04	\$2.80	\$4.56	\$3.07	\$48.64	\$49.09	\$0.00	\$0.00	\$0.00	\$0.00	\$0.00	\$112.42
Health	\$1,178.06	\$1,921.75	\$1,921.75	\$1,921.75	\$1,921.75	\$1,921.75	\$1,921.75	\$1,556.62	\$897.66	\$978.94	\$967.01	\$0.00	\$17,108.79
LTD/ADD/Life	\$0.00	\$42.84	\$42.84	\$42.84	\$42.84	\$42.84	\$42.84	\$34.70	\$17.11	\$21.82	\$18.43	\$0.00	\$349.10
Total	\$2,603.66	\$5,528.60	\$5,250.16	\$7,310.60	\$5,550.68	\$5,562.97	\$5,596.11	\$4,493.09	\$2,611.11	\$3,784.50	\$2,812.84	\$0.00	\$51,104.33

Payroll Costs - CP Tec	ch #2							2) v				yr. - ,		
•	a,ta,	October	November	December	ApJanuary	February	March	April	May	June	July	a August	September	Year to
	95	2019	2019	2019	92 2020	2020	2020	2020	2020	2020	2020	3 2020	2020	Date
														Total
Payroll		\$2,546.64	\$2,958.40	\$2,958.40	\$4,437.60	\$2,986.14	\$2,958.40	\$2,958.40	\$2,396.30	\$1,303.55	\$2,260.51	\$1,183.36	\$0.00	\$28,947.70
Medicare		\$36.93	\$42.90	\$42.90	\$64.35	\$43.30	\$42.90	\$42.90	\$34.75	\$18.90	\$32.78	\$17.16	\$0.00	\$419.74
Retirement		\$254.66	\$295.84	\$295.84	\$443.76	\$298.61	\$295.84	\$325.42	\$263.59	\$143.39	\$271.26	\$142.00	\$0.00	\$3,030.23
Worker's Comp		\$93.90	\$109.08	\$109.08	\$163.62	\$99.07	\$98.15	\$98.15	\$79.50	\$43.25	\$75.00	\$39.26	\$0.00	\$1,008.07
Texas Workforce		\$0.00	\$0.00	\$0.00	\$4.44	\$2.99	\$47.33	\$47.33	\$0.00	\$0.00	\$0.00	\$0.00	\$0.00	\$102.09
Health		\$410.55	\$959.15	\$959.15	\$959.15	\$959.15	\$959.15	\$959.15	\$776.92	\$433.56	\$488.59	\$393.59	\$0.00	\$8,258.11
LTD/ADD/Life		\$12.67	\$41.47	\$41.47	\$41.47	\$41.47	\$41.47	\$41.47	\$33.59	\$7.34	\$21.13	\$6.66	\$0.00	\$330.21
Total		\$3,355.35	\$4,406.84	\$4,406.84	\$6,114.38	\$4,430.73	\$4,443.24	\$4,472.83	\$3,584.65	\$1,949.99	\$3,149.27	\$1,782.03	\$0.00	\$42,096.15

CATHODIC PROTECTION . MATERIALS

			MATERIALS			
Account ID	Account Description	Date	Trans Description (A	Debit Amt	Credit Amt	Balance
52101	Repairs & Maint-42" line	10/1/18	Beginning Balance			
52101	Repairs & Maint-42" line	10/15/18	FERGUSON ENTERPRISES, INC #61 - MASTIC	277.50		
52101	Repairs & Maint-42" line	10/19/18	W. W. Grainger, Inc AIR CHISEL SCALER, MULTIMETER	730.26		
52101	Repairs & Maint-42" line	10/23/18	CITIBANK CORPORATE CARD - Wire dispenser, wiere, electrode, Cu-Sulfate	441.35		
52101	Repairs & Maint-42" line	10/23/18	W. W. Grainger, Inc chisel	11.07		
52101	Repairs & Maint-42" line	10/26/18	CITIBANK CORPORATE CARD - Harbor Freight Tools CP	46.38		
52101	Repairs & Maint-42" line	10/26/18	CORPUS CHRISTI ELECT. CO - Splice kit, wire, tape etc.	407.55		
52101	Repairs & Maint-42" line		Current Period Change	1,914.11		1,914.11
	-	10/31/18	Ending Balance			1,914.11
Account ID	Account Description	Date	Trans Description	Debit Amt	Credit Amt	Balance
52101	Repairs & Maint-42" line	11/1/18	Beginning Balance			
52101	Repairs & Maint-42" line	11/5/18	CORPUS CHRISTI ELECT. CO - Fuse- CP Rectifiers	152.20		
52101	Repairs & Maint-42" line	11/6/18	CITIBANK CORPORATE CARD - CP Supplies- Tools and Accessories	370,02		
52101	Repairs & Maint-42" line	11/7/18	W. W. Grainger, Inc Canvas Cover	164.69		
52101	Repairs & Maint-42" line	11/8/18	McCOY'S BUILDING SUPPLY CENTER - CP Supplies	15.48		
52101	Repairs & Maint-42" line	11/9/18	LOWE'S BUSINESS ACCOUNT - shoval, tarp straps, ratchet bag, ladder	272.54		
52101	Repairs & Maint-42" line	11/16/18	LOWE'S BUSINESS ACCOUNT - Test leads	15.19		
52101	Repairs & Maint-42" line	11/19/18	McCOY'S BUILDING SUPPLY CENTER - Fogger and screws-	18,32		
52101	Repairs & Maint-42" line	11/28/18	LOWE'S BUSINESS ACCOUNT - Cord Storage and Plastic Clamps CP	9.85		
	Thompson Pipe Grinders	11/16/18		1,083.60		
	Corrpro Companies	11/26/18		466.98		
	Repairs & Maint-42" line		Current Period Change	2,568.87		2,568.87
	1	11/30/18	Ending Balance			4,482.98
Account ID	Account Description	Date	Trans Description	Debit Amt	Credit Amt	Balance
52101	Repairs & Maint-42" line	12/1/18	Beginning Balance			
52101	Repairs & Maint-42" line	12/6/18	LOWE'S BUSINESS ACCOUNT - CP - Tools	50.27		
52101	Repairs & Maint-42" line	12/10/18	O'REILLY AUTO SUPPLY - Filter Wrench -CP use	11.99		
52101	Repairs & Maint-42" line	12/21/18	O'REILLY AUTO SUPPLY - track hoe items	47.99		
52101	Repairs & Maint-42" line	12/27/18	LOWE'S BUSINESS ACCOUNT - CP TOOLS	20.87		
52101	Repairs & Maint-42" line		Current Period Change	131.12		131.12
	-	12/31/18	Ending Balance			4,614.10
Account ID	Account Description	Date	Trans Description	Debit Amt	Credit Amt	Balance
52101	Repairs & Maint-42" line	1/1/19	Beginning Balance			
52101	Repairs & Maint-42" line	1/2/19	CITIBANK CORPORATE CARD - Kubota L3901 Tractor with loader Rental	525.00		
52101	Repairs & Maint-42" line	1/11/19	Petty Cash - CP - CC Electronics - clips	31.00		
52101	Repairs & Maint-42" line	1/15/19	LOWE'S BUSINESS ACCOUNT - CP washer bolts Nuts, and tool box	74.97		
52101	Repairs & Maint-42" line	1/21/19	O'REILLY AUTO SUPPLY - Adapter- CP	14.99		
52101	Repairs & Maint-42" line	1/21/19	LOWE'S BUSINESS ACCOUNT - TOOL BAGS MATERIALS	95.03		
52101	Repairs & Maint-42" line	1/23/19	PRAXAIR DISTRIBUTION INC - Welder's helmet	239.95		
52101	Repairs & Maint-42" line	1/24/19	CITIBANK CORPORATE CARD - tools- bolts, gang blank cover	62.55		
52101	Repairs & Maint-42" line	1/28/19	O'REILLY AUTO SUPPLY - Battery charger	35.98		
52101	Repairs & Maint-42" line		Current Period Change	1,079.47		1,079.47
		1/31/19	Ending Balance			5,693.57

	6. 4 A ₂					<u>ue</u>
Account ID	Account Description	Date	Trans Description	Debit Amt	Credit Amt	Balance
****	· · · · · · · · · · · · · · · · · · ·	2/1/19	Beginning Balance			
52101	Repairs & Maint-42" line	2/1/19	CORPUS CHRISTI ELECT, CO - cathodic wire	351.00		
52101	Repairs & Maint-42" line	2/11/19	McCOY'S BUILDING SUPPLY CENTER - Masonry cement type S, marking spray	20.03		
52101	Repairs & Maint-42" line	2/26/19	McCOY'S BUILDING SUPPLY CENTER - winged wire nuts	10.56		
52101	Repairs & Maint-42" line		Current Period Change	381.59		381.59
		2/28/19	Ending Balance			6.075.16
Account ID	Account Description	Date	Trans Description	Debit Amt	Credit Amt	Balance
52101	Repairs & Maint-42" line	3/1/19	Beginning Balance			
52101	Repairs & Maint-42" line	3/1/19	CORRPRO COMPANIES, INC Test Stations Actual pipe with Electrical	422.11		
52101	Repairs & Maint-42" line	3/5/19	McCOY'S BUILDING SUPPLY CENTER - CP Sand	19.65		
52101	Repairs & Maint-42" line	3/5/19	McCOY'S BUILDING SUPPLY CENTER - Cement CP	28.49		
52101	Repairs & Maint-42" line	3/8/19	CORPUS CHRISTI ELECT. CO - Splice kit	215.00		
52101	Repairs & Maint-42" line	3/12/19	TRACTOR SUPPLY CREDIT PLAN - Flux Coat Bronze-Brazing Rod not for welding but for 1	16.99		
52101	Repairs & Maint-42" line	3/18/19	McCOY'S BUILDING SUPPLY CENTER - CP Test Stations, Treated pine	54.20		
52101	Repairs & Maint-42" line	3/19/19	LOWE'S BUSINESS ACCOUNT - Wire connectors- CP Test Stations	17.82		
52101	Repairs & Maint-42" line	3/19/19	W. W. Grainger, Inc silicone sealant	4.08		
52101	Repairs & Maint-42" line	3/19/19	W. W. Grainger, Inc Color reflector 3" (50)	86.50		
52101	Repairs & Maint-42" line	3/20/19	McCOY'S BUILDING SUPPLY CENTER - screws/bolts ? CP	8.67		
52101	Repairs & Maint-42" line	3/20/19	CORPUS CHRISTI ELECT. CO - CP Test Stations- straps / bolts	124.98		
52101	Repairs & Maint-42" line	3/28/19	LOWE'S BUSINESS ACCOUNT - test stations self tap screws and lumber	91.09		
52101	Repairs & Maint-42" line	3/29/19	CORRPRO COMPANIES, INC Cott Big Fink - Test Stations Actual piping for the Test Stat	1,148.86		
52101	Repairs & Maint-42" line		Current Period Change			2,238.44
	* * * * * * * * * * * * * * * * * * *	3/31/19	Ending Balance			8,313.60
Account ID	Account Description	Date	Trans Description	Debit Amt	Credit Amt	Balance
52101	Repairs & Maint-42" line	4/1/19	Beginning Balance			
52101	Repairs & Maint-42" line	4/8/19	W. W. Grainger, Inc Color reflectors for Test Stations	69.20		
52101	Repairs & Maint-42" line	4/9/19	PRAXAIR DISTRIBUTION INC - Welding Rods CP-50 pounds	170.00		
52101	Repairs & Maint-42" line	4/9/19	CORPUS CHRISTI ELECT. CO - Test Stations materials	98.85		
52101	Repairs & Maint-42" line	4/30/19	THOMPSON PIPE GROUP-PRESSURE - Bonding clips (200)	1,023.47		
11900	Corrpro Companies	4/16/19	CORRPRO COMPANIES, INC 500 Anodes	42,625.00		
52101	Repairs & Maint-42" line		Current Period Change			43,986.52
	•	4/30/19	Ending Balance			52,300.12
52101	Repairs & Maint-42" line	5/1/19	Beginning Balance			
52101	Repairs & Maint-42" line	5/1/19	LOWE'S BUSINESS ACCOUNT - cement and hex bolts	17.75		
52101	Repairs & Maint-42" line	5/3/19	TRACTOR SUPPLY CREDIT PLAN - Brazing Rod	16.99		
52101	Repairs & Maint-42" line	5/17/19	CITIBANK CORPORATE CARD - 2 55# Rapid Set Mortar	32.80		
52101	Repairs & Maint-42" line	5/17/19	CORPUS CHRISTI ELECT. CO - #10 Stranded blue wire (500 ft)	97.50		
52101	Repairs & Maint-42" line	5/31/19	CITIBANK CORPORATE CARD - Concrete mix, electric tape	87.24		
52101	Repairs & Maint-42" line		Current Period Change	252,28		252.28
	•	5/31/19	Ending Balance			52,552.40

Account ID	Account Description	Date	Trans Description	Debit Amt	Credit Amt	Balance
52101	Repairs & Maint-42" line	6/1/19	Beginning Balance			
52101	Repairs & Maint-42" line	6/4/19	CITIBANK CORPORATE CARD - dealer electric- splice kits	38.00		
52101	Repairs & Maint-42" line	6/10/19	CORPUS CHRISTI ELECT. CO - Wire connectors	247.40		
52101	Repairs & Maint-42" line	6/12/19	W. W. Grainger, Inc Reflective strips	5.58		
52101	Repairs & Maint-42" line	6/14/19	CITIBANK CORPORATE CARD - Rapid set concrete mix	25.60		
52101	Repairs & Maint-42" line	6/18/19	McCOY'S BUILDING SUPPLY CENTER - Rustpre Spray Black	5.16		
52101	Repairs & Maint-42" line	6/25/19	LOWE'S BUSINESS ACCOUNT - Test Stations	21.21		
52101	Repairs & Maint-42" line	6/27/19	McCOY'S BUILDING SUPPLY CENTER - Screws for test stations	17.34		
52101	Repairs & Maint-42" line		Current Period Change	360.29		360.29
		6/30/19	Ending Balance			52,912.69
Account ID	Account Description	Date	Trans Description	Debit Amt	Credit Amt	Balance
52101	Repairs & Maint-42" line	7/1/19	Beginning Balance			
52101	Repairs & Maint-42" line	7/8/19	McCOY'S BUILDING SUPPLY CENTER - Black enamel paint for ARV	34.12		
52101	Repairs & Maint-42" line	7/15/19	CORPUS CHRISTI ELECT. CO - nylon wire 500 foot roll	92.50		
52101	Repairs & Maint-42" line	7/19/19	CITIBANK CORPORATE CARD - Home Depot- Wire connectors	18.84		
52101	Repairs & Maint-42" line	7/26/19	HOSE of SOUTH TEXAS - Wormgear clamps for ARV openings	86.38		
52101	Repairs & Maint-42" line	7/29/19	CITIBANK CORPORATE CARD - 3 - 60lbs bags Rapid Set Concrete Mix	38.40		
52101	Repairs & Maint-42" line		Current Period Change	270.24		270,24
	•	7/31/19	Ending Balance			53,182.93
Account ID	Account Description	Date	Trans Description	Debit Amt	Credit Amt	Balance
52101	Repairs & Maint-42" line	8/1/19	Beginning Balance			
52101	Repairs & Maint-42" line	8/13/19	McCOY'S BUILDING SUPPLY CENTER - Flat washers, hex nuts	18.31		
52101	Repairs & Maint-42" line	8/30/19	CITIBANK CORPORATE CARD - Rapid set concrete mix & screws	45.16		
52101	Repairs & Maint-42" line		Current Period Change	63.47		63.47
		8/31/19	Ending Balance			53,246.40
Account ID	Account Description	Date	Trans Description	Debit Amt	Credit Amt	Balance
52101	Repairs & Maint-42" line	9/1/19	Beginning Balance			
52101	Repairs & Maint-42" line	9/3/19	CORRPRO COMPANIES, INC Test station	710.00		
52101	Repairs & Maint-42" line	9/3/19	CORRPRO COMPANIES, INC Added 5 more	160.00		
52101	Repairs & Maint-42" line	9/5/19	CORPUS CHRISTI ELECT. CO - 100 sure splice kits	215.00		
52101	Repairs & Maint-42" line	9/6/19	CITIBANK CORPORATE CARD - water proof wire connectors	18.84		
52101	Repairs & Maint-42" line		Current Period Change	1,103.84		1,103.84
		9/30/19	Ending Balance			54,350.24
Account ID	Account Description	Date	Trans Description	Debit Amt	Credit Amt	Balance
52101	Repairs & Maint-42" line	10/1/19	Beginning Balance			
52101	Repairs & Maint-42" line	10/23/19	McCOY'S BUILDING SUPPLY CENTER - Treated Pine- CP Posts for test stations	37.31		
52101	Repairs & Maint-42" line	10/23/19	CORPUS CHRISTI ELECT. CO - Split Bolts (20) Brass Wire connector for test stations	30.16		
52101	Repairs & Maint-42" line	10/30/19	W. W. Grainger, Inc Erosion Control Blanket- 42" line	722.78		
52101	Repairs & Maint-42" line		Current Period Change	790.25		790.25
~ ~ X V X	repairs to main in mit		Ending Balance			55,140.49

Account ID	Account Description	Date	Trans Description	eggi Debit Amt	Credit Amt	Balance
52101	Repairs & Maint-42" line	11/1/19	Beginning Balance			
52101	Repairs & Maint-42" line	11/11/19	TRACTOR SUPPLY CREDIT PLAN - Brazing Rod- CP	16.99		
52101	Repairs & Maint-42" line	11/12/19	TRACTOR SUPPLY CREDIT PLAN - Brazing rods-CP	15.99		
52101	Repairs & Maint-42" line	11/15/19	McCOY'S BUILDING SUPPLY CENTER - Safety Yellow Paint	34.12		
52101	Repairs & Maint-42" line	11/25/19	CITIBANK CORPORATE CARD - Rapid set cement-CP	51.20		
52101	Repairs & Maint-42" line		Current Period Change	118.3		118.3
			Ending Balance			55258.79
Account ID	Account Description	Date	Trans Description	Debit Amt	Credit Amt	Balance
52101	Repairs & Maint-42" line	12/1/19	Beginning Balance			
52101	Repairs & Maint-42" line	12/10/19	CITIBANK CORPORATE CARD - home depot Concrete mix-	28.25		
52101	Repairs & Maint-42" line	12/18/19	W. W. Grainger, Inc Test Stations- Color reflector	42.80		
52101	Repairs & Maint-42" line	12/23/19	LOWE'S BUSINESS ACCOUNT - Treated lumberCP Stations	32.15		
52101	Repairs & Maint-42" line		Current Period Change	103.20		103,20
			Ending Balance		6 11 1	55,361.99
Account ID	Account Description	Date	Trans Description	Debit Amt	Credit Amt	Balance
52101	Repairs & Maint-42" line	1/1/20	Beginning Balance	2.93		
52101	Repairs & Maint-42" line	1/6/20	LOWE'S BUSINESS ACCOUNT - Wire twist, conn yellow			
52101	Repairs & Maint-42" line	1/6/20	CITIBANK CORPORATE CARD - RAPID SET CONCRETE MIX	38.40		
52101	Repairs & Maint-42" line	1/13/20	CITIBANK CORPORATE CARD - RAPID SET CONCRETE MIX	38.40		
52101	Repairs & Maint-42" line	1/16/20	THOMPSON PIPE GROUP-PRESSURE - Bonding clips 200	800.00		
52101	Repairs & Maint-42" line	1/20/20	TRACTOR SUPPLY CREDIT PLAN - Brazin Rods for Anodes	31.98		
52101	Repairs & Maint-42" line	1/21/20	CITIBANK CORPORATE CARD - Home Depot-Rapid set cement	128.00		
52101	Repairs & Maint-42" line	1/22/20	LOWE'S BUSINESS ACCOUNT - self drill screws	12.31 1,052.02		1,052.02
52101	Repairs & Maint-42" line		Current Period Change	1,032.02		56,414.01
		n .	Ending Balance	Debit Amt	Credit Amt	Balance
Account ID	Account Description	Date 2/1/20	Trans Description	Debit Ant	Credit Aut	Datatice
52101	Repairs & Maint-42" line	2/1/20 2/7/20	Beginning Balance CITIBANK CORPORATE CARD - Rapid Cement, seft tapping screws	142.76		
52101	Repairs & Maint-42" line	2/11/20	CORPUS CHRISTI ELECT. CO - clip connector and straps for test static			
52101	Repairs & Maint-42" line	2/11/20	Current Period Change	492.70		492,70
52101	Repairs & Maint-42" line		Ending Balance	.52		56,906.71
44 TD	Account Description	Date	Trans Description	Debit Amt	Credit Amt	Balance
Account ID 52101	Repairs & Maint-42" line	3/1/20	Beginning Balance			
52101	Repairs & Maint-42" line	3/4/20	Pace Analytical Services, LLC - Soil Test on 42	82.00		
52101	Repairs & Maint-42" line	3/4/20	CORPUS CHRISTI ELECT. CO - Sure splice kit w/ wire nuts	430.00		
52101	Repairs & Maint-42" line	3/4/20	Core & Main - 1 gal Bitumastic-3	156.00		
52101	Repairs & Maint-42" line	3/17/20	CORPUS CHRISTI ELECT. CO - THHn10 BluSol- Wires for Bonding of			
52101	Repairs & Maint-42" line	3/17/20	PRAXAIR DISTRIBUTION INC - Acetylene	67.25		
52101	Repairs & Maint-42" line	3/26/20	LOWE'S BUSINESS ACCOUNT - 4x4x8 treated and Quickrete	132,28		
52101	Repairs & Maint-42" line	3/20/20	Current Period Change	960.03		960.03
22101	repairs a maint 12 mo		Ending Balance			57,866.74

Account ID	Account Description	Date	Trans Description	™Debit Amt	Credit Amt	Balance
52101	Repairs & Maint-42" line	4/1/20	Beginning Balance			
52101	Repairs & Maint-42" line	4/1/20	TRACTOR SUPPLY CREDIT PLAN - Brazing rods	16.99		
52101	Repairs & Maint-42" line	4/1/20	TRACTOR SUPPLY CREDIT PLAN - Alum Electro	19.99		
52101	Repairs & Maint-42" line	4/14/20	CITIBANK CORPORATE CARD - Stuart Steel Protection - anodes CP project	34,350.00		
52101	Repairs & Maint-42" line	4/23/20	TRACTOR SUPPLY CREDIT PLAN - BRAZING ROD-BONDING CLIPS	15.99		
52101	Repairs & Maint-42" line	4/30/20	THOMPSON PIPE GROUP-PRESSURE - Bonding clips	815.78		
52101	Repairs & Maint-42" line		Current Period Change	35,218.75		35,218.75
		4/30/20	Ending Balance			93,085.49
Account ID	Account Description	Date	Trans Description	Debit Amt	Credit Amt	Balance
52101	Repairs & Maint-42" line	5/1/20	Beginning Balance			
52101	Repairs & Maint-42" line	5/7/20	LOWE'S BUSINESS ACCOUNT - reflector screws	9.49		
52101	Repairs & Maint-42" line	5/14/20	TRACTOR SUPPLY CREDIT PLAN - Brazing rods	31.98		
52101	Repairs & Maint-42" line	5/20/20	CITIBANK CORPORATE CARD - Rapid set concrete	76.80		
52101	Repairs & Maint-42" line	5/26/20	TRACTOR SUPPLY CREDIT PLAN - Cut off wheel metal	6.38		
52101	Repairs & Maint-42" line		Current Period Change	124.65		124.65
	•	5/31/20	Ending Balance			93,210.14
Account ID	Account Description	Date	Trans Description	Debit Amt	Credit Amt	Balance
52101	Repairs & Maint-42" line	6/1/20	Beginning Balance			
52101	Repairs & Maint-42" line	6/1/20	THOMPSON PIPE GROUP-PRESSURE - Bonding clips	498.00		
52101	Repairs & Maint-42" line	6/2/20	CITIBANK CARD- MUELLER CO, 3"X10" REFLECTOR METAL	188.50		
52101	Repairs & Maint-42" line	6/23/20	PRAXAIR DISTRIBUTION INC - WELDING RODS	166.00		
52101	Repairs & Maint-42" line	6/26/20	CORPUS CHRISTI ELECT. CO - CATHODIC WIRE	253.50		
52101	Repairs & Maint-42" line	6/26/20	CORPUS CHRISTI ELECT. CO - FAST ACTING FUSE	69.66		
52101	Repairs & Maint-42" line		Current Period Change	1,175.66		1,175.66
		6/30/20	Ending Balance			94,385.80
Account ID	Account Description	Date	Trans Description	Debit Amt	Credit Amt	Balance
52101	Repairs & Maint-42" line	7/1/20	Beginning Balance			
52101	Repairs & Maint-42" line	7/6/20	THOMPSON PIPE GROUP-PRESSURE - Bonding clips Was in dispute due to shipping fee J:	862.42		
52101	Repairs & Maint-42" line	7/29/20	McCOY'S BUILDING SUPPLY CENTER - nuts & bolts (CP)	10.88		
52101	Repairs & Maint-42" line		Current Period Change	873.30		873.30
	-	7/31/20	Ending Balance			95,259.10
Account ID	Account Description	Date	Trans Description	Debit Amt	Credit Amt	Balance

No materials purchased in August 2020

95,259.10

SOUTH TEXAS WATER AUTHORITY 2012 BOND ELECTION

, 2

-3

⊕ Cost of Bond Issuance:	. 4	\$107,386.40		
ST Proposition #1: REGIONAL WATERLINE	10	\$1,900,000.00	36.54%	
Proposition #2: KINGSVILLE PUMP STATION	,	\$2,925,000.00	56.25%	
Proposition #3: BISHOP FACILITY		<u>\$375,000.00</u>	<u>7.21%</u>	
TOTAL BOND PR	ROCEEDS:	\$5,307,386.40	100.00%	
Cost of Bond Issuance				
Financial Advisory Fee (First Southwest)		\$30,385.00		
Computer Structure Fee (for bidding securities)				
Bond Counsel - Leroy Grawunder (MP&H)	*			
Attorney General - State Fees and Review	· · · · · · · · · · · · · · · · · · ·			
Standard & Poor's - Rating Agency	· · · · · · · · · · · · · · · · · · ·			
	Paying Agent - Bank processing bonds/paid semi annually			
Document Preparation/Printing	•	\$5,000.00		
Miscellaneous		\$1,973.90		
Accrued Interest - use to make first Debt Payment	Accrued Interest - use to make first Debt Payment			
TOTAL Cost of Bond Issuance		\$107,386.40		

position #1: REGIONAL WATERLINE 36.54%				- <u> </u>
30.0470	Engineer	Contract	Amount	Amount
ma	Estimate	Amount	Expended	Remaining
TOTAL PROPOSITION #1:	\$1,900,000.00	\$1,		ুঃ \$1,900,000.0
Engineering: HDR	<u> </u>	\$209,300.00	\$209,300.00	\$1,690,700.0
Construction: Lewis Construction		\$1,035,100.00	\$1,035,100.00	,
Change Order #1		\$4,320.85	\$0.00	
Change Order #2		\$30,815.17	\$30,815.17	
Change Order #3		-\$5,100.00	-\$5,100.00	
Change Order #4		\$13,954.16	\$13,954.16	
Change Order #4	•	\$1,079,090.18	\$1,074,769.33	
ROW Acquisition:		\$57,436.31	\$57,436.31	
NOW Acquisition.		\$1,136,526.49	\$1,132,205.64	
Verizon Wireless - Prepay		Ψ1,15 0,52-01.5	\$4,688.46	
Verizon Wireless - Additional amount due			\$911.04	
J. V. Oilfield			\$3,528.80	
J. V. Omiola			\$1,141,333.94	\$549,366.0
HDR Pipeline Condition Assessment		\$105,900.00	\$100,605.00	\$448,761.0
HDR LAS Booster -Driscoll		\$71,100.00	\$31,998.00	\$416,763.0
LAS Booster - Construction		\$369,000.00	\$369,000.00	
Change Order #1		\$45,586.84	\$45,586.84	
Change Order #2		\$1,705.00	\$1,705.00	
Change Order #3		\$10,650.00	<u>\$10,650.00</u>	
J		\$426,941.84	\$426,941.84	-\$10,178.7
Rock Engineering			\$1,051.00	
Rock Engineering			\$201.00	
Rock Engineering			\$2,026.00	
			\$3,278.00	-\$13,456.
Non-Construction Related Costs:		\$22,650.42	\$20,031.42	
TOTAL Proposition #1	\$1,900,000.00	\$1,763,118.75	\$1,933,488.20	-\$33,488

Proposition #2: KINGSVILLE PUMP STA	TION				
56.25%					
	Engineer	Contract at	Amou		Amount
4.0	ed Estimate	Amount ed	Expend	ied	Remaining
TOTAL PROPOSITION #2	\$2,925,000.00	No.		We have	
1.21mg		*.		71	
Construction Related Costs:	\$2,242,000.00				\$2,242,000.00
PreLoad - 1 million gal	lon ground storage tank	\$1,319,700.00			
Change Order #1		-\$4,802.06			
Change Order - Liquidat	ed Damages	<u>-\$66,295.39</u>			
Ground Storage Tank - PreLoad		\$1,248,602.55 *	\$1,206,89		
Final - Payment #8 - Liquidated damage	es		<u>\$41,7</u>	<u> </u>	
_			\$1,248,6	າ2.55	
Mission Automated - additional work on	mixing system (not a subco	ntractor of PreLoad)	\$1,73	50.00	
Rock Engineering - Soil samples		,	\$1,5	21. <u>50</u>	
Rook Engineering Son Sampros			\$1,251,8		
Liquidated Damages			1 4 - 7 - 4 - 1 1		
Liquidated Damages - HDR Eng.			\$48,000.00		
Mission Automated			\$11,854.14		
Reimburse STWA-water/employee over	time	<u> </u>	\$6,441.25		
Total Liquidated Damages	emic	!	\$66,295.39		
Total Construction cost of Ground Stor	rogo Tople		\$1,318,1	69 44	\$923,830.56
ACP - New Kingsville Change Order #1 Odessa Pumps	Pumps	\$295,000.00 \$12,310.75 \$20,162.00	\$295,00 \$12,3 \$20,10	10.75 <u>62.00</u>	
		\$327,472.75	\$327,4	72.75	\$596,357.81
D. C. II Iluited Engline	Colutions Consustan	\$123,586.38	\$123,5	86 39	
D & H United Fueling	Solutions - Generator	\$125,500.50	4.23 ,0	30.03	\$472,771.42
· · · · · · · · · · · · · · · · · · ·					\$1,23,7,1112
The site of site of Contra	\$560,500.00				\$560,500.00
Engineering Costs:	\$500,500.00	0004 000 00	# 224 9	00.00	\$500,500.00
HDR Engineering - GST*		\$234,800.00	\$234,8		
HDR Engineering - Kingsville Pumps		\$91,600.00	\$91,6		
LNV - Generator		\$30,000.00	\$30,0		0004 100 00
			\$356,4	00.00	\$204,100.00
Non-Construction Related Costs:	\$122,500.00	\$0.00	\$30,8	36.54	\$91,663.46
monty n	#2 025 AAA AA		\$2,086,8	08.23	\$768,534.88
TOTAL Proposition #2	\$2,925,000.00		φ∠,000,0	70.23	Ψ/00,004.00
					I

1

(. % * * *

oposition #3: BISHOP FACILITY 7.21%					
₹.	Engineer	Contract	an	Amount	Amount
44 <u>,</u> 1	Estimate 6	Amount	.tol	Expended	Remaining
Construction Related Costs:	\$277,100.00		72.7		\$277,100.00
Mercer - Bishop West Pump		\$109,900.00		\$109,900.00	
Change Order: Change Order #1 - Paint Bu		\$3,996.50		\$3,996.50	
	to WYE	<u>\$3,700.00</u>		<u>\$3,700.00</u>	
		\$117,596.50		\$117,596.50	\$159,503.50
Engineering Costs:	\$69,300.00				
LNV Engineering		\$52,200.00		\$52,200.00	\$17,100.00
Non-Construction Related Costs:	\$28,600.00			\$3,952.55	\$24,647.45
					0001-040-04
					\$201,250.95

11. .]

> \$936,297.63 TOTAL INTEREST EARNINGS \$73,303.77

\$1,009,601.40 BALANCE

CATHODIC PROTECTION REMAINING BOND FUNDS

\$283,848.50 \$725,752.90

INV DATE	VENDOR	INV#	DESCRIPTION	STATUS	AMOUNT
9/4/2020 City o	f Corpus Christi		August Water Usage	paid	\$131,812.27
9/24/2020 Merce	er Controls, Inc.	17963	Ricardo Meter Run	pending	<u>\$32,000.00</u>
					\$163,812.27

NV DATE

医型的液面引

 $\{(i,j), j, j \in J \}$

The second



Monthly Statement of Utility Services City of Corpus Christi P.O. Box 9257 • Corpus Christi, TX 78469-9257 (361) 826-CITY • www.cctsxas.com Account Name: Account Number: Statement Date: Due Date:

Page:

SOUTH TX WATER AUTH 20004093 9/4/2020

9/25/2020 Page 1 of 2

SERVICE INFORMATION

Account Name: SOUTH TX WATER AUTH

Account Number: 20004093

Service Address: 0 END DR WTR5 RAW

Account Type: PA

Invoice Number: 3923127

QUESTIONS ABOUT YOUR BILL?

Customer Call Center Monday - Friday: 7:00am - 6:00pm (361) 826-CITY(2489) WWW.CCTEXAS.COM

IMPORTANT MESSAGES

The Utility Business Office (UBO) is serving you remotely. UBO is temporarily serving customers by phone and email only.

- CALL 826-CITY (2489)
- Email uboresolutions@cctexas.com

Get answers about your bill:

- · Payment plans
- · Payment extensions
- New services
- Transfers
- Disconnects

To report a GAS LEAK CALL 826-CITY(2489) immediately.

SMALL BUSINESS UTILITY ASSISTANCE GRANT

If your business is suffering due to the COVID-19 pandemic, you may be eligible for a \$500 credit on your utility bill. Go to www.unitedcochamber.com/small-business-grant to apply.

w	Δι	\sim	2	n	п	N	П	ЯI	ķ	١,	П	IΛ	\mathbf{G}	4
М.			ad.	and the	rad		Section .		344	d.	da	-8	ARAM.	, di

PREVIOUS BALANCE	\$128,817.07
TOTAL PAID SINCE LAST BILL	-\$128,817.07

NEW CHARGES

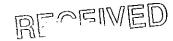
*WATER \$77,632.27 RWCA \$1.032/TGAL \$54,180.00 TOTAL WATER \$131,812.27

NEW CHARGES DUE BY 9/25/2020: \$131,812.27

AMOUNT DUE \$131,812.27

PLEASE ALLOW 5 BUSINESS DAYS BEFORE DUE DATE TO ENSURE PROPER CREDIT.

*A portion of your water charges are used to pay for stormwater management and infrastructure maintenance, which help prevent flooding and keep pollution from getting into our creeks, bays, estuaries, and ocean.



SEP 11 2020

SOUTH TEXAS WATER AUTHORITY

KEEP TOP PORTION FOR YOUR RECORDS AND RETURN BOTTOM STUB WITH YOUR PAYMENT.



P.O. Box 9257 • Corpus Christi, TX 78469-9257 (361) 826-CITY • www.cclexos.com

Working to Serve YOU Better.

Service Address: 0 END DR WTR5 RAW Cycle-Route #: 01-60

Alecount Number 20004093 9/25/2020

\$131,812.27

AMOUNT ENCLOSED \$

MAKE CHECKS PAYABLE TO: CITY OF CORPUS CHRISTI

6457

Page:

Read

ID

WT200006

Type

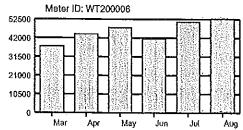
7/31/2020 - 8/31/2020 Current

32 days

Previous Consumption Read 8/31/2020

WA 5454800 5402300 52500





Moving or Discontinuing your Services? To stop or change utility services, please call Customer Call Center (361) 826-CITY (2489)

PLEASE HELP US TO SERVE YOU BETTER

минименти Х инминиментиниментиним

DO NOT SEND CASH

- E Enclose your stub with your check
- Sign your check or money order
- Ro Staples, No Paper Clips
- Write account number on your check

OPTIONS AVAILABLE TO PAY YOUR BILL

иниманивичницинациници 🛠 напичничничничничнич

- Mail payment along with stub in return envelope provided.
- 🖪 Bank Draft available via Dynamic Portal at www.cctexas.com.
- Online Payment Register via Dynamic Portal at www.cctexas.com available 24/7.
- By phone 24/7 with a credit or debit card at 361-885-0751.

AUTHORIZED PAY STATIONS

All local HEB locations

Please allow 2 business days before due date to ensure proper credit.

мининиврения видерения в принциприя видерения видерения

пиниминивинивинием Х инивинивыныминивинивынымы

Mercer Controls, Inc.

P O Box 777 Edna TX 77957 (361) 782-7168

Invoice

Project

Date	Invoice #
9/16/2020	17963

Bill To

South Texas Water Authority Attention: Carola Serrato 2302 E. Sage Road

Kingsville, TX 78363

FEC 9/24/20

SEP 1 8 2020

SOUTH TEXAS WATER AUTHORITY

Terms

			Due on receipt		
Quantity	Description		Rate		Amount
	Service requested by Carola for the South at the Kingsville Water Plant location. Con 10, 2020.				
1	Charges as quoted and approved to furnish detailed improvements as described on Me Dated February 11, 2020. (Items 1-12 only	rcer Controls Prop	1	500.00	29,500.00
	Charges as quoted and approved to tempor reconnect the existing HACH CL-17 Chlor to provide its output to the Chlorine Autom Controller. The chlorine and LAS doses stautomatic control of an increased amount outgoing line as needed. (Item Option A of the Chlorine and LAS doses)	rine Analyzer in ord natic Feed Valve applied will result in of Chloramine in the	der in	500.00	2,500.00
Thank you	for your business. We are glad to be of service	ee to you.	Total		\$32,000.00

P.O. No.



MERCER CONTROLS, INC.

P. O. BOX 777 / 804 APOLLO DRIVE EDNA, TEXAS 77957 PH: (361) 782-7168 FAX: (361) 782-7706

www.MERCERCONTROLS.com

S.A. Mercer, P.E. (361) 782-5678

February 11, 2020

South Texas Water Authority P O Box 1701 Kingsville, Texas 78364

Attn: Carola Serrato

PROPOSAL

Mercer Controls proposes to furnish and/or co-ordinate the following improvements to the chemical system at the Kingsville Water Plant.

- 1. Furnish and install new meter head on the Ricardo meter. Provide electronic signal to operate chemical feed system.
- 2. Owner to install 1" or larger buried conduit from Liquid Ammonium Sulphate building to the Ricardo meter. Mercer Controls will install wire in conduit. One pull box will be required for the conduit.
- 3. Furnish to Owner all hardware necessary for installation of two injection taps. We include bronze double-strap saddle, riser pipe, insertion quill, and valves as needed. We include plastic meter box for protection. Owner to provide tap onto main through saddle. The two taps must be separated by at least ten feet.
- 4. Owner to provide 1" PVC Schedule 80 piping from LAS building to LAS injection tap and from Chlorine building to Chlorine injection tap. Mercer Controls will make final connection to chemical feed equipment in each chemical building.
- 5. Furnish to Owner all hardware necessary for installation of two buried sample taps. We include bronze double-strap saddle, bronze ball valve, and brass pipe and fittings. We include 316 Stainless Steel Uni-Strut support riser, anchor bolts, and clamp. Owner to pour 24x24x6 concrete pad. Anchor bolts to be installed by Owner before or after concrete pad is poured. Owner to provide pipe tap through saddle onto main.
- 6. Furnish to Owner hardware for installation of above-ground sample tap at meter station. Mercer Controls will furnish bronze double-strap saddle, ball valve, and brass piping. Owner to tap ductile iron main through saddle.
- 7. Furnish and install two new SUPERIOR vacuum regulators in Chlorine building, with vent system, automatic switchover, and automatic feed valve. Control for

the automatic feed valve will be from the signal coming from the new flow meter head. Chlorine injection rate will track the flow of water through the meter.

- 8. Provide a way to operate the Chlorine booster pumps only when a minimum amount of water flow demands the injection of chlorine. A relay contact exists in the Chlorine Automatic Feed Valve Controller that can be used to operate the booster pumps.
- 9. Use the output that exists on the Chlorine Automatic Feed Valve Controller to directly pace the operation of the Liquid Ammonium Sulphate pumps. Two methods of dosage adjustment are available, one in the Feed Valve Controller, and one in your existing LAS pumps. We will install proper isolation, lightning protection, and Hand-Off-Automatic switching between the two existing Iwaki pumps.
- 10. Provide on-site expertise to co-ordinate installation of conduits and chemical lines.
- 11. Provide complete training in the operation of all new equipment.
- 12. We assume that the existing Iwaki LAS pumps are in good operating condition.

Price for work as described, \$29,500.00.

Options:

- A. Temporarily remove and then reconnect the existing Hach CL-17 Chlorine Analyzer. We assume it is in working order. Provide its output to the Chlorine Automatic Feed Valve Controller so that the chlorine and LAS doses supplied will result in automatic control of an increased amount of chloramine in the outgoing line as needed. Without the CL-17 or other analyzer, the operation of the system will be limited to a fixed added rate of disinfection without regard to the total disinfection level needed. With this option, the existing water source that feeds the booster pumps will be the water source for the Chlorine Analyzer. Waste water will not be produced by the Analyzer unless one of the chlorine booster pumps is operating. Price for this option, \$2,500.00.
- B. Furnish and install one new Hach CL-17SC+SC200 in order for automatic control of chemical rate to be enabled. Price complete, \$9,500.00.

Thank you for your interest in Mercer Controls.

Sincerely,

MERCER CONTROLS, INC.

Ś. A. Melcer

President

ANTICIPATED (BUDGETED) vs. ACTUAL WATER RATE CHARGED

	ANTICIPATED (BUDGETED)	CHARGES	AC'	GES	Difference:	
	Handling			Handling			Actual vs.
	Charge	CC Cost	Total	Charge	CC Cost	Total	Budgeted
Oct-19	\$0.426386	\$2.5121	\$2.9384	\$0.426386	\$2.555317	\$2.981703	\$0.0433
Nov-19	\$0.426386	\$2.5138	\$2.9402	\$0.426386	\$2.554158	\$2.980544	\$0.0404
Dec-19	\$0.426386	\$2.5138	\$2.9402	\$0.426386	\$2.556238	\$2.982624	\$0.0425
Jan-20	\$0.426386	\$2.5129	\$2.9393	\$0.426386	\$2.517187	\$2.943573	\$0.0043
Feb-20	\$0.426386	\$2.5150	\$2.9414	\$0.426386	\$2.520362	\$2.946748	\$0.0054
Mar-20	\$0.426386	\$2.5136	\$2.9400	\$0.426386	\$2.516457	\$2.942843	\$0.0028
Apr-20	\$0.426386	\$2.5125	\$2.9389	\$0.426386	\$2.513452	\$2.939838	\$0.0010
May-20	\$0.426386	\$2.5112	\$2.9376	\$0.426386	\$2.512156	\$2.938542	\$0.0010
Jun-20	\$0.426386	\$2.5114	\$2.9378	\$0.426386	\$2.514564	\$2.940950	\$0.0031
Jul-20	\$0.426386	\$2.5093	\$2.9357	\$0.426386	\$2.511054	\$2.937440	\$0.0018
Aug-20	\$0.426386	\$2.5090	\$2.9354	\$0.426386	\$2.510710	\$2.937096	\$0.0017
Sep-20	\$0.426386	\$2.5119	\$2.9383	\$0.426386		\$0.426386	-\$2.5119
Avg Cost	\$0.426386	\$2.5122	\$2.9386	\$0.426386	\$2.527095	\$2.953481	\$0.0149

ANTICIPATED (BUDGETED) vs. ACTUAL WATER USAGE

ΑII							
Customers	Budgeted	Actual	Difference	NWSC	Budgeted	Actual	Difference
Oct-19	44,241,872	54,839,100	10,597,228	Oct-19	13,220,800	17,207,800	3,987,000
Nov-19	40,165,086	43,777,290	3,612,204	Nov-19	11,455,292	15,253,930	3,798,638
Dec-19	40,212,944	44,494,550	4,281,606	Dec-19	11,299,836	14,642,440	3,342,604
Jan-20	42,192,793	35,720,968	-6,471,825	Jan-20	12,402,376	15,532,210	3,129,834
Feb-20	37,798,943	35,107,392	-2,691,551	Feb-20	10,849,410	13,797,560	2,948,150
Mar-20	40,508,306	42,226,120	1,717,814	Mar-20	11,286,497	16,525,720	5,239,223
Apr-20	43,190,410	46,395,570	3,205,160	Apr-20	12,003,275	16,834,130	4,830,855
May-20	46,585,418	47,440,420	855,002	May-20	13,296,415	17,409,320	4,112,905
Jun-20	45,968,404	44,686,430	-1,281,974	Jun-20	13,519,859	15,495,870	1,976,011
Jul-20	52,906,104	50,659,030	-2,247,074	Jul-20	15,632,031	17,675,860	2,043,829
Aug-20	53,749,789	56,963,160	3,213,371	Aug-20	15,461,993	18,451,490	2,989,497
Sep-20	44,697,161	0		Sep-20	13,174,630	0	
TOTAL	532,217,229	502,310,030	14,789,962	TOTAL	153,602,414	178,826,330	38,398,546
Kingsville	Budgeted		Difference	RWSC	Budgeted	Actual	Difference
Oct-19	10,776,817	13,835,000	3,058,183	RWSC Oct-19	Budgeted 8,551,800	Actual 11,362,000	Difference 2,810,200
Oct-19 Nov-19	10,776,817 10,776,817	13,835,000 7,495,000	3,058,183 -3,281,817		•		
Oct-19 Nov-19 Dec-19	10,776,817 10,776,817 10,776,817	13,835,000 7,495,000 6,224,000	3,058,183 -3,281,817 -4,552,817	Oct-19	8,551,800	11,362,000	2,810,200
Oct-19 Nov-19 Dec-19 Jan-20	10,776,817 10,776,817 10,776,817 10,776,817	13,835,000 7,495,000 6,224,000 4,672,000	3,058,183 -3,281,817 -4,552,817 -6,104,817	Oct-19 Nov-19	8,551,800 7,482,800	11,362,000 8,725,000	2,810,200 1,242,200
Oct-19 Nov-19 Dec-19 Jan-20 Feb-20	10,776,817 10,776,817 10,776,817	13,835,000 7,495,000 6,224,000 4,672,000 7,374,000	3,058,183 -3,281,817 -4,552,817	Oct-19 Nov-19 Dec-19	8,551,800 7,482,800 7,281,800	11,362,000 8,725,000 10,899,000	2,810,200 1,242,200 3,617,200
Oct-19 Nov-19 Dec-19 Jan-20 Feb-20 Mar-20	10,776,817 10,776,817 10,776,817 10,776,817 10,776,817 10,776,817	13,835,000 7,495,000 6,224,000 4,672,000 7,374,000 8,330,000	3,058,183 -3,281,817 -4,552,817 -6,104,817	Oct-19 Nov-19 Dec-19 Jan-20	8,551,800 7,482,800 7,281,800 7,296,200	11,362,000 8,725,000 10,899,000 7,504,000	2,810,200 1,242,200 3,617,200 207,800
Oct-19 Nov-19 Dec-19 Jan-20 Feb-20 Mar-20 Apr-20	10,776,817 10,776,817 10,776,817 10,776,817 10,776,817 10,776,817 10,776,817	13,835,000 7,495,000 6,224,000 4,672,000 7,374,000	3,058,183 -3,281,817 -4,552,817 -6,104,817 -3,402,817 -2,446,817 -313,817	Oct-19 Nov-19 Dec-19 Jan-20 Feb-20	8,551,800 7,482,800 7,281,800 7,296,200 6,255,400	11,362,000 8,725,000 10,899,000 7,504,000 7,668,000	2,810,200 1,242,200 3,617,200 207,800 1,412,600
Oct-19 Nov-19 Dec-19 Jan-20 Feb-20 Mar-20	10,776,817 10,776,817 10,776,817 10,776,817 10,776,817 10,776,817 10,776,817 10,776,817	13,835,000 7,495,000 6,224,000 4,672,000 7,374,000 8,330,000	3,058,183 -3,281,817 -4,552,817 -6,104,817 -3,402,817 -2,446,817	Oct-19 Nov-19 Dec-19 Jan-20 Feb-20 Mar-20	8,551,800 7,482,800 7,281,800 7,296,200 6,255,400 7,209,400	11,362,000 8,725,000 10,899,000 7,504,000 7,668,000 9,996,000	2,810,200 1,242,200 3,617,200 207,800 1,412,600 2,786,600
Oct-19 Nov-19 Dec-19 Jan-20 Feb-20 Mar-20 Apr-20 May-20 Jun-20	10,776,817 10,776,817 10,776,817 10,776,817 10,776,817 10,776,817 10,776,817	13,835,000 7,495,000 6,224,000 4,672,000 7,374,000 8,330,000 10,463,000	3,058,183 -3,281,817 -4,552,817 -6,104,817 -3,402,817 -2,446,817 -313,817 2,183 1,941,183	Oct-19 Nov-19 Dec-19 Jan-20 Feb-20 Mar-20 Apr-20	8,551,800 7,482,800 7,281,800 7,296,200 6,255,400 7,209,400 8,252,600	11,362,000 8,725,000 10,899,000 7,504,000 7,668,000 9,996,000 10,318,000	2,810,200 1,242,200 3,617,200 207,800 1,412,600 2,786,600 2,065,400
Oct-19 Nov-19 Dec-19 Jan-20 Feb-20 Mar-20 Apr-20 May-20 Jun-20 Jul-20	10,776,817 10,776,817 10,776,817 10,776,817 10,776,817 10,776,817 10,776,817 10,776,817	13,835,000 7,495,000 6,224,000 4,672,000 7,374,000 8,330,000 10,463,000 10,779,000	3,058,183 -3,281,817 -4,552,817 -6,104,817 -3,402,817 -2,446,817 -313,817 2,183	Oct-19 Nov-19 Dec-19 Jan-20 Feb-20 Mar-20 Apr-20 May-20	8,551,800 7,482,800 7,281,800 7,296,200 6,255,400 7,209,400 8,252,600 9,251,800	11,362,000 8,725,000 10,899,000 7,504,000 7,668,000 9,996,000 10,318,000 9,961,000	2,810,200 1,242,200 3,617,200 207,800 1,412,600 2,786,600 2,065,400 709,200
Oct-19 Nov-19 Dec-19 Jan-20 Feb-20 Mar-20 Apr-20 Jun-20 Jul-20 Aug-20	10,776,817 10,776,817 10,776,817 10,776,817 10,776,817 10,776,817 10,776,817 10,776,817 10,776,817 10,776,817	13,835,000 7,495,000 6,224,000 4,672,000 7,374,000 8,330,000 10,463,000 10,779,000 12,718,000	3,058,183 -3,281,817 -4,552,817 -6,104,817 -3,402,817 -2,446,817 -313,817 2,183 1,941,183	Oct-19 Nov-19 Dec-19 Jan-20 Feb-20 Mar-20 Apr-20 May-20 Jun-20	8,551,800 7,482,800 7,281,800 7,296,200 6,255,400 7,209,400 8,252,600 9,251,800 8,843,400	11,362,000 8,725,000 10,899,000 7,504,000 7,668,000 9,996,000 10,318,000 9,961,000 8,771,000	2,810,200 1,242,200 3,617,200 207,800 1,412,600 2,786,600 2,065,400 709,200 -72,400
Oct-19 Nov-19 Dec-19 Jan-20 Feb-20 Mar-20 Apr-20 May-20 Jun-20 Jul-20	10,776,817 10,776,817 10,776,817 10,776,817 10,776,817 10,776,817 10,776,817 10,776,817 10,776,817 10,776,817 10,776,817	13,835,000 7,495,000 6,224,000 4,672,000 7,374,000 8,330,000 10,463,000 10,779,000 12,718,000 14,097,000 13,388,000 0	3,058,183 -3,281,817 -4,552,817 -6,104,817 -3,402,817 -2,446,817 -313,817 2,183 1,941,183 3,320,183	Oct-19 Nov-19 Dec-19 Jan-20 Feb-20 Mar-20 Apr-20 May-20 Jun-20 Jul-20	8,551,800 7,482,800 7,281,800 7,296,200 6,255,400 7,209,400 8,252,600 9,251,800 8,843,400 10,368,600	11,362,000 8,725,000 10,899,000 7,504,000 7,668,000 9,996,000 10,318,000 9,961,000 8,771,000 9,906,000	2,810,200 1,242,200 3,617,200 207,800 1,412,600 2,786,600 2,065,400 709,200 -72,400 -462,600

Bishop	Budgeted	Actual	Difference	Banquete	Budgeted	Actual	Difference
Oct-19	4,416,600	0	-4,416,600	Oct-19	2,121,510	2,031,690	-89,820
Nov-19	3,662,800	9,000	-3,653,800	Nov-19	1,995,956	1,869,870	-126,086
Dec-19	4,149,200	0	-4,149,200	Dec-19	1,989,710	1,717,560	-272,150
Jan-20	4,625,600	5,000	-4,620,600	Jan-20	2,048,162	1,607,490	-440,672
Feb-20	3,455,800	3,000	-3,452,800	Feb-20	1,926,684	1,490,560	-436,124
Mar-20	4,296,467	0	-4,296,467	Mar-20	1,962,482	1,618,160	-344,322
Apr-20	4,551,022	1,122,000	-3,429,022	Apr-20	2,069,200	1,619,360	-449,840
May-20	5,093,200	1,324,000	-3,769,200	May-20	2,212,568	1,864,900	-347,668
Jun-20	4,722,400	5,000	-4,717,400	Jun-20	2,124,968	2,519,650	394,682
Jul-20	6,904,600	536,000	-6,368,600	Jul-20	2,479,966	1,744,010	-735,956
Aug-20	7,831,400	6,064,000	-1,767,400	Aug-20	2,450,114	1,711,330	-738,784
Sep-20	4,834,000	0		Sep-20	2,079,898	0	
TOTAL	58,543,089	9,068,000	-44,641,089	TOTAL	25,461,218	19,794,580	-3,586,740
Ph. 1							
Driscoll	Budgeted	Actual	Difference	Agua Dulce	Budgeted	Actual	Difference
Oct-19	Budgeted 2,919,411	Actual 8,094,200	Difference 5,174,789	Agua Duice Oct-19	Budgeted 2,234,934	Actual 2,308,410	Difference 73,476
	-			<u> </u>	-		
Oct-19	2,919,411	8,094,200	5,174,789	Oct-19	2,234,934	2,308,410	73,476
Oct-19 Nov-19	2,919,411 2,869,385	8,094,200 8,378,700	5,174,789 5,509,315	Oct-19 Nov-19	2,234,934 1,922,036	2,308,410 2,045,790	73,476 123,754
Oct-19 Nov-19 Dec-19	2,919,411 2,869,385 2,769,269	8,094,200 8,378,700 9,094,300	5,174,789 5,509,315 6,325,031	Oct-19 Nov-19 Dec-19	2,234,934 1,922,036 1,946,312	2,308,410 2,045,790 1,917,250	73,476 123,754 -29,062
Oct-19 Nov-19 Dec-19 Jan-20	2,919,411 2,869,385 2,769,269 3,074,800	8,094,200 8,378,700 9,094,300 4,578,018	5,174,789 5,509,315 6,325,031 1,503,218	Oct-19 Nov-19 Dec-19 Jan-20	2,234,934 1,922,036 1,946,312 1,968,838	2,308,410 2,045,790 1,917,250 1,822,250	73,476 123,754 -29,062 -146,588
Oct-19 Nov-19 Dec-19 Jan-20 Feb-20	2,919,411 2,869,385 2,769,269 3,074,800 2,760,460	8,094,200 8,378,700 9,094,300 4,578,018 2,998,882	5,174,789 5,509,315 6,325,031 1,503,218 238,422	Oct-19 Nov-19 Dec-19 Jan-20 Feb-20	2,234,934 1,922,036 1,946,312 1,968,838 1,774,372	2,308,410 2,045,790 1,917,250 1,822,250 1,775,390	73,476 123,754 -29,062 -146,588 1,018
Oct-19 Nov-19 Dec-19 Jan-20 Feb-20 Mar-20	2,919,411 2,869,385 2,769,269 3,074,800 2,760,460 3,023,180	8,094,200 8,378,700 9,094,300 4,578,018 2,998,882 3,716,000	5,174,789 5,509,315 6,325,031 1,503,218 238,422 692,820	Oct-19 Nov-19 Dec-19 Jan-20 Feb-20 Mar-20	2,234,934 1,922,036 1,946,312 1,968,838 1,774,372 1,953,463	2,308,410 2,045,790 1,917,250 1,822,250 1,775,390 2,040,240	73,476 123,754 -29,062 -146,588 1,018 86,777
Oct-19 Nov-19 Dec-19 Jan-20 Feb-20 Mar-20 Apr-20	2,919,411 2,869,385 2,769,269 3,074,800 2,760,460 3,023,180 3,200,040	8,094,200 8,378,700 9,094,300 4,578,018 2,998,882 3,716,000 3,964,000	5,174,789 5,509,315 6,325,031 1,503,218 238,422 692,820 763,960	Oct-19 Nov-19 Dec-19 Jan-20 Feb-20 Mar-20 Apr-20	2,234,934 1,922,036 1,946,312 1,968,838 1,774,372 1,953,463 2,337,456	2,308,410 2,045,790 1,917,250 1,822,250 1,775,390 2,040,240 2,075,080	73,476 123,754 -29,062 -146,588 1,018 86,777 -262,376
Oct-19 Nov-19 Dec-19 Jan-20 Feb-20 Mar-20 Apr-20 May-20	2,919,411 2,869,385 2,769,269 3,074,800 2,760,460 3,023,180 3,200,040 3,487,060	8,094,200 8,378,700 9,094,300 4,578,018 2,998,882 3,716,000 3,964,000 3,644,000	5,174,789 5,509,315 6,325,031 1,503,218 238,422 692,820 763,960 156,940	Oct-19 Nov-19 Dec-19 Jan-20 Feb-20 Mar-20 Apr-20 May-20	2,234,934 1,922,036 1,946,312 1,968,838 1,774,372 1,953,463 2,337,456 2,467,558	2,308,410 2,045,790 1,917,250 1,822,250 1,775,390 2,040,240 2,075,080 2,458,200	73,476 123,754 -29,062 -146,588 1,018 86,777 -262,376 -9,358
Oct-19 Nov-19 Dec-19 Jan-20 Feb-20 Mar-20 Apr-20 May-20 Jun-20	2,919,411 2,869,385 2,769,269 3,074,800 2,760,460 3,023,180 3,200,040 3,487,060 3,405,680	8,094,200 8,378,700 9,094,300 4,578,018 2,998,882 3,716,000 3,964,000 3,644,000 3,158,000	5,174,789 5,509,315 6,325,031 1,503,218 238,422 692,820 763,960 156,940 -247,680	Oct-19 Nov-19 Dec-19 Jan-20 Feb-20 Mar-20 Apr-20 May-20 Jun-20	2,234,934 1,922,036 1,946,312 1,968,838 1,774,372 1,953,463 2,337,456 2,467,558 2,575,280	2,308,410 2,045,790 1,917,250 1,822,250 1,775,390 2,040,240 2,075,080 2,458,200 2,018,910	73,476 123,754 -29,062 -146,588 1,018 86,777 -262,376 -9,358 -556,370 -297,650
Oct-19 Nov-19 Dec-19 Jan-20 Feb-20 Mar-20 Apr-20 May-20 Jun-20 Jul-20	2,919,411 2,869,385 2,769,269 3,074,800 2,760,460 3,023,180 3,200,040 3,487,060 3,405,680 4,054,280	8,094,200 8,378,700 9,094,300 4,578,018 2,998,882 3,716,000 3,964,000 3,644,000 3,158,000 4,308,000	5,174,789 5,509,315 6,325,031 1,503,218 238,422 692,820 763,960 156,940 -247,680 253,720	Oct-19 Nov-19 Dec-19 Jan-20 Feb-20 Mar-20 Apr-20 May-20 Jun-20 Jul-20	2,234,934 1,922,036 1,946,312 1,968,838 1,774,372 1,953,463 2,337,456 2,467,558 2,575,280 2,689,810	2,308,410 2,045,790 1,917,250 1,822,250 1,775,390 2,040,240 2,075,080 2,458,200 2,018,910 2,392,160	73,476 123,754 -29,062 -146,588 1,018 86,777 -262,376 -9,358 -556,370 -297,650

Kingsville Bell Chart Values Target Actual

	Target	Actual	
	Volume	Volume	Difference
Oct-19	12,523,440	13,835,000	1,311,560
Nov-19	7,389,359	7,495,000	105,641
Dec-19	5,905,073	6,224,000	318,927
Jan-20	4,650,000	4,672,000	22,000
Feb-20	6,784,078	7,374,000	589,922
Mar-20	8,352,855	8,330,000	-22,855
Apr-20	10,965,223	10,463,000	-502,223
May-20	12,570,213	10,779,000	-1,791,213
Jun-20	14,329,855	12,718,000	-1,611,855
Jul-20	15,813,135	14,097,000	-1,716,135
Aug-20	16,015,817	13,388,000	-2,627,817
Sep-20	13,952,654	0	
TOTAL	129,251,702	109,375,000	-5,924,048

Net Revenue per Thousand (1,000) Gallons

Kingsville	Actual	Net Rev	Per 1000g	NWSC	Actual	Net Rev	Per 1000g
Oct-19	13,835,000	\$4,601.27	\$0.3326	Oct-19	17,207,800	\$5,489.66	\$0.3190
Nov-19	7,495,000	\$1,837.51	\$0.2452	Nov-19	15,253,930	\$5,493.63	\$0.3601
Dec-19	6,224,000	\$1,486.29	\$0.2388	Dec-19	14,642,440	\$4,511.27	\$0.3081
Jan-20	4,672,000	\$892.83	\$0.1911	Jan-20	15,532,210	\$4,715.66	\$0.3036
Feb-20	7,374,000	\$2,085.99	\$0.2829	Feb-20	13,797,560	\$4,039.74	\$0.2928
Mar-20	8,330,000	\$2,405.76	\$0.2888	Mar-20	16,525,720	\$5,108.56	\$0.3091
Apr-20	10,463,000	\$3,197.62	\$0.3056	Apr-20	16,834,130	\$5,144.13	\$0.3056
May-20	10,779,000	\$3,399.62	\$0.3154	May-20	17,409,320	\$5,389.05	\$0.3095
Jun-20	12,718,000	\$4,255.71	\$0.3346	Jun-20	15,495,870	\$4,648.63	\$0.3000
Jul-20	14,097,000	\$4,868.69	\$0.3454	Jul-20	17,675,860	\$5,558.10	\$0.3144
Aug-20	13,388,000	\$4,624.98	\$0.3455	Aug-20	18,451,490	\$6,020.40	\$0.3263
Sep-20	0	\$0.00	#DIV/0!	Sep-20	0	\$0.00	#DIV/0!
TOTAL	109,375,000		\$0.3077	TOTAL	178,826,330	\$56,118.83	\$0.3138
	,,,,,,,,,,,,,,,,,,,,,,,,,,,,,,,,,,,,,,,	400,000.21	ψο.σσ. τ	TOTAL	110,020,000	φου, 1 10.00	ψ0.0100
Bishop	Actual	Net Rev	Per 1000g	RWSC	Actual	Net Rev	Per 1000g
Oct-19	0	-\$982.02	#DIV/0!	Oct-19	11,362,000	\$3,147.60	\$0.2770
Nov-19	9,000		-\$104.7944	Nov-19	8,725,000	\$1,998.17	\$0.2290
Dec-19	0	-\$1,073.97	#DIV/0I	Dec-19	10,899,000	\$2,909.89	\$0.2670
Jan-20	5,000		-\$203.2560	Jan-20	7,504,000	\$1,575.32	\$0.2099
Feb-20	3,000		-\$358.4733	Feb-20	7,668,000	\$1,880.47	\$0.2452
Mar-20	0	-\$1,008.39	#DIV/0!	Mar-20	9,996,000	\$2,753.59	\$0.2755
Apr-20	1,122,000	-\$817.89	-\$0.7290	Apr-20	10,318,000	\$2,680.18	\$0.2598
May-20	1,324,000	-\$979.34	-\$0.7397	May-20	9,961,000	\$2,459.83	\$0.2469
Jun-20	5,000		-\$164.1140	Jun-20	8,771,000	\$2,164.39	\$0.2468
Jul-20	536,000	-\$742.71	-\$1.3857	Jul-20	9,906,000	\$2,372.93	\$0.2395
Aug-20	6,064,000	\$1,602.23	\$0.2642	Aug-20	10,799,000	\$3,203.87	\$0.2967
Sep-20	0	\$0.00	#DIV/0!	Sep-20	0	\$0.00	#DIV/0!
TOTAL	9,068,000	-\$7,857.51	-\$0.8665	TOTAL	105,909,000	\$27,146.24	\$0.2563
	0,000,000	47,001,01	40,000	TOTAL	100,000,000	ΨΔ1,:10.21	ψ0. 2 000
Driscoll	Actual	Net Rev	Per 1000g	Banquete	Actual	Net Rev	Per 1000g
Driscoll Oct-19	Actual 8,094,200	Net Rev \$2,570.91	Per 1000g \$0.3176	Banquete Oct-19	Actual 2,031,690	Net Rev \$503.43	Per 1000g \$0,2478
			•	Oct-19	2,031,690	\$503.43	\$0.2478
Oct-19	8,094,200	\$2,570.91 \$2,616.82	\$0.3176 \$0.3123		2,031,690 1,869,870	\$503.43 \$537.63	\$0.2478 \$0.2875
Oct-19 Nov-19	8,094,200 8,378,700	\$2,570.91	\$0.3176	Oct-19 Nov-19 Dec-19	2,031,690 1,869,870 1,717,560	\$503.43 \$537.63 \$375.54	\$0.2478 \$0.2875 \$0.2186
Oct-19 Nov-19 Dec-19	8,094,200 8,378,700 9,094,300	\$2,570.91 \$2,616.82 \$2,842.74	\$0.3176 \$0.3123 \$0.3126	Oct-19 Nov-19 Dec-19 Jan-20	2,031,690 1,869,870 1,717,560 1,607,490	\$503.43 \$537.63 \$375.54 \$355.93	\$0.2478 \$0.2875 \$0.2186 \$0.2214
Oct-19 Nov-19 Dec-19 Jan-20	8,094,200 8,378,700 9,094,300 4,578,018 2,998,882	\$2,570.91 \$2,616.82 \$2,842.74 \$1,298.24 \$717.42	\$0.3176 \$0.3123 \$0.3126 \$0.2836 \$0.2392	Oct-19 Nov-19 Dec-19 Jan-20 Feb-20	2,031,690 1,869,870 1,717,560 1,607,490 1,490,560	\$503.43 \$537.63 \$375.54 \$355.93 \$307.23	\$0.2478 \$0.2875 \$0.2186 \$0.2214 \$0.2061
Oct-19 Nov-19 Dec-19 Jan-20 Feb-20 Mar-20	8,094,200 8,378,700 9,094,300 4,578,018 2,998,882 3,716,000	\$2,570.91 \$2,616.82 \$2,842.74 \$1,298.24 \$717.42 \$1,028.75	\$0.3176 \$0.3123 \$0.3126 \$0.2836 \$0.2392 \$0.2768	Oct-19 Nov-19 Dec-19 Jan-20 Feb-20 Mar-20	2,031,690 1,869,870 1,717,560 1,607,490 1,490,560 1,618,160	\$503.43 \$537.63 \$375.54 \$355.93 \$307.23 \$382.86	\$0.2478 \$0.2875 \$0.2186 \$0.2214 \$0.2061 \$0.2366
Oct-19 Nov-19 Dec-19 Jan-20 Feb-20	8,094,200 8,378,700 9,094,300 4,578,018 2,998,882	\$2,570.91 \$2,616.82 \$2,842.74 \$1,298.24 \$717.42	\$0.3176 \$0.3123 \$0.3126 \$0.2836 \$0.2392 \$0.2768 \$0.2646	Oct-19 Nov-19 Dec-19 Jan-20 Feb-20 Mar-20 Apr-20	2,031,690 1,869,870 1,717,560 1,607,490 1,490,560 1,618,160 1,619,360	\$503.43 \$537.63 \$375.54 \$355.93 \$307.23 \$382.86 \$358.27	\$0.2478 \$0.2875 \$0.2186 \$0.2214 \$0.2061 \$0.2366 \$0.2212
Oct-19 Nov-19 Dec-19 Jan-20 Feb-20 Mar-20 Apr-20	8,094,200 8,378,700 9,094,300 4,578,018 2,998,882 3,716,000 3,964,000 3,644,000	\$2,570.91 \$2,616.82 \$2,842.74 \$1,298.24 \$717.42 \$1,028.75 \$1,048.75 \$996.58	\$0.3176 \$0.3123 \$0.3126 \$0.2836 \$0.2392 \$0.2768 \$0.2646 \$0.2735	Oct-19 Nov-19 Dec-19 Jan-20 Feb-20 Mar-20 Apr-20 May-20	2,031,690 1,869,870 1,717,560 1,607,490 1,490,560 1,618,160 1,619,360 1,864,900	\$503.43 \$537.63 \$375.54 \$355.93 \$307.23 \$382.86 \$358.27 \$412.64	\$0.2478 \$0.2875 \$0.2186 \$0.2214 \$0.2061 \$0.2366 \$0.2212 \$0.2213
Oct-19 Nov-19 Dec-19 Jan-20 Feb-20 Mar-20 Apr-20 May-20	8,094,200 8,378,700 9,094,300 4,578,018 2,998,882 3,716,000 3,964,000 3,644,000 3,158,000	\$2,570.91 \$2,616.82 \$2,842.74 \$1,298.24 \$717.42 \$1,028.75 \$1,048.75 \$996.58 \$864.51	\$0.3176 \$0.3123 \$0.3126 \$0.2836 \$0.2392 \$0.2768 \$0.2646 \$0.2735 \$0.2738	Oct-19 Nov-19 Dec-19 Jan-20 Feb-20 Mar-20 Apr-20 May-20 Jun-20	2,031,690 1,869,870 1,717,560 1,607,490 1,490,560 1,618,160 1,619,360 1,864,900 2,519,650	\$503.43 \$537.63 \$375.54 \$355.93 \$307.23 \$382.86 \$358.27 \$412.64 \$560.52	\$0.2478 \$0.2875 \$0.2186 \$0.2214 \$0.2061 \$0.2366 \$0.2212 \$0.2213 \$0.2225
Oct-19 Nov-19 Dec-19 Jan-20 Feb-20 Mar-20 Apr-20 May-20 Jun-20	8,094,200 8,378,700 9,094,300 4,578,018 2,998,882 3,716,000 3,964,000 3,644,000	\$2,570.91 \$2,616.82 \$2,842.74 \$1,298.24 \$717.42 \$1,028.75 \$1,048.75 \$996.58 \$864.51 \$1,378.83	\$0.3176 \$0.3123 \$0.3126 \$0.2836 \$0.2392 \$0.2768 \$0.2646 \$0.2735	Oct-19 Nov-19 Dec-19 Jan-20 Feb-20 Mar-20 Apr-20 May-20 Jun-20 Jul-20	2,031,690 1,869,870 1,717,560 1,607,490 1,490,560 1,618,160 1,619,360 1,864,900 2,519,650 1,744,010	\$503.43 \$537.63 \$375.54 \$355.93 \$307.23 \$382.86 \$358.27 \$412.64 \$560.52 \$406.72	\$0.2478 \$0.2875 \$0.2186 \$0.2214 \$0.2061 \$0.2366 \$0.2212 \$0.2213 \$0.2225 \$0.2332
Oct-19 Nov-19 Dec-19 Jan-20 Feb-20 Mar-20 Apr-20 May-20 Jun-20 Jul-20	8,094,200 8,378,700 9,094,300 4,578,018 2,998,882 3,716,000 3,964,000 3,644,000 4,308,000	\$2,570.91 \$2,616.82 \$2,842.74 \$1,298.24 \$717.42 \$1,028.75 \$1,048.75 \$996.58 \$864.51 \$1,378.83 \$1,284.67	\$0.3176 \$0.3123 \$0.3126 \$0.2836 \$0.2392 \$0.2768 \$0.2646 \$0.2735 \$0.2738 \$0.3201 \$0.3161	Oct-19 Nov-19 Dec-19 Jan-20 Feb-20 Mar-20 Apr-20 Jun-20 Jul-20 Aug-20	2,031,690 1,869,870 1,717,560 1,607,490 1,490,560 1,618,160 1,619,360 1,864,900 2,519,650 1,744,010 1,711,330	\$503.43 \$537.63 \$375.54 \$355.93 \$307.23 \$382.86 \$358.27 \$412.64 \$560.52 \$406.72 \$420.04	\$0.2478 \$0.2875 \$0.2186 \$0.2214 \$0.2061 \$0.2366 \$0.2212 \$0.2213 \$0.2225 \$0.2332 \$0.2454
Oct-19 Nov-19 Dec-19 Jan-20 Feb-20 Mar-20 Apr-20 Jun-20 Jul-20 Aug-20	8,094,200 8,378,700 9,094,300 4,578,018 2,998,882 3,716,000 3,964,000 3,644,000 4,308,000 4,064,000	\$2,570.91 \$2,616.82 \$2,842.74 \$1,298.24 \$717.42 \$1,028.75 \$1,048.75 \$996.58 \$864.51 \$1,378.83	\$0.3176 \$0.3123 \$0.3126 \$0.2836 \$0.2392 \$0.2768 \$0.2646 \$0.2735 \$0.2738 \$0.3201	Oct-19 Nov-19 Dec-19 Jan-20 Feb-20 Mar-20 Apr-20 May-20 Jun-20 Jul-20	2,031,690 1,869,870 1,717,560 1,607,490 1,490,560 1,618,160 1,619,360 1,864,900 2,519,650 1,744,010 1,711,330	\$503.43 \$537.63 \$375.54 \$355.93 \$307.23 \$382.86 \$358.27 \$412.64 \$560.52 \$406.72 \$420.04 \$0.00	\$0.2478 \$0.2875 \$0.2186 \$0.2214 \$0.2061 \$0.2366 \$0.2212 \$0.2213 \$0.2225 \$0.2332 \$0.2454 #DIV/0!
Oct-19 Nov-19 Dec-19 Jan-20 Feb-20 Mar-20 Apr-20 Jun-20 Jul-20 Aug-20 Sep-20	8,094,200 8,378,700 9,094,300 4,578,018 2,998,882 3,716,000 3,964,000 3,644,000 4,308,000 4,064,000	\$2,570.91 \$2,616.82 \$2,842.74 \$1,298.24 \$717.42 \$1,028.75 \$1,048.75 \$996.58 \$864.51 \$1,378.83 \$1,284.67 \$0.00	\$0.3176 \$0.3123 \$0.3126 \$0.2836 \$0.2392 \$0.2768 \$0.2646 \$0.2735 \$0.2738 \$0.3201 \$0.3161 #DIV/0!	Oct-19 Nov-19 Dec-19 Jan-20 Feb-20 Mar-20 Apr-20 Jun-20 Jul-20 Aug-20 Sep-20	2,031,690 1,869,870 1,717,560 1,607,490 1,490,560 1,618,160 1,619,360 1,864,900 2,519,650 1,744,010 1,711,330	\$503.43 \$537.63 \$375.54 \$355.93 \$307.23 \$382.86 \$358.27 \$412.64 \$560.52 \$406.72 \$420.04	\$0.2478 \$0.2875 \$0.2186 \$0.2214 \$0.2061 \$0.2366 \$0.2212 \$0.2213 \$0.2225 \$0.2332 \$0.2454
Oct-19 Nov-19 Dec-19 Jan-20 Feb-20 Mar-20 Apr-20 Jun-20 Jul-20 Aug-20 Sep-20	8,094,200 8,378,700 9,094,300 4,578,018 2,998,882 3,716,000 3,964,000 3,644,000 4,308,000 4,064,000	\$2,570.91 \$2,616.82 \$2,842.74 \$1,298.24 \$717.42 \$1,028.75 \$1,048.75 \$996.58 \$864.51 \$1,378.83 \$1,284.67 \$0.00	\$0.3176 \$0.3123 \$0.3126 \$0.2836 \$0.2392 \$0.2768 \$0.2646 \$0.2735 \$0.2738 \$0.3201 \$0.3161 #DIV/0!	Oct-19 Nov-19 Dec-19 Jan-20 Feb-20 Mar-20 Apr-20 Jun-20 Jul-20 Aug-20 Sep-20	2,031,690 1,869,870 1,717,560 1,607,490 1,490,560 1,618,160 1,619,360 1,864,900 2,519,650 1,744,010 1,711,330	\$503.43 \$537.63 \$375.54 \$355.93 \$307.23 \$382.86 \$358.27 \$412.64 \$560.52 \$406.72 \$420.04 \$0.00	\$0.2478 \$0.2875 \$0.2186 \$0.2214 \$0.2061 \$0.2366 \$0.2212 \$0.2213 \$0.2225 \$0.2332 \$0.2454 #DIV/0!
Oct-19 Nov-19 Dec-19 Jan-20 Feb-20 Mar-20 Apr-20 Jun-20 Jul-20 Aug-20 Sep-20	8,094,200 8,378,700 9,094,300 4,578,018 2,998,882 3,716,000 3,964,000 3,158,000 4,308,000 4,064,000 0 55,998,100	\$2,570.91 \$2,616.82 \$2,842.74 \$1,298.24 \$717.42 \$1,028.75 \$1,048.75 \$996.58 \$864.51 \$1,378.83 \$1,284.67 \$0.00 \$16,648.22	\$0.3176 \$0.3123 \$0.3126 \$0.2836 \$0.2392 \$0.2768 \$0.2646 \$0.2735 \$0.2738 \$0.3201 \$0.3161 #DIV/0! \$0.2973	Oct-19 Nov-19 Dec-19 Jan-20 Feb-20 Mar-20 Apr-20 Jun-20 Jul-20 Aug-20 Sep-20 TOTAL	2,031,690 1,869,870 1,717,560 1,607,490 1,490,560 1,618,160 1,619,360 1,864,900 2,519,650 1,744,010 1,711,330 0 19,794,580	\$503.43 \$537.63 \$375.54 \$355.93 \$307.23 \$382.86 \$358.27 \$412.64 \$560.52 \$406.72 \$420.04 \$0.00 \$4,620.81	\$0.2478 \$0.2875 \$0.2186 \$0.2214 \$0.2061 \$0.2366 \$0.2212 \$0.2213 \$0.2225 \$0.2332 \$0.2454 #DIV/0! \$0.2334
Oct-19 Nov-19 Dec-19 Jan-20 Feb-20 Mar-20 Apr-20 Jun-20 Jul-20 Aug-20 Sep-20 TOTAL Agua Dulce	8,094,200 8,378,700 9,094,300 4,578,018 2,998,882 3,716,000 3,964,000 3,644,000 4,308,000 4,064,000 0 55,998,100 Actual	\$2,570.91 \$2,616.82 \$2,842.74 \$1,298.24 \$717.42 \$1,028.75 \$1,048.75 \$996.58 \$864.51 \$1,378.83 \$1,284.67 \$0.00 \$16,648.22 Net Rev	\$0.3176 \$0.3123 \$0.3126 \$0.2836 \$0.2392 \$0.2768 \$0.2646 \$0.2735 \$0.2738 \$0.3201 \$0.3161 #DIV/0! \$0.2973	Oct-19 Nov-19 Dec-19 Jan-20 Feb-20 Mar-20 Apr-20 Jun-20 Jul-20 Aug-20 Sep-20 TOTAL	2,031,690 1,869,870 1,717,560 1,607,490 1,490,560 1,618,160 1,619,360 1,864,900 2,519,650 1,744,010 1,711,330 0 19,794,580 Actual 54,839,100	\$503.43 \$537.63 \$375.54 \$355.93 \$307.23 \$382.86 \$358.27 \$412.64 \$560.52 \$406.72 \$420.04 \$0.00 \$4,620.81	\$0.2478 \$0.2875 \$0.2186 \$0.2214 \$0.2061 \$0.2366 \$0.2212 \$0.2213 \$0.2225 \$0.2332 \$0.2454 #DIV/0! \$0.2334 Per 1000g \$0.2900
Oct-19 Nov-19 Dec-19 Jan-20 Feb-20 Mar-20 Apr-20 Jun-20 Jul-20 Aug-20 Sep-20 TOTAL Agua Dulce Oct-19	8,094,200 8,378,700 9,094,300 4,578,018 2,998,882 3,716,000 3,964,000 3,158,000 4,308,000 4,064,000 0 55,998,100 Actual 2,308,410	\$2,570.91 \$2,616.82 \$2,842.74 \$1,298.24 \$717.42 \$1,028.75 \$1,048.75 \$996.58 \$864.51 \$1,378.83 \$1,284.67 \$0.00 \$16,648.22 Net Rev \$572.10	\$0.3176 \$0.3123 \$0.3126 \$0.2836 \$0.2392 \$0.2768 \$0.2646 \$0.2735 \$0.2738 \$0.3201 \$0.3161 #DIV/0! \$0.2973 Per 1000g \$0.2478	Oct-19 Nov-19 Dec-19 Jan-20 Feb-20 Mar-20 Apr-20 Jun-20 Jul-20 Aug-20 Sep-20 TOTAL All Customers Oct-19	2,031,690 1,869,870 1,717,560 1,607,490 1,490,560 1,618,160 1,619,360 1,864,900 2,519,650 1,744,010 1,711,330 0 19,794,580 Actual	\$503.43 \$537.63 \$375.54 \$355.93 \$307.23 \$382.86 \$358.27 \$412.64 \$560.52 \$406.72 \$420.04 \$0.00 \$4,620.81 Net Rev \$15,902.95	\$0.2478 \$0.2875 \$0.2186 \$0.2214 \$0.2061 \$0.2366 \$0.2212 \$0.2225 \$0.2232 \$0.2454 #DIV/0! \$0.2334 Per 1000g \$0.2900 \$0.2768
Oct-19 Nov-19 Dec-19 Jan-20 Feb-20 Mar-20 Apr-20 Jun-20 Jul-20 Aug-20 Sep-20 TOTAL Agua Dulce Oct-19 Nov-19	8,094,200 8,378,700 9,094,300 4,578,018 2,998,882 3,716,000 3,964,000 3,158,000 4,308,000 4,064,000 0 55,998,100 Actual 2,308,410 2,045,790	\$2,570.91 \$2,616.82 \$2,842.74 \$1,298.24 \$717.42 \$1,028.75 \$1,048.75 \$996.58 \$864.51 \$1,378.83 \$1,284.67 \$0.00 \$16,648.22 Net Rev \$572.10 \$576.49	\$0.3176 \$0.3123 \$0.3126 \$0.2836 \$0.2392 \$0.2768 \$0.2646 \$0.2735 \$0.2738 \$0.3201 \$0.3161 #DIV/0! \$0.2973 Per 1000g \$0.2478 \$0.2818	Oct-19 Nov-19 Dec-19 Jan-20 Feb-20 Mar-20 Apr-20 Jun-20 Jun-20 Jul-20 Aug-20 Sep-20 TOTAL All Customers Oct-19 Nov-19	2,031,690 1,869,870 1,717,560 1,607,490 1,490,560 1,618,160 1,619,360 1,864,900 2,519,650 1,744,010 1,711,330 0 19,794,580 Actual 54,839,100 43,777,290	\$503.43 \$537.63 \$375.54 \$355.93 \$307.23 \$382.86 \$358.27 \$412.64 \$560.52 \$406.72 \$420.04 \$0.00 \$4,620.81 Net Rev \$15,902.95 \$12,117.10	\$0.2478 \$0.2875 \$0.2186 \$0.2214 \$0.2061 \$0.2366 \$0.2212 \$0.2213 \$0.2225 \$0.2332 \$0.2454 #DIV/0! \$0.2334 Per 1000g \$0.2900 \$0.2768 \$0.2574
Oct-19 Nov-19 Dec-19 Jan-20 Feb-20 Mar-20 Apr-20 Jun-20 Jul-20 Aug-20 Sep-20 TOTAL Agua Dulce Oct-19 Nov-19 Dec-19	8,094,200 8,378,700 9,094,300 4,578,018 2,998,882 3,716,000 3,964,000 3,158,000 4,308,000 4,064,000 0 55,998,100 Actual 2,308,410 2,045,790 1,917,250	\$2,570.91 \$2,616.82 \$2,842.74 \$1,298.24 \$717.42 \$1,028.75 \$1,048.75 \$996.58 \$864.51 \$1,378.83 \$1,284.67 \$0.00 \$16,648.22 Net Rev \$572.10 \$576.49 \$400.79	\$0.3176 \$0.3123 \$0.3126 \$0.2836 \$0.2392 \$0.2768 \$0.2646 \$0.2735 \$0.2738 \$0.3201 \$0.3161 #DIV/0! \$0.2973 Per 1000g \$0.2478 \$0.2818 \$0.2090	Oct-19 Nov-19 Dec-19 Jan-20 Feb-20 Mar-20 Apr-20 May-20 Jun-20 Jul-20 Aug-20 Sep-20 TOTAL All Customers Oct-19 Nov-19 Dec-19 Jan-20	2,031,690 1,869,870 1,717,560 1,607,490 1,490,560 1,618,160 1,619,360 1,864,900 2,519,650 1,744,010 1,711,330 0 19,794,580 Actual 54,839,100 43,777,290 44,494,550 35,720,968	\$503.43 \$537.63 \$375.54 \$355.93 \$307.23 \$382.86 \$358.27 \$412.64 \$560.52 \$406.72 \$420.04 \$0.00 \$4,620.81 Net Rev \$15,902.95 \$12,117.10 \$11,452.55 \$8,235.28	\$0.2478 \$0.2875 \$0.2186 \$0.2214 \$0.2061 \$0.2366 \$0.2212 \$0.2213 \$0.2225 \$0.2332 \$0.2454 #DIV/0I \$0.2334 Per 1000g \$0.2900 \$0.2768 \$0.2574 \$0.2305
Oct-19 Nov-19 Dec-19 Jan-20 Feb-20 Mar-20 Apr-20 Jun-20 Jul-20 Aug-20 Sep-20 TOTAL Agua Dulce Oct-19 Nov-19 Dec-19 Jan-20	8,094,200 8,378,700 9,094,300 4,578,018 2,998,882 3,716,000 3,964,000 3,158,000 4,308,000 4,064,000 0 55,998,100 Actual 2,308,410 2,045,790 1,917,250 1,822,250	\$2,570.91 \$2,616.82 \$2,842.74 \$1,298.24 \$717.42 \$1,028.75 \$1,048.75 \$996.58 \$864.51 \$1,378.83 \$1,284.67 \$0.00 \$16,648.22 Net Rev \$572.10 \$576.49 \$400.79 \$413.58	\$0.3176 \$0.3123 \$0.3126 \$0.2836 \$0.2392 \$0.2768 \$0.2646 \$0.2735 \$0.2738 \$0.3201 \$0.3161 #DIV/0! \$0.2973 Per 1000g \$0.2478 \$0.2818 \$0.2090 \$0.2270	Oct-19 Nov-19 Dec-19 Jan-20 Feb-20 Mar-20 Apr-20 May-20 Jun-20 Jul-20 Aug-20 Sep-20 TOTAL All Customers Oct-19 Nov-19 Dec-19	2,031,690 1,869,870 1,717,560 1,607,490 1,490,560 1,618,160 1,619,360 1,864,900 2,519,650 1,744,010 1,711,330 0 19,794,580 Actual 54,839,100 43,777,290 44,494,550 35,720,968 35,107,392	\$503.43 \$537.63 \$375.54 \$355.93 \$307.23 \$382.86 \$358.27 \$412.64 \$560.52 \$406.72 \$420.04 \$0.00 \$4,620.81 Net Rev \$15,902.95 \$12,117.10 \$11,452.55 \$8,235.28 \$8,322.08	\$0.2478 \$0.2875 \$0.2186 \$0.2214 \$0.2061 \$0.2366 \$0.2212 \$0.2213 \$0.2225 \$0.2332 \$0.2454 #DIV/0I \$0.2334 Per 1000g \$0.2900 \$0.2768 \$0.2574 \$0.2305 \$0.2370
Oct-19 Nov-19 Dec-19 Jan-20 Feb-20 Mar-20 Apr-20 Jun-20 Jul-20 Aug-20 Sep-20 TOTAL Agua Dulce Oct-19 Nov-19 Dec-19 Jan-20 Feb-20	8,094,200 8,378,700 9,094,300 4,578,018 2,998,882 3,716,000 3,964,000 4,308,000 4,064,000 0 55,998,100 Actual 2,308,410 2,045,790 1,917,250 1,822,250 1,775,390	\$2,570.91 \$2,616.82 \$2,842.74 \$1,298.24 \$717.42 \$1,028.75 \$1,048.75 \$996.58 \$864.51 \$1,378.83 \$1,284.67 \$0.00 \$16,648.22 Net Rev \$572.10 \$576.49 \$400.79 \$413.58 \$366.65	\$0.3176 \$0.3123 \$0.3126 \$0.2836 \$0.2392 \$0.2768 \$0.2646 \$0.2735 \$0.3201 \$0.3161 #DIV/0! \$0.2973 Per 1000g \$0.2478 \$0.2818 \$0.2090 \$0.2270 \$0.2065	Oct-19 Nov-19 Dec-19 Jan-20 Feb-20 Mar-20 Apr-20 May-20 Jul-20 Aug-20 Sep-20 TOTAL All Customers Oct-19 Nov-19 Dec-19 Jan-20 Feb-20 Mar-20	2,031,690 1,869,870 1,717,560 1,607,490 1,490,560 1,618,160 1,619,360 1,864,900 2,519,650 1,744,010 1,711,330 0 19,794,580 Actual 54,839,100 43,777,290 44,494,550 35,720,968 35,107,392 42,226,120	\$503.43 \$537.63 \$375.54 \$355.93 \$307.23 \$382.86 \$358.27 \$412.64 \$560.52 \$406.72 \$420.04 \$0.00 \$4,620.81 Net Rev \$15,902.95 \$12,117.10 \$11,452.55 \$8,235.28 \$8,322.08 \$11,145.13	\$0.2478 \$0.2875 \$0.2186 \$0.2214 \$0.2061 \$0.2366 \$0.2212 \$0.2213 \$0.2225 \$0.2332 \$0.2454 #DIV/0I \$0.2334 Per 1000g \$0.2900 \$0.2768 \$0.2574 \$0.2305 \$0.2370 \$0.2639
Oct-19 Nov-19 Dec-19 Jan-20 Feb-20 Mar-20 Apr-20 Jun-20 Jul-20 Aug-20 Sep-20 TOTAL Agua Dulce Oct-19 Nov-19 Dec-19 Jan-20 Feb-20 Mar-20	8,094,200 8,378,700 9,094,300 4,578,018 2,998,882 3,716,000 3,964,000 4,308,000 4,308,000 4,064,000 0 55,998,100 Actual 2,308,410 2,045,790 1,917,250 1,822,250 1,775,390 2,040,240	\$2,570.91 \$2,616.82 \$2,842.74 \$1,298.24 \$717.42 \$1,028.75 \$1,048.75 \$996.58 \$864.51 \$1,378.83 \$1,284.67 \$0.00 \$16,648.22 Net Rev \$572.10 \$576.49 \$400.79 \$413.58 \$366.65 \$474.00	\$0.3176 \$0.3123 \$0.3126 \$0.2836 \$0.2392 \$0.2768 \$0.2646 \$0.2735 \$0.2738 \$0.3201 \$0.3161 #DIV/0! \$0.2973 Per 1000g \$0.2478 \$0.2818 \$0.2090 \$0.2270 \$0.2270 \$0.2065 \$0.2323	Oct-19 Nov-19 Dec-19 Jan-20 Feb-20 Mar-20 Apr-20 May-20 Jul-20 Aug-20 Sep-20 TOTAL All Customers Oct-19 Nov-19 Dec-19 Jan-20 Feb-20 Mar-20 Apr-20	2,031,690 1,869,870 1,717,560 1,607,490 1,490,560 1,618,160 1,619,360 1,864,900 2,519,650 1,744,010 1,711,330 0 19,794,580 Actual 54,839,100 43,777,290 44,494,550 35,720,968 35,107,392 42,226,120 46,395,570	\$503.43 \$537.63 \$375.54 \$355.93 \$307.23 \$382.86 \$358.27 \$412.64 \$560.52 \$406.72 \$420.04 \$0.00 \$4,620.81 Net Rev \$15,902.95 \$12,117.10 \$11,452.55 \$8,235.28 \$8,322.08 \$11,145.13 \$12,090.20	\$0.2478 \$0.2875 \$0.214 \$0.2061 \$0.2366 \$0.2212 \$0.2213 \$0.2225 \$0.2332 \$0.2454 #DIV/0! \$0.2334 Per 1000g \$0.2900 \$0.2768 \$0.2574 \$0.2305 \$0.2370 \$0.2639 \$0.2606
Oct-19 Nov-19 Dec-19 Jan-20 Feb-20 Mar-20 Apr-20 Jun-20 Jul-20 Aug-20 Sep-20 TOTAL Agua Dulce Oct-19 Nov-19 Dec-19 Jan-20 Feb-20 Mar-20 Apr-20	8,094,200 8,378,700 9,094,300 4,578,018 2,998,882 3,716,000 3,964,000 3,158,000 4,308,000 4,064,000 0 55,998,100 Actual 2,308,410 2,045,790 1,917,250 1,822,250 1,775,390 2,040,240 2,075,080 2,458,200	\$2,570.91 \$2,616.82 \$2,842.74 \$1,298.24 \$717.42 \$1,028.75 \$1,048.75 \$996.58 \$864.51 \$1,378.83 \$1,284.67 \$0.00 \$16,648.22 Net Rev \$572.10 \$576.49 \$400.79 \$413.58 \$366.65 \$474.00 \$479.14 \$625.68	\$0.3176 \$0.3123 \$0.3126 \$0.2836 \$0.2392 \$0.2768 \$0.2646 \$0.2735 \$0.2738 \$0.3201 \$0.3161 #DIV/0! \$0.2973 Per 1000g \$0.2478 \$0.2818 \$0.2090 \$0.2270 \$0.2270 \$0.2323 \$0.2309 \$0.2545	Oct-19 Nov-19 Dec-19 Jan-20 Feb-20 Mar-20 Apr-20 May-20 Jun-20 Jul-20 Aug-20 Sep-20 TOTAL All Customers Oct-19 Nov-19 Dec-19 Jan-20 Feb-20 Mar-20 Apr-20 May-20 May-20	2,031,690 1,869,870 1,717,560 1,607,490 1,490,560 1,618,160 1,619,360 1,864,900 2,519,650 1,744,010 1,711,330 0 19,794,580 Actual 54,839,100 43,777,290 44,494,550 35,720,968 35,107,392 42,226,120 46,395,570 47,440,420	\$503.43 \$537.63 \$375.54 \$355.93 \$307.23 \$382.86 \$358.27 \$412.64 \$560.52 \$406.72 \$420.04 \$0.00 \$4,620.81 Net Rev \$15,902.95 \$12,117.10 \$11,452.55 \$8,235.28 \$8,322.08 \$11,145.13 \$12,090.20 \$12,304.06	\$0.2478 \$0.2875 \$0.2186 \$0.2214 \$0.2061 \$0.2366 \$0.2212 \$0.2225 \$0.2332 \$0.2454 #DIV/0! \$0.2334 Per 1000g \$0.2900 \$0.2768 \$0.2574 \$0.2305 \$0.2639 \$0.2606 \$0.2594
Oct-19 Nov-19 Dec-19 Jan-20 Feb-20 Mar-20 Apr-20 Jul-20 Jul-20 Aug-20 Sep-20 TOTAL Agua Dulce Oct-19 Nov-19 Dec-19 Jan-20 Feb-20 Mar-20 Apr-20 May-20	8,094,200 8,378,700 9,094,300 4,578,018 2,998,882 3,716,000 3,964,000 3,158,000 4,308,000 4,064,000 0 55,998,100 Actual 2,308,410 2,045,790 1,917,250 1,822,250 1,775,390 2,040,240 2,075,080 2,458,200 2,018,910	\$2,570.91 \$2,616.82 \$2,842.74 \$1,298.24 \$717.42 \$1,028.75 \$1,048.75 \$996.58 \$864.51 \$1,378.83 \$1,284.67 \$0.00 \$16,648.22 Net Rev \$572.10 \$576.49 \$400.79 \$413.58 \$366.65 \$474.00 \$479.14 \$625.68 \$491.61	\$0.3176 \$0.3123 \$0.3126 \$0.2836 \$0.2392 \$0.2768 \$0.2646 \$0.2735 \$0.2738 \$0.3201 \$0.3161 #DIV/0! \$0.2973 Per 1000g \$0.2478 \$0.2818 \$0.2090 \$0.2270 \$0.2270 \$0.2323 \$0.2309 \$0.2545 \$0.2435	Oct-19 Nov-19 Dec-19 Jan-20 Feb-20 Mar-20 Apr-20 May-20 Jun-20 Jul-20 Aug-20 Sep-20 TOTAL All Customers Oct-19 Nov-19 Dec-19 Jan-20 Feb-20 Mar-20 Apr-20 May-20 Jun-20 Jun-20 Jun-20 Jun-20	2,031,690 1,869,870 1,717,560 1,607,490 1,490,560 1,618,160 1,619,360 1,864,900 2,519,650 1,744,010 1,711,330 0 19,794,580 Actual 54,839,100 43,777,290 44,494,550 35,720,968 35,107,392 42,226,120 46,395,570 47,440,420 44,686,430	\$503.43 \$537.63 \$375.54 \$355.93 \$307.23 \$382.86 \$358.27 \$412.64 \$560.52 \$406.72 \$420.04 \$0.00 \$4,620.81 Net Rev \$15,902.95 \$12,117.10 \$11,452.55 \$8,235.28 \$8,322.08 \$11,145.13 \$12,090.20 \$12,304.06 \$12,164.80	\$0.2478 \$0.2875 \$0.2186 \$0.2214 \$0.2061 \$0.2366 \$0.2212 \$0.2213 \$0.2225 \$0.2332 \$0.2454 #DIV/0! \$0.2334 Per 1000g \$0.2900 \$0.2768 \$0.2574 \$0.2305 \$0.2639 \$0.2606 \$0.2594 \$0.2722
Oct-19 Nov-19 Dec-19 Jan-20 Feb-20 Mar-20 Apr-20 Jul-20 Jul-20 Aug-20 Sep-20 TOTAL Agua Dulce Oct-19 Nov-19 Dec-19 Jan-20 Feb-20 Mar-20 Apr-20 Jul-20 Jul-20 Jul-20 Jul-20 Jul-20	8,094,200 8,378,700 9,094,300 4,578,018 2,998,882 3,716,000 3,964,000 3,158,000 4,308,000 4,064,000 0 55,998,100 Actual 2,308,410 2,045,790 1,917,250 1,822,250 1,775,390 2,040,240 2,075,080 2,458,200 2,018,910 2,392,160	\$2,570.91 \$2,616.82 \$2,842.74 \$1,298.24 \$717.42 \$1,028.75 \$1,048.75 \$996.58 \$864.51 \$1,378.83 \$1,284.67 \$0.00 \$16,648.22 Net Rev \$572.10 \$576.49 \$400.79 \$413.58 \$366.65 \$474.00 \$479.14 \$625.68 \$491.61 \$620.15	\$0.3176 \$0.3123 \$0.3126 \$0.2836 \$0.2392 \$0.2768 \$0.2646 \$0.2735 \$0.2738 \$0.3201 \$0.3161 #DIV/0! \$0.2973 Per 1000g \$0.2478 \$0.2818 \$0.2090 \$0.2270 \$0.2270 \$0.2323 \$0.2309 \$0.2545 \$0.2592	Oct-19 Nov-19 Dec-19 Jan-20 Feb-20 Mar-20 Apr-20 May-20 Jun-20 Jul-20 Aug-20 Sep-20 TOTAL All Customers Oct-19 Nov-19 Dec-19 Jan-20 Feb-20 Mar-20 Apr-20 Jul-20 Jul-20 Jul-20 Jul-20	2,031,690 1,869,870 1,717,560 1,607,490 1,490,560 1,618,160 1,619,360 1,864,900 2,519,650 1,744,010 1,711,330 0 19,794,580 Actual 54,839,100 43,777,290 44,494,550 35,720,968 35,107,392 42,226,120 46,395,570 47,440,420 44,686,430 50,659,030	\$503.43 \$537.63 \$375.54 \$355.93 \$307.23 \$382.86 \$358.27 \$412.64 \$560.52 \$406.72 \$420.04 \$0.00 \$4,620.81 Net Rev \$15,902.95 \$12,117.10 \$11,452.55 \$8,235.28 \$8,322.08 \$11,145.13 \$12,090.20 \$12,304.06 \$12,164.80 \$14,462.71	\$0.2478 \$0.2875 \$0.2186 \$0.2214 \$0.2061 \$0.2366 \$0.2212 \$0.2213 \$0.2225 \$0.2332 \$0.2454 #DIV/0! \$0.2334 Per 1000g \$0.2900 \$0.2768 \$0.2574 \$0.2305 \$0.2370 \$0.2639 \$0.2694 \$0.2722 \$0.2855
Oct-19 Nov-19 Dec-19 Jan-20 Feb-20 Mar-20 Apr-20 Jun-20 Jul-20 Aug-20 Sep-20 TOTAL Agua Dulce Oct-19 Nov-19 Dec-19 Jan-20 Feb-20 Mar-20 Apr-20 Jul-20 Jul-20 Jul-20 Jul-20 Aug-20	8,094,200 8,378,700 9,094,300 4,578,018 2,998,882 3,716,000 3,964,000 3,158,000 4,308,000 4,064,000 0 55,998,100 Actual 2,308,410 2,045,790 1,917,250 1,822,250 1,775,390 2,040,240 2,075,080 2,458,200 2,018,910	\$2,570.91 \$2,616.82 \$2,842.74 \$1,298.24 \$717.42 \$1,028.75 \$1,048.75 \$996.58 \$864.51 \$1,378.83 \$1,284.67 \$0.00 \$16,648.22 Net Rev \$572.10 \$576.49 \$400.79 \$413.58 \$366.65 \$474.00 \$479.14 \$625.68 \$491.61 \$620.15 \$684.39	\$0.3176 \$0.3123 \$0.3126 \$0.2836 \$0.2392 \$0.2768 \$0.2646 \$0.2735 \$0.2738 \$0.3201 \$0.3161 #DIV/0! \$0.2973 Per 1000g \$0.2478 \$0.2818 \$0.2090 \$0.2270 \$0.2270 \$0.2323 \$0.2309 \$0.2545 \$0.2592 \$0.2754	Oct-19 Nov-19 Dec-19 Jan-20 Feb-20 Mar-20 Apr-20 May-20 Jun-20 Aug-20 Sep-20 TOTAL All Customers Oct-19 Nov-19 Dec-19 Jan-20 Feb-20 Mar-20 Apr-20 Apr-20 Jun-20 Jun-20 Jun-20 Jun-20 Jun-20 Jun-20 Aug-20	2,031,690 1,869,870 1,717,560 1,607,490 1,490,560 1,618,160 1,619,360 1,864,900 2,519,650 1,744,010 1,711,330 0 19,794,580 Actual 54,839,100 43,777,290 44,494,550 35,720,968 35,107,392 42,226,120 46,395,570 47,440,420 44,686,430	\$503.43 \$537.63 \$375.54 \$355.93 \$307.23 \$382.86 \$358.27 \$412.64 \$560.52 \$406.72 \$420.04 \$0.00 \$4,620.81 Net Rev \$15,902.95 \$12,117.10 \$11,452.55 \$8,235.28 \$8,322.08 \$11,145.13 \$12,090.20 \$12,304.06 \$12,164.80 \$14,462.71 \$17,840.58	\$0.2478 \$0.2875 \$0.2186 \$0.2214 \$0.2061 \$0.2366 \$0.2212 \$0.2213 \$0.2225 \$0.2332 \$0.2454 #DIV/0I \$0.2334 Per 1000g \$0.2900 \$0.2768 \$0.2574 \$0.2305 \$0.2370 \$0.2639 \$0.2606 \$0.2722 \$0.2855 \$0.3132
Oct-19 Nov-19 Dec-19 Jan-20 Feb-20 Mar-20 Apr-20 Jul-20 Jul-20 Aug-20 Sep-20 TOTAL Agua Dulce Oct-19 Nov-19 Dec-19 Jan-20 Feb-20 Mar-20 Apr-20 Jul-20 Jul-20 Jul-20 Jul-20 Jul-20	8,094,200 8,378,700 9,094,300 4,578,018 2,998,882 3,716,000 3,964,000 3,158,000 4,308,000 4,064,000 0 55,998,100 Actual 2,308,410 2,045,790 1,917,250 1,822,250 1,775,390 2,040,240 2,075,080 2,458,200 2,018,910 2,392,160 2,485,340	\$2,570.91 \$2,616.82 \$2,842.74 \$1,298.24 \$717.42 \$1,028.75 \$1,048.75 \$996.58 \$864.51 \$1,378.83 \$1,284.67 \$0.00 \$16,648.22 Net Rev \$572.10 \$576.49 \$400.79 \$413.58 \$366.65 \$474.00 \$479.14 \$625.68 \$491.61 \$620.15	\$0.3176 \$0.3123 \$0.3126 \$0.2836 \$0.2392 \$0.2768 \$0.2646 \$0.2735 \$0.2738 \$0.3201 \$0.3161 #DIV/0! \$0.2973 Per 1000g \$0.2478 \$0.2818 \$0.2090 \$0.2270 \$0.2270 \$0.2323 \$0.2309 \$0.2545 \$0.2592	Oct-19 Nov-19 Dec-19 Jan-20 Feb-20 Mar-20 Apr-20 May-20 Jun-20 Jul-20 Aug-20 Sep-20 TOTAL All Customers Oct-19 Nov-19 Dec-19 Jan-20 Feb-20 Mar-20 Apr-20 Jul-20 Jul-20 Jul-20 Jul-20	2,031,690 1,869,870 1,717,560 1,607,490 1,490,560 1,618,160 1,619,360 1,864,900 2,519,650 1,744,010 1,711,330 0 19,794,580 Actual 54,839,100 43,777,290 44,494,550 35,720,968 35,107,392 42,226,120 46,395,570 47,440,420 44,686,430 50,659,030 56,963,160	\$503.43 \$537.63 \$375.54 \$355.93 \$307.23 \$382.86 \$358.27 \$412.64 \$560.52 \$406.72 \$420.04 \$0.00 \$4,620.81 Net Rev \$15,902.95 \$12,117.10 \$11,452.55 \$8,235.28 \$8,322.08 \$11,145.13 \$12,090.20 \$12,304.06 \$12,164.80 \$14,462.71 \$17,840.58 \$0.00	\$0.2478 \$0.2875 \$0.2186 \$0.2214 \$0.2061 \$0.2366 \$0.2212 \$0.2213 \$0.2225 \$0.2332 \$0.2454 #DIV/0I \$0.2334 Per 1000g \$0.2900 \$0.2768 \$0.2574 \$0.2305 \$0.2574 \$0.2305 \$0.2606 \$0.2594 \$0.2722 \$0.2855 \$0.3132

INTER-OFFICE MEMO

TO: Carola G. Serrato, Executive Director

FROM: Dony Cantu

DATE: September 24, 2020

RE: Maintenance & Technical Report

During the week of September 1, 2020, the following work was completed.

• Exercised generators, downloaded GPS reports and performed line locates.

- Collected/Monitored NAP samples.
- Took daily residuals for the Driscoll Booster Station. (Booster Station, CR 16 & KI MR)
- Held a Safety Meeting.
- Bac-T / Third Coast samples collected.
- Unit 1 replaced tires
- Global Meter came to buy old WSC meters.
- Check on construction of new Banquete PS.
- CL2/LAS for Central checked on MOV.
- Ordered supplies from Hach for residual/CL17 Buffers.
- Performed daily service order.
- Located valves CR70 & Hwy 77.
- Flushed RWSC/NWSC.
- Read NWSC retail meters
- Ordered new locks for STWA.

During the week of September 8, 2020, the following work was completed.

- Exercised generators, downloaded GPS reports and performed line locates.
- Collected/Monitored NAP samples.
- Took daily residuals for the Driscoll Booster Station. (Booster Station, CR 16 & KI MR)
- Held a Safety Meeting.
- Field verifies/Customer Service Inspections/meter installs
- Read RWSC retail meters.
- Central air compressor problem had to adjust our pressure level.
- Mowed office and cleaned up area.
- EPA cyanotoxin samples and Bac-T samples collected.
- Worked on MOV/SCADA on Agua Dulce.
- Worked on SCADA at Bishop East.
- New meter taps/ Finished Remote reads for NWSC.

- Re-reads for NWSC and RWSC retail meters.
- Ordered new MOV for Agua Dulce.

During the week of September 14, 2020, the following work was completed.

- Exercised generators, downloaded GPS reports and performed line locates.
- Collected/Monitored NAP samples.
- Took daily residuals for the Driscoll Booster Station. (Booster Station, CR 16 & KI MR)
- Held a Safety Meeting.
- Field verified and performed Customer Service Inspections, meter installs/taps.
- Troubleshoot Bishop East MOV, working on program with David Counts.
- MOV in Agua Dulce running new wire with Hoelscher Electric.
- Changed-out SCADA cards and tested fuses MOV/SCADA Bishop E.
- Lock-out for RWSC.
- Fixed poly leak in RWSC.
- Order new PMI meters for NWSC.
- Ordered CL17/Buffer solution from Hach.
- Installed new grounds on all SCADA radios for STWA.

During the week of September 21, 2020, the following work was completed.

- Exercised generators, downloaded GPS reports and performed line locates.
- Collected/Monitored NAP samples.
- Took daily residuals for the Driscoll Booster Station, (Booster Station, CR 16 & KI MR)
- Held a Safety Meeting.
- Continued working on Bishop MOV, ordered new relays.
- Installed new WSC Meter Taps.
- Checked on LAS/CL2 on Booster for 42'.
- Installed new relay at Bishop East for MOV.
- Flushed RWSC and NWSC distribution system.
- Performed Customer Service Inspections and Field verified new service requests.
- Ordered materials for extensions for Robstown Hardware & Bishop Farm Equipment.
- Mercer Controls attended training on CL2/LAS system for RWSC 12" line.

To: Carola G. Serrato, Executive Director

From: Oscar Ortegon, CP Technician

Date: September 24, 2020

Re: CP Update

Since the end of August and beginning of September, installation of anodes and bonds has been affected by wet weather. In addition, the recent theft of the CP trailer, dramatically impacted our ability to work on anode installation.

Therefore, we have been trying to work on CP related tasks and helping the other field personnel as follows:

- Performed maintenance and tested Rectifiers.
- Continued to maintain grass with herbicide around vaults, manholes, test stations and rectifiers along 42" line.
- Got quotes and purchased items stolen with CP trailer which include, welder, air compressor, tool box and accessories. Trailer is on order.
- Trained on DMV-GPS locator with In Depth utility solutions. Oscar
- Purchased custom trailer locks on all trailers @ office. Oscar
- Used GPS locator to get coordinates of manholes, ARV's, vaults, test stations and rectifiers along 42" line.
- Built wire lead holders on temporary CP trailer welder.
- Built rear gate for temporary CP trailer.
- Built vault lid handles for easy access.
- Ordered new padlocks and built lock bars and brackets to tie down vault lids.
- Got quotes on vault ladders from various manufacturers.
- Called in locates on Bus HWY 77 in front of Celanese and CR 14 to repair bonds Corrpro indicated are bad. Coordinating with gas companies in conflict with dig sites to schedule day and time for excavation.

The Treasurer's Report includes additional information that the Board may find helpful in assessing the tasks performed by field personnel. This information is also meant to illustrate the financial relationship between daily work schedules, taps/repairs, routine monitoring, required flushing and other tasks that STWA charges either recurring monthly fees or according to a **Schedule of Fees**. These field duties and administrative/billing services are the costs, including overhead for benefits, equipment, vehicles and fuel, that are recouped in the Special Services Fund. I hope the information clearly shows that every effort is made to fairly charge the WSCs for these services while recouping the proper amounts for STWA. This information should also be helpful when reviewing the agenda items on the time clock and Chapter V subject. CGS

- STWA¹ DAILY FIELD SCHEDULE DATE: 9-8-70

Completed: 1. Master Meters Trouble with sada and Mov at Central a YES NO AquaDulce Full Crew (list) Partial Crew (list) 5 14 Equip(list) Comments: CP SITE PS CL LINES Time (including travel): 7 Hrs. 3/4 Mins ¹ Technicians are required to do work as needed Completed: 2. 47° YES NO Full Crew (list) Partial Crew (list) VED Equip(list) Comments: CP \bigcirc SITE \bigcirc PS \bigcirc CL₂ \bigcirc LINES \bigcirc Time (including travel): $_$ Hrs. $_$ 15 Mins Technicians are required to do work as needed 3. EpA samples - Belongs in Corps - NWSC Full Crew (list) Partial Crew (list) Equip(list) Comments: CP SITE PS CL₂ LINES Time (including travel): 3 Hrs. Ø Mins Technicians are required to do work as needed Trouble shoot Mov and Scada Agua Dulce and central Full Crew (list) Partial Crew (list) Dc Equip(list) Comments: CP—SITE O PS O CL₂ O LINES O Time (including travel): 8 Hrs. Technicians are required to do work as needed Completed: Full Crew (list) Partial Crew (list) V/g Equip(list) Comments: CP SITE PS CL₂ LINES Time (including travel): \checkmark Hrs. \checkmark Mins Technicians are required to do work as needed

USE MORE SHEETS AS NEEDED

SHEET _____ of ____

DATE: 9-8-20 CORPORATION 1 DAILY FIELD SCHEDULE Completed: 1. Route & 2/1 Full Crew (list) Partial Crew (list) VLG //G Equip(list) Comments: Time (including travel): 8 Hrs. Mins NWSC O RWSC O 1 Technicians are required to do work as needed Va 5ncs Whin 2. Echect suda, system of and at Aqua Dalex YES theek Leaks Check power range, and fill tanks Caqua Dack NO Full Crew (list) Partial Crew (list) Re , SN NG Equip(list) Comments: Time (including travel): 7 Hrs. 30 Mins NWSC RWSC R Technicians are required to do work as needed NG 3hrs min DC 8nrs Omin Completed: YES NO Full Crew (list) Partial Crew (list) Equip(list) Comments: Time (including travel): Hrs. Mins NWSC RWSC ¹ Technicians are required to do work as needed Completed: 4. Bact samples Full Crew (list) Partial Crew (list) Kg Equip(list) Comments:___ NWSC O RWSC O Time (including travel): 2 Hrs. & Mins ¹ Technicians are required to do work as needed Completed: 5. Re Read NO Full Crew (list) Partial Crew (list) WG Equip(list) Comments:__ Time (including travel): | Hrs. | Mins NWSC (V) RWSC (V)

See STOA#3 USE MOR V6-NWSC 3Hrs SHEET

¹ Technicians are required to do work as needed

USE MORE SHEETS AS NEEDED

SHEET 1 of 1

	STWA¹ DAILY FIELD SCHEDULE	DATE: _	9-9-	20_
1.	Muster Meter		Comp YES	eleted:
	Full Crew (list) Partial Crew (list) 1) H	_Equip(li <u>s</u>	t) .	<u></u>
1	CP SITE PS CL ₂ LINES Time (including travel): 7 Technicians are required to do work as needed	_ Hrs	3\$	Mins
2,	42 / Keside		YES	oleted: NO
	Full Crew (list) Partial Crew (list) 1/4L N/6			
1	CP SITE PS CL ₂ LINES Time (including travel): 15 Technicians are required to do work as needed NG 16x 30 min	Hrs.	30	Mins
3.	Clobal Meter prohum old Meters			pleted:
	Full Crew (list) Partial Crew (list) JDL	Equip(h	<u>st)</u>	
1	Comments: CP SITE PS CL ₂ LINES Time (including travel): Technicians are required to do work as needed	Hrs.		Mins
4.	Buy lests for trailers at office, Count Meters an	A sell	Com YES	pleted: NO
	Full Crew (list) Partial Crew (list) JDL p, 6	Equip(li	st)	
	Comments: CP SITE PS CL ₂ LINES Time (including travel): 7 Technicians are required to do work as needed	Hrs.	3D	Mins
5,	Affice, Trouble shoot Agua Dulce			pleted:
	Full Crew (list) Partial Crew (list) DC , NA	Equip(li	ist)	
	Comments:			
	CP SITE PS CL ₂ LINES Time (including travel): 8 Technicians are required to do work as needed		P	Mins
=	LIGE MODE CHEETE AC NEEDED			

VG1-8V CORPORATION 1 DAILY FIELD SCHEDULE DATE: 9-9-20 Completed: Master meter YES NO Full Crew (list) Partial Crew (list) H, VLG Equip(list) Comments:____ Time (including travel): Hrs. & Mins NWSC RWSC O ¹ Technicians are required to do work as needed Completed: 2. Route H. YES NO Full Crew (list) Partial Crew (list) Val Equip(list) Comments: NWSC RWSC O Time (including travel): ℓ_{ν} Hrs. 30 Mins Technicians are required to do work as needed Completed: 3. Route 3 NO Full Crew (list) Partial Crew (list) Equip(list) Comments:____ Time (including travel): 6 Hrs. 6 Mins NWSC RWSC R ¹ Technicians are required to do work as needed Completed:

USE MORE SHEETS AS NEEDED

SHEET _____ of _____.

#NG 4hrs -45 UG 8hrs-V

STWA1 DAILY FIELD SCHEDULE

DATE: 9-10-20

1. Master Meters Check Agua Dulce and Central Trouble with movs Y	Completed:
Full Crew (list) Partial Crew (list) 11, NG Equip(list)	
Comments:	
CP SITE PS CL ₂ LINES Time (including travel): 7 Hrs. 3/	ØMins
Technicians are required to do work as needed WG Dnrs 34 Min	·
2. 42"	Completed; 'ES / NO
	Й П
Full Crew (list) Partial Crew (list) // 6, Equip(list)	
Comments:	
CP \bigcirc SITE \bigcirc PS \bigcirc CL ₂ \bigcirc LINES \bigcirc Time (including travel): \bigcirc Hrs. \bigcirc Technicians are required to do work as needed	Ø Mins
3. Courtes Trouble shoot An Coursessor, Hydro Tank, a	Completed:
Full Crew (list) Partial Crew (list) DO 50 Equip(list)	
Comments:	•
CP SITE PS CL ₂ LINES Time (including travel): 7 Hrs. <u>30</u>	Mins
1 Technicians are required to do work as needed DC 8 krs &min NG 9 krs	s 45 min
4	Completed: YES NO
Full Crew (list) Partial Crew (list) Equip(list)	
Comments:	•
CP SITE PS CL ₂ LINES Time (including travel): Hrs. 1 Technicians are required to do work as needed	Mins
5.	Completed: YES NO
5	
Full Crew (list) Partial Crew (list) Equip(list)	
Comments:	
CP SITE PS CL ₂ LINES Time (including travel): Hrs 1 Technicians are required to do work as needed	

USE MORE SHEETS AS NEEDED

SHEET _____ of _____.

16 4hrs -45

CORPORATION 1 DAILY FIELD SCHEDULE

DATE: 9-111-20

							Comp	oleted:
1. Master Meters		.	_	<u></u>			YES	NO
Full Crew (list) Pa		((ist) _	VLG		Equip(lis	t)	
Comments:		Time (ir	ncludi	ng travel):	L	Hrs.	30	_Mins
2. Nags							Com YES	oleted: NO
Full Crew (list) Pa	artial Crew	Ø (1	list) _	VLG X/2	· <u>-</u> -	_Equip(li <u>s</u>	t)	
Comments: Ran out time NWSC RWSC Technicians are required to do work as need		Time (i	ncludi	ing travel):	3	Hrs.	ø.	_Mins
3. Re Reads							Com YES	pleted: NO
Full Crew (iist) P	artial Crew	Ø (1	list) _	VLG,NG		_Equip(lis	st)	
Comments:				ing travel): Zhrs '				
4							Com YES	pleted: NO
Full Crew (list) P	artial Crew	0 (list)_		<u></u>	_Equip(li	st)	
Comments:		Time (i	includ	ing travel):			·	_Mins
5.		-		•	•		Com YES	pleted: NO
Full Crew (list) P	artial Crew	0 (list) _			_Equip(li	st)	
Comments:		Time (i	includ	ling travel):	<u>.</u>	_ Hrs.		_Mins

USE MORE SHEETS AS NEEDED

SHEET ___ | of __ | .

VG-8hr, Vac

PS.	-81

STWA1 DAILY FIELD SCHEDULE

2	STWA' DAILY FIELD SCHEDULE	DATE: _	9-11-8	<u> </u>
1.	Muster Meter & Nepsemphs at Stations		Comp YES	leted:
	Full Crew (list) Partial Crew (list)	Equip(lis	t)	
1	Comments:CP	Hrs	<u>V</u>	Mins
2.	Fmish NAP		YES	oleted:
	Full Crew (list) Partial Crew (list) VAL DH N/6	_Equip(lis	t)	
1	CP SITE PS CL ₂ LINES Time (including travel): 3 Technicians are required to do work as needed	Hrs.	ø.	Mins
3.	Work on Scada for Asia D. 1Bisher East		Comp YES	oleted:
	Full Crew (list) Partial Crew (list) DC	_Equip(lis	st)	
1	Comments:CP O SITE O PS O CL ₂ LINES O Time (including travel): Technicians are required to do work as needed	_ Hrs.	·	_Mins
4.	Help Of crew maint welder, compressed, tool box		Com YES	pleted: NO
	Full Crew (list) Partial Crew (list) 500 0.0	_Equip(li	st)	
	Comments: CP SITE PS CL ₂ LINES Time (including travel): 7 Technicians are required to do work as needed	Hrs.	30	Mins
5	Meet Electrician at Agia Dulce			pleted: NO
	Full Crew (list) Partial Crew (list) DC	Equip(li	ist)	
,	Comments: CP SITE PS CL ₂ LINES Time (including travel): Technicians are required to do work as needed	Hrs.	 	_ Mins

USE MORE SHEETS AS NEEDED

SHEET ____ of ____.

STWA1 DAILY FIELD SCHEDULE

	P5-8V S	STWA1 DAILY FIEL	D SCHEDULE	DATE:	9-11-20
ı.	478				Completed: YES NO
	Full Crew (list)		(list) <u>V</u> (n	Equip(li <u>st</u>)
1	CP SITE PS C Technicians are required to do wor	L ₂ LINES	Time (including travel):	<u></u>	<u>45</u> Mins
2.					Completed: YES NO
	Full Crew (list)	Partial Crew	(list)	Equip(list)
1	Comments: CP SITE PS C Technicians are required to do wor	-	Time (including travel):	Hrs.	 Mins
3.					Completed: YES NO
	Full Crew (list)	Partial Crew	(list)	Equip(li <u>s</u> t)
1	Comments: CP SITE PS C Technicians are required to do wor		Time (including travel):	Hrs.	Mins
4.					Completed; YES NO
	Full Crew (list)				
1	CP SITE PS Comments:	CL ₂ LINES	Time (including travel):	Hrs.	
					Completed: YES NO
	Full Crew (list)				
	Comments: CP SITE PS COMMENT Technicians are required to do wo	CL ₂ CLINES C			

USE MORE SHEETS AS NEEDED

SHEET __ 2 of _ Z __ .

DATE: <u>9-11-20</u> CORPORATION 1 DAILY FIELD SCHEDULE Completed: 1. Mester A Nap Samples NO Full Crew (list) Partial Crew (list) Full Crew (list) Comments:_____ Time (including travel): 4 Hrs. & Mins NWSC ○ RWSC Ø ¹ Technicians are required to do work as needed Completed: 2. Forth NAP NO YES Full Crew (list) Partial Crew (list) (list) Equip(list) Comments: ____ Time (including travel): 5 Hrs. 6 Mins NWSC 🕒 RWSC 🗇 DA Thre 30 min NG 2hr 45 min ¹ Technicians are required to do work as needed Completed: YES Full Crew (list) Partial Crew (list) Equip(list) Comments: Time (including travel): Hrs. _____ Mins NWSC RWSC R Technicians are required to do work as needed Completed: NO Full Crew (list) Partial Crew (list) Equip(list) Comments:_____ Time (including travel): Hrs. _____Mins NWSC RWSC 1 Technicians are required to do work as needed Completed: NO YES Full Crew (list) Partial Crew (list) Equip(list) Comments: Time (including travel): Hrs. Mins NWSC \(\cap \) RWSC \(\cap \) ¹ Technicians are required to do work as needed

USE MORE SHEETS AS NEEDED

SHEET ____ of ____.

STWA1 DAILY FIELD SCHEDULE

DATE: 9-14-20 Completed: Master Meter NO Full Crew (list) Partial Crew (list) 1) H NG, Http Equip(list) Comments: CP SITE PS CL₂ LINES Time (including travel): Hrs. Mins Technicians are required to do work as needed Wth Ours Completed: Full Crew (list) Partial Crew (list) Equip(list) CP SITE PS CL, LINES Time (including travel): Hrs. Mins ¹ Technicians are required to do work as needed Completed: 3. Laccetes YES NO Full Crew (list) Partial Crew (list) VG, VAL Equip(list) Comments: CP SITE PS CL₂ LINES Time (including travel): Hrs. 15 Mins ¹ Technicians are required to do work as needed VV OW 36 m/s 4. Che Mont Central Agua Videc. YES NO Full Crew (list) Partial Crew (list) DC Equip(list) Comments: Need to order New one - NOCOMOV. CP SITE PS CL, LINES Time (including travel): U Hrs. 60 Mins ¹ Technicians are required to do work as needed Completed: 5. Now Bishop East Oberking programming Full Crew (list) Partial Crew (list) DC Equip(list) Comments: Need to go back CP SITE PS CL₂ LINES Time (including travel): Hrs. 96 Mins 1 Technicians are required to do work as needed

USE MORE SHEETS AS NEEDED

SHEET 1 of γ

STWA¹ DAILY FIELD SCHEDULE DATE: 9-14-20 Completed: 1. Fix light change Ballast, Man Grass at office, Holp Victor thouse YES NO Full Crew (list) Partial Crew (list) Equip(list) comments: New meter on Radford property - See Corp pg 2.#5 CP SITE PS CL₂ LINES Time (including travel): 7 Hrs. 30 Mins Technicians are required to do work as needed Completed: 2. Office YES NO Full Crew (list) Partial Crew (list) VG DC Equip(list) Comments: SITE \bigcirc PS \bigcirc CL₂ \bigcirc LINES \bigcirc Time (including travel): 3 Hrs. \bigcirc Mins Technicians are required to do work as needed_____ Completed: 3. 42 YES NO Full Crew (list) Partial Crew (list) // Un Equip(list) Comments: CP SITE PS CL LINES Time (including travel): 1 Hrs. 30 Mins ¹ Technicians are required to do work as needed Completed: Full Crew (list) Partial Crew (list) Equip(list) Comments: CP SITE PS CL, LINES Time (including travel): Hrs. Mins Technicians are required to do work as needed Completed: YES NO Full Crew (list) Partial Crew (list) Equip(list) Comments: CP SITE PS CL, LINES Time (including travel): Hrs. Mins Technicians are required to do work as needed

USE MORE SHEETS AS NEEDED

SHEET 2 of 2

	CORPORATION 1 DAILY FIELD SCHEDULE	DATE: _	9-14	-20
1.	Locates		Comp YES	leted: NO
<u> </u>	Locates		[:]	[]
	Full Crew (list) Partial Crew (list) VG VAL	_Equip(lis	:t)	<u> </u>
	Comments: Run and time			
	NWSC RWSC Time (including travel):	Hrs.	15	Mins
1	Technicians are required to do work as needed	-		·
2.	Gruillermo Willarcat SO-4235		Comp YES	oleted:
,	Full Crew (list) Partial Crew (list) VL 6	_Equip(lis	st)	
	Comments:		r	
1	NWSC O RWSC O Time (including travel):	_ Hrs.	15	Mins
	Technicians are required to do work as needed		Comm	latad.
3.	Celso Garcia Re Regol		YES	oleted; NO
	Full Crew (list) Partial Crew (list) VLG,	_Equip(li	st)	
	Comments:			
1	NWSC RWSC Time (including travel):	_ Hrs.	15	_Mins
	Technicians are required to do work as needed		Comi	oleted;
4.	Joe Sunger-4234		YES	NO
	Full Crew (list) Partial Crew (list)	_Equip(li	st)	
	Comments:			
	NWSC O RWSC o Time (including travel):	Hrs.	<u>ø</u>	Mins
1	Technicians are required to do work as needed			
5.	Check pumps at Ricardo #1			pleted; NO
	CALLET AND ALL MONTHS III			
	Full Crew (list) Partial Crew (list) V.G.,	_ Equip(li	<u></u> st)	
	Comments:			
	NWSC RWSC Time (including travel): Z	Hrs.	Ø	_Mins
1	Technicians are required to do work as needed			

USE MORE SHEETS AS NEEDED

SHEET _____ of _____.

CORPORATION 1 DAILY FIELD SCHEDULE DATE	E: <u>9-14-20</u>
1. Master Motor Training DH Full Crew (list) Partial Crew (list) DHNG 1066 Equip	Completed: YES NO p(list)
Comments: NG. OH NAR SUMMER FOR AD, DANKE BOWERE IS. NWSC O RWSC O Time (including travel): Hrs 1 Technicians are required to do work as needed VLG Ghrs 30 min Ng	s Mins
2. Stephania Vasquez 1 cr + 232 Set metre at existing connection Full Crew (list) Partial Crew (list) 1/6 Equi	YES NO
Comments:	s. Mins
3. Adars Delean Field vanty - Divestle RBS Extension Full Crew (list) Partial Crew (list) 1/6 Equi Comments: Need there the on where the run NWSC RWSC Howe (Including travel): 1 Hr	ip(list)
4. Rosa Thalia Ganzalez Acad 36 Change out register/meter (due to worker, properties) Full Crew (list) Partial Crew (list) y 6 Equipments: NWSC RWSC Thalia Ganzalez Acad 36 Change out register/meter (due to worker, properties) Full Crew (list) Y 6 Equipments: NWSC RWSC Time (including travel): / Hr Technicians are required to do work as needed	ip(list)
5. Dan Rud ford 12 + 1042 Reservice 2" In to 1" meter Full Crew (list) Partial Crew (list) V6 JDL Equ	Completed: YES NO Lip(list)
Comments: NWSC	·

SHEET _____ of _____.

DATE: 9-19-20 STWA¹ DAILY FIELD SCHEDULE Completed: 1. Moster Meter Full Crew (list) Partial Crew (list) VC DH Equip(list) Comments: CP SITE O PS CL₂ LINES Time (including travel): 6 Hrs. 6 Mins Technicians are required to do work as needed Completed: 2. 42" Regularly NO YES Full Crew (list) Partial Crew (list) 1/L G Equip(list) Comments: CP SITE PS CL, LINES Time (including travel): Hrs. Mins Technicians are required to do work as needed Completed: 3. Bishop East change out Card and tost fuse Full Crew (list) Partial Crew (list) DL, JOL Equip(list) Comments: Grtting Quotes for May Needs to Change out. CP SITE PS CL LINES Time (including travel): 5 Hrs. 37 Mins Technicians are required to do work as needed Completed: 4. Office Scivice orders NO Full Crew (list) Partial Crew (list) D(Equip(list) Comments: SITE O PS CL LINES Time (including travel): Hrs. Mins Technicians are required to do work as needed . Completed: 5. fich up trush & clean unit 3 YES NO Full Crew (list) Partial Crew (list) Equip(list) Comments: CP SITE PS CL LINES Time (including travel): 2 Hrs. Mins Technicians are required to do work as needed USE MORE SHEETS AS NEEDED

SHEET \ of 3-

1. Fidel Abiares Acrt 1242 Call on Locates	Completed: YES NO
Full Crew (list) Partial Crew (list) VL6 Equip(list)
Comments:	·
NWSC RWSC Time (including travel): Hrs. Technicians are required to do work as needed	<u>∕</u> Mins
2. Jeff Fastic de Bishep cell in Locator	Completed: YES NO
Full Crew (list) Partial Crew (list) VLG Equip(list)	t)
Comments:	30 Mins
3. Lock out Ricardo 4 un lock	Completed: YES NO
Full Crew (list) Partial Crew (list) VLG Equip(list	t)
Comments: NWSC RWSC Time (including travel): X2 Hrs. 1 Technicians are required to do work as needed	45.15 Mins
4. Lock out Nwgc	Completed: YES NO
Full Crew (list) Partial Crew (list) VIA Equip(list)	st)
NWSC RWSC Time (including travel): Hrs. Technicians are required to do work as needed	<u>30</u> Mins
5. fix poly leak on CR 2163	Completed: YES NO
Full Crew (list) Partial Crew (list) VE Equip(li	st)
Comments:	45 Mins

CORPORATION DAILY FIELD SCHEDULE DATE: 9-15-20

USE MORE SHEETS AS NEEDED

SHEET $\sqrt{}$ of $\sqrt{}$.

Completed: NO Master Meter Full Crew (list) Partial Crew (list) VC, DH Equip(list) Comments:____ Time (including travel): | Hrs. 30 Mins NWSC RWSC ¹ Technicians are required to do work as needed Completed: 2. Bec T Samples NO Full Crew (list) Partial Crew (list) VG Equip(list) Comments:____ NWSC RWSC O Time (including travel): 4 Hrs. Mins ¹ Technicians are required to do work as needed Completed: NO Full Crew (list) Partial Crew (list) V6 V6 Equip(list) Comments:_____ NWSC RWSC O Time (including travel): Hrs. Mins Your opining 1 Technicians are required to do work as needed Completed: 4. Andres Orlean Freld Verity NO Full Crew (list) Partial Crew (list) ULG Equip(list) Comments: Time (including travel): Hrs. Mins RWSC (NWSC (¹ Technicians are required to do work as needed Completed: 5. Skylar Brooks / Measure possible regervice NO Full Crew (list) Partial Crew (list) VLG Equip(list) Comments:___ Time (including travel): Hrs. 30 Mins NWSC RWSC ¹ Technicians are required to do work as needed

CORPORATION 1 DAILY FIELD SCHEDULE

DATE: 9-15-20

USE MORE SHEETS AS NEEDED

SHEET 2 of 2.

STWA¹ DAILY FIELD SCHEDULE DAT	E: 9-16-20
1. Muster Meter	Completed: YES NO
Full Crew (list) Partial Crew (list) NG DIA Equ	— ☑
Comments: CP SITE PS CL ₂ LINES Time (including travel): 3 Hi Technicians are required to do work as needed	rs. <u>3</u> Ø Mins
2. NAPS	Completed: YES NO
Full Crew (list) Partial Crew (list) VAL Equ	uip(list)
Comments: CP SITE PS CL ₂ LINES Time (including travel): 4 H 1 Technicians are required to do work as needed	rs. Mins
3. Work on Ground Earth on Radios	Completed: YES NO
Full Crew (list) Partial Crew (list) DC, JDL Equ	uip(li <u>st)</u>
CP SITE PS CL ₂ LINES Time (including travel): 7 H Technicians are required to do work as needed N.C. C. h.c.s. 30 in in	
4. 42"	Completed: YES NO
Full Crew (list) Partial Crew (list) VLG, NG Eq	uip(list)
Comments: CP SITE PS CL ₂ LINES Time (including travel): Technicians are required to do work as needed NS LAS	
5. office	Completed: YES NO
Full Crew (list) Partial Crew (list) 0 Eq	uip(list)
Comments: CP SITE PS CL ₂ LINES Time (including travel):	Hrs. Ø Mins
USE MORE SHEETS AS NEEDED	

SHEET _____ of ___

CORPORATION 1 DAILY FIELD SCHEDULE	DATE: _	9-16.	2D
		-	leted:
1 Mactor Meter		YES	NO
	Faula/lia		
Full Crew (list) Partial Crew (list)	Equip(iis	(L)	
Comments:		·	
NWSC RWSC Time (including travel): /	_ Hrs	70	Mins
1 Technicians are required to do work as needed		Com	oleted:
2		YES	NO
	·*-	V	
Full Crew (list) Partial Crew (list) VG, DH, WG	Equip(li	st)	
Comments:			
NWSC RWSC Time (including travel):	Hrs.	45	Mins
Technicians are required to do work as needed 1/6 6 hrs 30 mm	DH 41		
a a la			pleted: NO
3. Robston Hardware Aret 1274 cull on Locates			
Full Crew (list) Partial Crew (list) VAL	Equip(li	st)	
	_ ` ` `		
Comments:	Hrs.		Mins
Technicians are required to do work as needed		<u> </u>	
			pleted:
4. Misty walker CSI also 5/8 RDM		YES	NO
		- 📙	
Full Crew (list) Partial Crew (list) NG	Equip(I	ist)	
Comments:			
NWSC RWSC Time (including travel):	Hrs.		Mins
Technicians are required to do work as needed		Cor	npleted:
5. Install Ground Earth on Radiores at P.S.		YES-	NO
CATTER CITY OF THE CATTER CATT		- 0	
Full Crew (list) Partial Crew (list) DL JDL	Equip(list)	
Comments:		<u>.</u> .	1
NWSC RWSC Time (including travel):	Hrs.	30	Mins
Technicians are required to do work as needed 504 7 kg	3 30	ceron	
USE MORE SHEETS AS NEEDED			e .

SHEET _

DATE: 9-16-20 CORPORATION DAILY FIELD SCHEDULE Completed: 1. Locate Ar. FM 1118 & CR 1070 Marked & flagged NO Full Crew (list) Partial Crew (list) Full Crew Equip(list) Comments: Time (including travel): Hrs. 30 Mins NWSC O RWSC O Technicians are required to do work as needed Completed: YES NO Full Crew (list) Partial Crew (list) Equip(list) Comments: NWSC RWSC O Time (including travel): Hrs. Mins ¹ Technicians are required to do work as needed Completed: YES NO Full Crew (list) Partial Crew (list) Equip(list) Comments: Time (including travel): Hrs. Mins NWSC RWSC 1 Technicians are required to do work as needed Completed: YES NO Full Crew (list) Partial Crew (list) Equip(list) Comments: Time (including travel): Hrs. Mins NWSC (RWSC () ¹ Technicians are required to do work as needed Completed: NO YES

USE MORE SHEETS AS NEEDED

Time (including travel): Hrs. _____Mins

SHEET 1 of 7.

Full Crew (list) Partial Crew (list) Equip(list)

Comments:_____

NWSC RWSC R

Technicians are required to do work as needed

STWA1 DAILY FIELD SCHEDULE

DATE: 9-17-20

Completed: Mayter Meter Full Crew (list) Partial Crew (list) DH NG Equip(list) Comments: CP SITE PS CL₂ LINES Time (including travel): 4 Hrs. 6 Mins Technicians are required to do work as needed Completed: 2. 42" Rosident Off YES NO Full Crew (list) Partial Crew (list) VLG NG Equip(list) Comments:___ CP SITE PS CL₂ LINES Time (including travel): 1 Hrs. スシ Mins Technicians are required to do work as needed Completed: 3. / O Contag NO Full Crew (list) Partial Crew (list) Equip(list) CP SITE PS CL₂ LINES Time (including travel): | Hrs. 30 Mins Technicians are required to do work as needed Completed: Take Poly to MR and WB to india trails und Holp then Full Crew (list) Partial Crew (list) JDL Equip(list) Comments: Didn't Linish Mowing Cost collect out. CP SITE PS CL₂ LINES Time (including travel): 7 Hrs. 30 Mins ¹ Technicians are required to do work as needed Completed: 5. Frank up Growd Geada Raido and matall 2 New Full Crew (list) Partial Crew (list) D(Equip(list) Comments: CP SITE PS CL₂ LINES Time (including travel): 5 Hrs. Ø Mins ¹ Technicians are required to do work as needed USE MORE SHEETS AS NEEDED

SHEET 1 of 2

Completed: 1. Office orderes chowers / paper work NO Full Crew (list) Partial Crew (list) DC Equip(list) Comments: CP SITE PS CL, LINES Time (including travel): 3 Hrs. Mins ¹ Technicians are required to do work as needed Completed: YES Full Crew (list) Partial Crew (list) Equip(list) Comments:_ SITE O PS CL, CLINES Time (including travel): Hrs. Mins ¹ Technicians are required to do work as needed Completed: YES Full Crew (list) Partial Crew (list) Equip(list) Comments: SITE O PS CL, CLINES Time (including travel):_____ Hrs. _____Mins ¹ Technicians are required to do work as needed Completed: YES NO Full Crew (list) Partial Crew (list) Equip(list) Comments:_____ CP SITE PS CL, LINES Time (including travel): Hrs. Mins ¹ Technicians are required to do work as needed Completed: YES NO Full Crew (list) Partial Crew (list) Equip(ist) Comments: CP SITE PS CL₂ LINES Time (including travel): Hrs. Mins Technicians are required to do work as needed

STWA¹ DAILY FIELD SCHEDULE

DATE: 9-17-20

USE MORE SHEETS AS NEEDED

SHEET 2 of 2.

DATE: 9.17-20 CORPORATION 1 DAILY FIELD SCHEDULE Completed: Muster Meter NO Partial Crew (list) V6 Equip(list) Full Crew (list) Reason not completed: Com. Hauled CL2 bothe from PS#3 to PS#2 B changed out CL2 at PS#2 Time (including travel): 1 - 1 = 100 Hrs. 30 - 1 = 100 Mins NWSC O RWSC O ¹ Technicians are required to do work as needed Completed: 2. Athur Felder Aut 83 take reading due to new Full Crew (list) Partial Crew (list) NG Equip(list) Reason not completed: Time (including travel): \emptyset Hrs. 3ϕ Mins NWSC (7) RWSC (7) Technicians are required to do work as needed Completed: 3. Victor Reyes Jr 468 couldn't find mater-read to locate take reading Full Crew (list) Partial Crew (list) V6 Equip(list) Reason not completed:_____ NWSC (7) RWSC (¹ Technicians are required to do work as needed Completed: 4. customer says wate @ meter Mendoza Acet 78 Full Crew (list) Partial Crew (list) NG Equip(list)

Technicians are required to do work as needed 5. Enrique Nobre Act 1271 T+ Lot 9 Bk2
Tap/Neter 3.+ Full Crew (list) Partial Crew (list) V6 V16 Equip(list) Reason not completed: Time (including travel):

Time (including travel): Ø Hrs. US

6 Hrs. <u>30</u> Mins

1 Technicians are required to do work as needed

NWSC RWSC R

NWSC RWSC (2)

Reason not completed: Work complete upon unival

USE MORE SHEETS AS NEEDED

SHEET of of

CORPORATION 1 DAILY FIELD SCHEDULE

DATE: 9-17-20

Completed: Incates DH Full Crew (list) Partial Crew (list) D.H Equip(list) Reason not completed: Time (including travel): 7 Hrs. & Mins NWSC \(\rightarrow \text{RWSC} \(\rightarrow \text{RWSC} \) 1 Technicians are required to do work as needed Completed: 2. Check out flush valve List for NWSC YES NO Full Crew (list) Partial Crew (list) 16 Equip(list) Reason not completed: NWSC O RWSC O Time (including travel): \ \ Hrs. \ \ Mins 1 Technicians are required to do work as needed Completed: 3._____ YES NO Full Crew (list) Partial Crew (list) Equip(list) Reason not completed: NWSC \(\cap \) RWSC \(\cap \) Time (including travel): Hrs. Mins Technicians are required to do work as needed Completed: YES Full Crew (list) Partial Crew (list) Equip(list) Reason not completed: Time (including travel): Hrs. Mins NWSC (RWSC (1 Technicians are required to do work as needed Completed: NO Full Crew (list) Partial Crew (list) Equip(list) Reason not completed:_____ Time (including travel): Hrs. Mins NWSC ○ RWSC ○ ¹ Technicians are required to do work as needed

USE MORE SHEETS AS NEEDED

SHEET 2 of 2.

S	STWA¹ DAILY FIELD SCHED	OULE .	DATE: _	9-18-2	0
1. Masto Meter				Compl YES	eted: NO
Full Crew (list)		DH, NAG	_Equip(li <u>s</u>	<u>[]</u>	
Comments: CP SITE PS C 1 Technicians are required to do wor	L2 LINES Time (inclu		Hrs.		Mins
2. 4211 Desanterel			·—·	Comp YES	leted; NO
Full Crew (list) Comments: V& Drncol	Booser Before			·	
CP SITE PS C	_	* · /			
Full Crew (list)			,		NO
Comments: CP SITE PS C 1 Technicians are required to do wo	L ₂ LINES Time (incl	uding travel):	Hrs.	 ∂∂	Mins
4. Meetre Asto test Gen.	o Generalar glay to re,	shar sout Bourd	und_		oleted: NO
Full Crew (list)	Partial Crew (list)	pe	_Equip(lis	it)	
CP SITE PS C 1 Technicians are required to do wo	CL_2 LINES Time (inclusive as needed	uding travel):(Hrs.	Ø+O	Mins
5. Make expense of Kaps, Phil	Cylluder Non Flammable	Gus, Put Caulk	at 8/5	Comp YES	oleted: NO
Full Crew (list)				·	<u> </u>
Comments: CP SITE PS 1 Technicians are required to do wo	•	uding travel): 7	Hrs.	3D	_Mins

USE MORE SHEETS AS NEEDED

SHEET _ 1 _ of _ 1

TWA¹ DAILY FIELD S	CHEDULE	DATE: <i>9</i>	-18-20
enerativ at Cent	ul for manual m	urde YE	Completed:
Partial Crew	(list) DC, VG, VLE, DH	Equip(list)	
			 Mins
			Completed; NO
Partial Crew	(list) VE, DC,	Equip(list)	
LINES Time	e (including travel): /	Hrs. Hrs.	Mins
Generator at 1	Kingswille	Y	Completed: ES NO
Partial Crew	(list) VE		<u> </u>
-	e (including travel): /	/ Hrs. Ø	Mins
		Y	Completed: ES NO
Partial Crew	(list)	Equip(list)	
•	e (including travel):	Hrs	Mins
		Y	Completed: ES NO
		Equip(li <u>st)</u>	
L ₂ LINES Tim		Hrs	 Mins
	Partial Crew Partial Crew	Partial Crew (list) DC, VC, VLE, DH LINES Time (including travel): As needed (list) VE, DC, Partial Crew (list) VE Partial Crew (list) VE Partial Crew (list) VE Partial Crew (list) VE LINES Time (including travel): As needed (list) Partial Crew (list) La LINES Time (including travel): k as needed (list) Partial Crew (list) La LINES Time (including travel): K as needed (list) Partial Crew (list)	Partial Crew (list) DC, VC, VLE, DH Equip(list) Partial Crew (list) DC, VC, VLE, DH Equip(list) LINES Time (including travel): Partial Crew (list) VC, DC, Equip(list) Partial Crew (list) VC, DC, Equip(list) LINES Time (including travel): Partial Crew (list) VC Equip(list) Partial Crew (list) Equip(list)

USE MORE SHEETS AS NEEDED

SHEET 3 of 2.

	CORPORATION 1 DAILY FIELD SCHE	DULE	DATE:	9-18	-20
Ĺ.,	·Master M. L.			Comp YES /	oleted: NO
				M	
	Full Crew (list) Partial Crew (list)	16	Equip(lis	t)	
	Reason not completed: Problems with General at 18#2 &	with oung	ot P5#1		
		travel):		_	Mins
1	Technicians are required to do work as needed	· · · <u> </u>			-
	2				oleted:
,	- Repart Force Enright Noben Act 12	71 Top		YES	МО
		س من کابا	<u> </u>	L L	
	Full Crew (list) Partial Crew (list) V	16- VG,01	Equip(lis	st)	
	Reason not completed:	VANN O		11	
•	NWSC O RWSC O Time (including	· 		45	_Mins
	Technicians are required to do work as needed VAL	ØW 30,	M/AS		
	Locate			Com YES	pleted: NO
	1-08 cities				
	Full Crow (liet) Partial Crow (liet)	120 10	Equip(lia	لــا	
	Full Crew (list) Partial Crew (list)	1/6-C-, NG	Equip(iis	<u></u>	
	Reason not completed:	VAL 1		-15	
1		g travel):			_Mins
_	Technicians are required to do work as needed VG / W	10 linus	<u> </u>		- ,
	Work on Bishop East			YES	pleted: NO
					Γ-
	Full Crew (list) Partial Crew (list)	5C	Equip(lis	st)	<u> </u>
	Reason not completed:				
	•	g travel): 2	Hrc	30	Mins
1	Technicians are required to do work as needed	g travery	[115.		_1.1113
_	reclinicians are required to do work as needed			Com	pleted:
					NC
•	·			YES	
•	•			YES	
•	Full Crew (list) Partial Crew (list)		 _		
•	Full Crew (list) Partial Crew (list)		 _		
•	Full Crew (list) Partial Crew (list) Reason not completed:		Equip(li	st)	Mins

SHEET _____ of _1____.

STWA¹ DAILY FIELD SCHEDULE

DATE: 9-21-20

Completed: Master Meter Wap samples at station Full Crew (list) Partial Crew (list) DA NG Equip(list) Comments:____ CP SITE PS CL₂ LINES Time (including travel): 5 Hrs. Ø Mins ¹Technicians are required to do work as needed 30266 Completed: 2. EPA Sang/s NO Full Crew (list) Partial Crew (list) Full Crew (list) Partial Crew (list) Comments: CP SITE PS CL₂ LINES Time (including travel): / ¹ Technicians are required to do work as needed Completed: YES NO Full Crew (list) Partial Crew (list) V6 Equip(list) Comments: CP SITE PS CL, LINES Time (including travel): / Hrs. ____ Mins ¹ Technicians are required to do work as needed Completed: 4. Flush /NAPS Full Crew (list) Partial Crew (list) Ph. NG Equip(list) Comments:____ CP SITE PS CL₂ LINES Time (including travel): 2 Hrs. 37 Mins Technicians are required to do work as needed Ng This Swing Completed: 5. 42 11 Resident YES NO Full Crew (list) Partial Crew (list) 1/4L, NG Equip(list) Comments: Technicians are required to do work as needed

USE MORE SHEETS AS NEEDED

SHEET 1 of 2.

STWA1 DAILY FIELD SCHEDULE

DATE: 9-21-20

Completed: Full Crew (list) Partial Crew (list) DC 1/6 Equip(list) Comments: SITE O PS CL₂ LINES Time (including travel): / Hrs. Mins ¹ Technicians are required to do work as needed 2. Swap out storage containers at 1/3 & sweep and put YES
Rat poison Completed: Full Crew (list) Partial Crew (list) Comments: CP \bigcirc SITE \bigcirc PS \bigcirc CL₂ \bigcirc LINES \bigcirc Time (including travel): 7 Hrs. $\underline{30}$ Mins ¹ Technicians are required to do work as needed Completed: YES NO 3. Physical Full Crew (list) Partial Crew (list) 1/6 Equip(list) Comments: CP SITE PS CL₂ LINES Time (including travel): \ Hrs. 30 Mins ¹ Technicians are required to do work as needed Completed: 4. Agus Dulce to agrist Est to fill up NO Full Crew (list) Partial Crew (list) Equip(list) Comments: CP SITE PS CL₂ LINES Time (including travel): / Hrs. Mins ¹ Technicians are required to do work as needed Completed: _> NO Partial Crew (list) D C Equip(list) Full Crew () (list) Comments: SITE PS CL LINES Time (including-travel): 4 Hrs. 6 Mins Technicians are required to do work as needed

USE MORE SHEETS AS NEEDED

SHEET 2 of 2.

	CORPORATION 1 DAILY FIELD SCHEDULE	DATE: _	9-21	-20
l	Magter Meter & Nag samples at stations		Comp YES	leted:
F	ull Crew (list) Partial Crew (list) VLG	 _Equip(lis	it)	
	NWSC RWSC Time (including travel): 2 Technicians are required to do work as needed	Hrs.	34	Mins
	Locates			oleted:
	Full Crew (list) Partial Crew (list) V6	_Equip(li	st)	·
	NWSC RWSC Time (including travel):	Hrs.	30	_Mins
<u> </u>	Garry Smith Acrt 660 Full Crew (list) Partial Crew (list)		YES	pleted: NO
	Comments:			Mins
	work on Mov Bishago Easit		Com YES	npleted:
	Full Crew (list) Partial Crew (list) DC Comments:	Equip(list)	
	NWSC RWSC Time (including travel): 4 Technicians are required to do work as needed	Hrs.	<u>ø</u>	_Mins
5.	Locate		Con YES	npleted:
	Full Crew (list) Partial Crew (list) U.G.	Equip(li <u>st)</u>	
1	NWSC RWSC Time (including travel): Technicians are required to do work as needed	Hrs.	Ø	Mins
	USE MORE SHEETS AS NEEDED			

SHEET _____ of ___

DATE: 9-22-20 CORPORATION 1 DAILY FIELD SCHEDULE Completed: _ Flugh /NAP NO Full Crew (list) Partial Crew (list) DH/VG Equip(list) Reason not completed:__ NWSC O RWSC O Time (including travel): Hrs. _____Mins 1 Technicians are required to do work as needed DN 32-15 30mins Completed: NO YES Full Crew (list) Partial Crew (list) 1/6 Equip(list) Reason not completed: RWSC 💬 . Time (including travel): 5 Hrs. 30 Mins 1 Technicians are required to do work as needed Completed: 3. Reymundo Olivares Act 7/ NO Full Crew (list) Partial Crew (list) 1/6 Equip(list) Reason not completed: Time (including travel): Hrs. __/5__ Mins RWSC (>) Technicians are required to do work as needed Completed: 4. Rosemany Peners Dect 491 Meter Remard Full Crew (list) Partial Crew (list) 4/6 Equip(list) Reason not completed: NWSC ○ RWSC ○ 1 Technicians are required to do work as needed Completed: 5. Measure Robstown Hordware extension and Bishup Farm Equipment YES Full Crew (list) Partial Crew (list) VL6, DC Equip(list) Reason not completed: Time (including travel): 2 Hrs. Mins NWSC O RWSC O Technicians are required to do work as needed USE MORE SHEETS AS NEEDED

SHEET 1 of 2.

Completed: Muster Meter NO Full Crew (list) Partial Crew (list) DH, NG Equip(list) Comments:_____ SITE O PS CL LINES Time (including travel): M L Hrs. Mins ¹ Technicians are required to do work as needed Yhowdo sull Completed: 2. 42" Residuel Full Crew (list) Partial Crew (list) VLG, NG Equip(list) Comments:____ SITE OPS CL, LINES Time (including travel): M W Hrs. 45 Mins Technicians are required to do work as needed ULG Ours 30 min Completed: 3. _______ YES NO Full Crew (list) Partial Crew (list) PC, VLG Equip(list) Comments: VLG B Getting Dailys for StWA quarder \$5 CP SITE O PS CL₂ LINES Time (including travel): 5 Hrs. 30 Mins ¹ Technicians are required to do work as needed VLG 5 hrs Umin Completed: 4. Duch Flogh / NAP NO Full Crew (list) Partial Crew (list) W DH NG Equip(list) Comments:_____ CP SITE PS CL₂ LINES Time (including travel): N T Hrs. 364 Mins ¹ Technicians are required to do work as needed Completed: 5. Maghe stand to UPS at Agua D. YES Full Crew (list) Partial Crew (list) Equip(list) Comments: Change of Plans Now grass of P/S CP SITE PS CL, LINES Time (including travel): 7 Hrs. 30 Mins Technicians are required to do work as needed

STWA¹ DAILY FIELD SCHEDULE

DATE: 9-22-20

USE MORE SHEETS AS NEEDED

SHEET _ 2 of _ 2 .

Completed: Master Meter Full Crew (list) Partial Crew (list) V6 Equip(list) Reason not completed: Cheekfing Residuels on injection points NWSC RWSC Time (including travel): / Hrs. 30 1 Technicians are required to do work as needed 2. Cear give Aut 1239 CSI Fuil Crew (list) Partial Crew (list) V6 Equip(list) Reason not completed: _____ NWSC O RWSC O Time (including travel):___/ Hrs. 15 Mins ¹ Technicians are required to do work as needed Completed: 3. Ray Gemer C51 Act 1234 Full Crew (list) Partial Crew (list) V& Equip(list) Reason not completed: Time (including travel): Hrs. 15 Mins NWSC RWSC O Technicians are required to do work as needed Completed: 4. Garcia Acet 1263 (51 Full Crew (list) Partial Crew (list) // Equip(list) Reason not completed: Time (including travel): ψ Hrs. ψ Mins NWSC O RWSC O 1 Technicians are required to do work as needed Completed: 5. Vale Locale YES NO Full Crew (list) Partial Crew (list) VAL Equip(list) Reason not completed: _____ Time (including travel): Hrs. Mins NWSC O RWSC O ¹ Technicians are required to do work as needed USE MORE SHEETS AS NEEDED

SHEET _____ of _____ ,

CORPORATION 1 DAILY FIELD SCHEDULE

DATE: 9-22-20

DATE: 9-23-20 STWA1 DAILY FIELD SCHEDULE Completed: 1. Master Meter NO Full Crew (list) Partial Crew (list) VLC NIC Equip(list) Comments: _____ CP SITE PS CL₂ LINES Time (including travel): V 2 3 Hrs. 3 Hrs. 3 Mins ¹ Technicians are required to do work as needed My 3hy 30rins Completed: 2. 42" Res Full Crew (list) Partial Crew (list) VL6, N6 Equip(list) Comments: 30 Mins ¹Technicians are required to do work as needed_ Completed: 3. office permet taske & arraining parts Full Crew (list) Partial Crew (list) Equip(list) Comments: DH VC provider permit Ext CP SITE PS CL LINES Time (including travel): PL 3 Hrs. 60 Mins Technicians are required to do work as needed VEDH IN Day Completed: 4. of how to the mage tron, Put clip bourds at P15 for LAS + who is readings, and now exass NO Full Crew (list) Partial Crew (list) The Equip(list) Comments: ____ CP SITE PS CL, LINES Time (including travel): $\overline{7}$ Hrs. $\underline{30}$ Mins ¹ Technicians are required to do work as needed Completed: 5. Mov at Asua Deles open tank Full Crew (list) Partial Crew (list) Equip(list)

USE MORE SHEETS AS NEEDED

SHEET 1 of 2

CP SITE PS CL₂ LINES Time (including travel): 1 Hrs. 3δ Mins

Comments:

¹ Technicians are required to do work as needed

STWA1 DAILY FIELD SCHEDULE Completed: 1. Get quotes from Tri-Ava and Villavent Wolding Full Crew (list) Ps. 00 Partial Crew (list) Equip(list) Comments: 54ill waiting on Villaved Welding Services. SITE O PS CL, C LINES Time (including travel): Hrs. OO Mins ¹ Technicians are required to do work as needed Completed: up King Runch Key to gain access behind Full Crew (list) PS, 500 Partial Crew (list) Equip(list) Comments: CP SITE PS CL LINES Time (including travel): / Hrs. 30 Mins ¹ Technicians are required to do work as needed Completed: nyetal NO Full Crew (list) PS DO Partial Crew (list) PS . 00 Equip(list) Comments: CP \bigcirc SITE \bigcirc PS \bigcirc CL₂ \bigcirc LINES \bigcirc Time (including travel): 3 Hrs. 2 Mins Technicians are required to do work as needed Completed: Full Crew (list) Partial Crew (list) Equip(list) Comments: CP SITE PS CL, LINES Time (including travel): Hrs. Mins ¹Technicians are required to do work as needed Completed: YES NO Full Crew (list) Partial Crew (list) Equip(list)

USE MORE SHEETS AS NEEDED

SHEET \mathcal{L} of \mathcal{X} .

CP SITE PS CL, LINES Time (including travel): Hrs. _____ Mins

Technicians are required to do work as needed

CORPORATION 1 DAILY FIELD SCHEDULE	DATE:	1-23-20
1. Gullerma Villorment Tap/Meter set 5/5		Completed: YES NO
Full Crew (list) Partial Crew (list) V6, DH	Equip(list)	
Comments: Lerk on Spring Gordins from V& Called M		
NWSC O RWSC Time (including travel): 1 Technicians are required to do work as needed V6 0 W 15 m/s		
2. Flush / Locates		Completed: YES NO
Full Crew (list) Partial Crew (list) 1/41 #15	Equip(li <u>st)</u>	
Comments: NWSC RWSC Time (including travel): 1 Technicians are required to do work as needed	Hrs	Mins
3. Leck at Spring Gardens Herrera street		Completed: YES NO
Full Crew (list) Partial Crew (list) Vb, DH, Nb, DC Comments: NWSC RWSC Time (including travel): 3		
Technicians are required to do work as needed DL I w gmin VG DH 2 hr	30 Mms	<u>φ_</u> riiis
4. Meet at Robstown Hardware Tap Remeasure		Completed: YES NO
Full Crew (list) Partial Crew (list) VLG	_Equip(list)	
NWSC RWSC Time (including travel): 1 Technicians are required to do work as needed		45 Mins
5. Check Pressure for Mrs. Black in Bishop		Completed: YES NO
Full Crew (list) Partial Crew (list) VL6	_Equip(li <u>st</u>)
NWSC RWSC Time (including travel): 1 Technicians are required to do work as needed	_ Hrs	45 Mins
USE MORE SHEETS AS NEEDED		
SHEET		

DATE: 9-23-20 CORPORATION 1 DAILY FIELD SCHEDULE Completed: Martin Mater NO Full Crew (list) Partial Crew (list) Equip(list) Reason not completed: Time (including travel): Hrs. Ø15 Mins NWSC O RWSC (7) ¹ Technicians are required to do work as needed Completed: 2. Flugh/Locates YES NO Full Crew (list) Partial Crew (list) VIG #6 Equip(list) Reason not completed: Ran out time Time (including travel): じ Hrs. 15 Mins RWSC O NWSC (Technicians are required to do work as needed 3. Replace Magdelen Juanez Flord Freid Von By Stake Cally YES Full Crew (list) Partial Crew (list) Equip(list) Reason not completed: Time (including travel): Hrs. Mins RWSC () NWSC (1 Technicians are required to do work as needed Completed: 4. Fidel Alveren Tapkneter NO Full Crew (list) Partial Crew (list) Equip(list) Reason not completed:_____ Time (including travel): 3 Hrs. 15 Mins NWSC O RWSC O Technicians are required to do work as needed Completed: 5. Joe M. Sugrez ACT 1243 2nd mater on property NO YES Full Crew (list) Partial Crew (list) Equip(list)

USE MORE SHEETS AS NEEDED

Time (including travel): Hrs. /5 Mins

SHEET 2 of 2.

Technicians are required to do work as needed VC /W 30 mins

Reason not completed:___

NWSC O RWSC O

	CORPORATION 1 DAILY	FIELD SCHEDULE	DATE: 9-2	3-20
1	· Bishop Ecot Mor	r test		mpleted: NO
	Partial Crew	<u> </u>		
Comments:		Time (including travel): /	Hrs. Ja	Mins
2			VEC	mpleted: NO
Full Crew (list)	Partial Crew	(list)	Equip(list)	
Comments: NWSC 1 Technicians are require	_	Time (including travel):	Hrs.	 Mins
3			Cc YES	ompleted:
Full Crew (list)	Partial Crew	(list)	Equip(list)	
Comments: NWSC 1 Technicians are required.		Time (including travel):	Hrs	 Mins
4.			Cc YES	ompleted:
Full Crew (list)_	Partial Crev	/ (list)	Equip(list)	
Comments: NWSC 1 Technicians are requi		Time (including travel):	Hrs.	 Mins
			YES	ompleted: NO
Full Crew (list)_	Partial Crev	w (list)	Equip(list)	
NWSC NWSC 1 Technicians are requi		Time (including travel):	Hrs	 Mins

USE MORE SHEETS AS NEEDED

SHEET Q of 7.

4-7-20. Labor Day	DATE: 9-8-20
PS-85 STWA CATHODIC PROTECTION DAILY SCHEDULE 1. Check Realities and drive out the 42", West Marzough and L	Completed: Yes No
Continued # 1,2 office mp, Printed and assorted locates	
Full Crew (list): Partial Crew (list):	
Equipment (list):	
Reason not completed:	
Time (including travel): Hours 6 Minutes 30	
	Completed:
2. Ordered up replament 12 Frailer	Yes No
Full Crew (list): Partial Crew (list): 00	•
Equipment (list):	
Time (including travel): Hours <u>Ø</u> Minutes <u>30</u>	Completed:
3. Get massurements for exhaust vent for RWSC	Yes / No
Portial Cross (list)	
Full Crew (list): Partial Crew (list):	
Equipment (list):	
Reason not completed:	
Time (moruming traver). Hours <u>20</u> trimues <u>20</u>	Completed:
4.	X7 \ \XT_
Full Crew (list): Partial Crew (list):	
Equipment (list):	
· -	
Reason not completed:	
Time (including travel): Hours Minutes	Completed
5	*
Full Crew (list): Partial Crew (list):	
Equipment (list):	
Reason not completed:	
Time (including travel): Hours Minutes	
	, 1
USE MORE SHEETS AS NEEDED	SHEET OF

		<i>a</i>
PS-85	DATE VA CATHODIC PROTECTION DAILY SCHEDULE	3: 9-9-20
		Completed:
1. Clean and more a	t officer	Yes No
Full Crew (list):	Partial Crew 🗸 (list): 💋	
Equipment (list):		
Reason not completed:	rs 1 Minutes 30 Locks	
Time (including travel): Hour	rs 1 Minutes 30 Lacks	
		Completed:
2. Buy locks for trailer	15	Yes No
	<u> </u>	
Full Crew () (list):	Partial Crew (list): <u>90</u>	
Time (including travel): Hou		
		Completed:
3. Count and next will	the block 1 news paked up old meters	Yes No
Full Crew () (list)	Partial Crew (list):	
	urs <u>4</u> Minutes <u>36</u>	
	والمقام المائم المقام المقام المقام المقام المقام والمقام المقام المقام والمقام المقام المقام المقام المقام والمقام والمقام المقام المق	Completed
4.		
Enll Cross (ligh)	Partial Crew (list):	
	1 attrait Ciew (fist).	
	•	
	nurs Minutes	.,
Time (including navel). Inc	ours Minutes	Completed
5.		77 77
	•	

Full Crew O (list): ______ Partial Crew O (list): _____ Equipment (list): Reason not completed: Time (including travel): Hours ____ Minutes ____ USE MORE SHEETS AS NEEDED

P5 -8V STWA CA	DATE:	8-10-20
1. P. w. lak ?	a more mank hear less at southwest wheel man	Completed: Yes /No
Engly How	r goose neck harless at southwest wheel and	
	_ Partial Crew 🗸 (list):	
Reason not completed:	eu //	
Time (including travel): Hours	Minutes 3815	******
2 00		Completed.
2. office		
		- [_] [_]
Full Crew 🔾 (list):	Partial Crew 🛇 (list): 🗷	
Equipment (list):		<u> </u>
Reason not completed:		
Time (including travel): Hours	<u> Minutes 45</u>	,,,,,,,,,,,,,,,,,,,,,,,,,,,,,,,,,,,,,,,
3.		Completed:
J		_ Yes No
	-	-
Full Crew (list):	Partial Crew (list):	
Equipment (list):		
Reason not completed:		
Time (including travel): Hours	Minutes	من في من
	ururururururururururururururururururur	Completed
4.		Yes No
		— <u> </u>
Full Crew (list):	Partial Crew (list):	
Equipment (list):		
Time (including travel): Hours _	Minutes	
		Completed
5.		Yes No
		_
Full Crew (list):	Partial Crew (list):	
		· ,-
		· · · · ·
Time (including travel): Hours _		
		/ or 1
USE MORE SHEETS AS NEEDED	SHEET	OF

OD 2 hr personal

PS-8V		DATE:	-11-20
	CATHODIC PROTECTION DAILY SCHEDULE		Completed: Yes No
Full Crew 🔾 (list):	Partial Crew 🏵 (list): 💋 🗸		
Equipment (list):			
Reason not completed: Time (including travel): Hours _	1 Minutes 30		
3			Completed:
Full Crew (list):	Partial Crew (list):		
Equipment (list):			
Reason not completed:			
Time (including travel): Hours	Minutes		
3.	·		Completed:
Full Crew (list):	Partial Crew (list):		
Equipment (list):			
Reason not completed:			
Time (including travel): Hours	Minutes	-· ·	
4.			Completed: Yes No
	Partial Crew (list):	•	-
Time (including travel): Hours	Minutes	3 3 3 3 3 3 3 3 3 3 3 3 3 3 3 3	* * * * * * * * * * * * * * * * * * * *
5			Completed: _ Yes No
Full Crew (list):	Partial Crew 🔾 (list):		
Time (including travel): Hours			1
USE MORE SHEETS AS NEEDED		SHEET	OF

DATE: C	9-14-20
1. Work on APS Layout of 42" using Coenform. and Pick up Key @ King Reuch then Return Full Crew (list): PS, OD Partial Crew (list):	Completed:
Equipment (list):	
Reason not completed: Rained out in most aveas Time (including travel): Hours 7 Minutes 30 00 6 Hr 45min 2. Take Unit 4 to repair flat	Completed: Yes No
Full Crew (list): Partial Crew (list): Equipment (list):	
Reason not completed:	
Time (including travel): Hours <u>O</u> Minutes <u>45</u> 3.	Completed:
Full Crew (list): Partial Crew (list): Equipment (list):	
Reason not completed:	-
Time (including travel): Hours Minutes 4	Completed: Yes No
Full Crew (list): Partial Crew (list): Equipment (list):	
Reason not completed: Minutes	
5.	Completed: Yes No
Full Crew (list): Partial Crew (list): Equipment (list):	
Reason not completed: Minutes Minutes	
LISE MODE SHEETS AS NEEDED SHEET	of

DATE: 4	1-15-20
STWA CATHODIC PROTECTION DAILY SCHEDULE 1. Work on GPS Cayout of 412" Ving Cocator	Completed: _ Yes No
Full Crew (list): Partial Crew (list): Equipment (list):	
Reason not completed: Pained out in some avers Time (including travel): Hours 6 Minutes 15 2. take Welding trailer to Driscoll for Inspection	Completed: Yes _ No
Full Crew (list): Ps. 00 Partial Crew (list):	
Equipment (list):	
3. Dich up adapter @ Tractor Supply for Air Cupresse	Completed: Yes No
Full Crew (list): Ps. 20 Partial Crew (list): Equipment (list): Reason not completed:	
Time (including travel): Hours <u>0</u> Minutes <u>30</u>	
4.	Completed: Yes No
Full Crew (list): Partial Crew (list): Equipment (list):	
Reason not completed: Minutes	,,,,,,,,,,,,,,
5.	Completed: Yes No
Full Crew (list): Partial Crew (list): Equipment (list):	
Reason not completed: Minutes Minutes	
USE MORE SHEETS AS NEEDED SHEET	OF

DATE	7-17-20
1. Continue GPS Map agree to cain	Completed: Yes No []
Full Crew (list): Partial Crew (list):	
Equipment (list):	
Reason not completed:	·
Time (including travel): Hours 6 Minutes 15	
2. Pick up An Hammer bits a Tractor Supply	C'ompleted:
Full Crew (list): Partial Crew (list):	
Equipment (list):	•
Reason not completed:	
Time (including travel): Hours <u>N</u> Minutes <u>30</u> 3. Charle Areas (v Calaneage, KB foundation sandays 1 f sale to Dig due to Cain Full Crew (list): <u>Psilo</u> Partial Crew (list):	Completed: Yes No
Equipment (list):	
Reason not completed: Minutes	
erengen elemente el 4.	Completed:
4.	Yes No
Full Crew (list): Partial Crew (list):	
Equipment (list):	
Reason not completed:	
Time (including travel): Hours Minutes	Completed
5.	Completed: Yes No
Full Crew (list): Partial Crew (list):	
Equipment (list):	
Reason not completed:	·
Time (including travel): Hours Minutes	
USE MORE SHEETS AS NEEDED SHEET	of

DATE: 9	18-20
STWA CATHODIC PROTECTION DAILY SCHEDULE	Completed:
1. Continue Map Conjort of 42" and update Contract	Yes No
1. Continue Map Conjort of 42" and update Contract 3 vith updated map plans @ Office	
Full Crew (list): Partial Crew (list):	
Equipment (list):	
Reason not completed:	,
Time (including travel): Hours 6 Minutes 0	
,	('a saasa lata da
2. Weld Lead holdows on Welding tracker, and	Yes No
2. Weld Lead holdows on Welding tracker, and added gate board to stop anything from falling off	
Full Crew (list): PS DV Partial Crew (list):	
Equipment (list):	
Time (including travel): Hours Minutes 30	
	Completed:
3.	Yes No
Full Crew (list): Partial Crew (list):	
Equipment (list):	
Reason not completed:	
Time (including travel): Hours Minutes	,
annan ana ana ana ana ana ana ana ana a	Completed
4.	_ Yes No
	-
Full Crew (list): Partial Crew (list):	
Equipment (list):	
Reason not completed:	
Time (including travel): Hours Minutes	
	Completed
5	_ Yes No
· · · · · · · · · · · · · · · · · · ·	_ [[
Full Crew (list): Partial Crew (list):	
Equipment (list):	·
Reason not completed:	
Time (including travel): Hours Minutes	
	1 = 1
USE MORE SHEETS AS NEEDED SHEET	OF'

	DATE: 9/21/20
(4) pair STWA CATHODIC PROTECTION DAILY	SCHEDULE Completed:
1. Added, handles to manhole and Vault C	ids. along 4/2" Yes No
(4) pair STWA CATHODIC PROTECTION DAILY 1. Added handles to manhole and Vault C get measurements for ladders in 1 quotes to order some.	laults to get 🗌 🗹
"GUOFES" to Order Some. Full Crew (list): 6,00 Partial Crew (list):	
7	
Reason not completed: <u>(Misting on quotes and 1</u>) Time (including travel): Hours 1 Minutes 30	read to Continue adding
Time (including travel): Hours M. Minutes 20	handles.
Time (moraling traver), 110 tro 1	Completed
2.	-
Partial Grove (lint)	
Full Crew (list): Partial Crew (list):	
Equipment (list):	
•	
Time (including travel): Hours Minutes	Completed
3.	*
Full Crew (list): Partial Crew (list):	
Equipment (list):	
Reason not completed:	
Time (including travel): Hours Minutes	-
Time (morating traver). Hours ramaees	
4.	
Full Crew (list): Partial Crew (list):	
Equipment (list):	
Reason not completed:	
- · · · · · · · · · · · · · · · · · · ·	
Time (including travel): Hours Minutes	Complete
5.	
Full Crew (list): Partial Crew (list):	
Equipment (list):	
Reason not completed:	
Time (including travel): Hours Minutes	
	/
USE MORE SHEETS AS NEEDED	SHEETOF

DATE: 9-22-20 STWA CATHODIC PROTECTION DAILY SCHEDULE Completed: 1. Continue making handles for lids on manholes and Yes Verlts completed (12) Full Crew (list): Ps. fo Partial Crew (list): _____ Time (including travel): Hours 6 Minutes 30 Completed: 2. Order Chisels from Grainger for CP Inventory Yes No Full Crew (list): Ps. 100 Partial Crew (list): Equipment (list): Reason not completed: Time (including travel): Hours O Minutes 15 Completed: 3. Call to get quotes from Commines that sale Yes No Ladders for Wanter along 42" Full Crew (list): Ps. 177 Partial Crew (list): Equipment (list): Reason not completed: Time (including travel): Hours / Minutes /5 00. 15min Completed: 4. Yes No Full Crew (list): _____ Partial Crew (list): _____ Equipment (list): Reason not completed: Time (including travel): Hours ____ Minutes ____ Completed: 5. Yes No Full Crew O (list): ______ Partial Crew O (list): _____ Equipment (list): Reason not completed: Time (including travel): Hours ____ Minutes ____

USE MORE SHEETS AS NEEDED

of 5 pers				a	21/ 10
STWA CATHOD	IC PROTECTI	ON DAILY SC	HEDULE	DATE: 7	-24-20
. Take Torch Jest Cylind				G://_	Completed: Yes No
Full Crew (list):Partia					
Reason not completed:		•		. 	
Time (including travel): Hours Minur	tes <u>3 ø</u>	*********		: 4 * 5 * * 4 * 6 * * *	
2. Meet w/ ICE @					
Full Crew (list): Parti Equipment (list):					
Reason not completed:	10-		_	·	
Time (including travel): Hours Minu					
3. Work on Lock Bars as	al baci	kets for	Manho	les, an	Completed Yes No
Full Crew (list): PS (1) Parti	al Crew (V)(lis	st):			
Equipment (list):					
Reason not completed:					
Time (including travel): Hours _ 5 Min	utes <u>/5</u>	PS 2 HV.	38 min		
4. Work on Marothly R	pport				Completed Yes No
Full Crew (list): P5 px Part Equipment (list):	ial Crew 🔾 (li	ist):	<u>-</u> -		
Reason not completed:			4		·
Reason not completed: Time (including travel): Hours Min	utes <u>15</u>				
5.					Complete Yes No
Full Crew (list): Part	tial Crew 🔾 (li	ist):			
Equipment (list):					
Reason not completed:					
Time (including travel): Hours Min	nutes				
USE MORE SHEETS AS NEEDED				SHEET _	

SOUTH TEXAS WATER AUTHORITY WEEKLY NAP FORM - ENTRY AND MAINLINE DRAFTED 09282017 AMENDED 10242017 AMENDED 10292018 DATE: Sept 220
INITIAL HERE: DAH 0.2 Goal/Baseline 3.5 3.0 3.0 For additional ACTION details - attach sheets if needed. Yellow 0.1,0.3 Red 2.5 2.5 <0.1 or >0.5 Action - Be Specific with Details - Increase/Decrease - Cl2 and/or LAS - Actual #s if Nitrite Nitrate ENTRY FAA R/NR Total Free Mono Applicable 3.32 0007 2.86 A - STEVENS - MR R 10-04 Repeat (if needed) Date and Time Repeat (if needed) Date and Time: Goal/Baseline 2.0 2.0 0.2 1.5 0.1, 0.3 Yellow 1.5 < Red 2 1.0 ∘1:0 ≈ >0.5 Action - Be Specific with Details - Increase/Decrease - C12 and/or LAS - Actual #s if Nitrite Nitrate R/NR Total FAA MAIN LINE - 42" LINE Free Mono Applicable F1 - DRISCOLL - BEFORE NR 1-96 104 .72 Repeat (if needed) Date and Time Repeat (if needed) Date and Time G1 - DRISCOLL BOOSTER - BEFORE では、こととには、 Repeat (if needed) Date and Time Repeat (if needed) Date and Time H1 - BISHOP EAST - BEFORE Ř 20- CO COX 0.1X Repeat (if needed) Date and Time Repeat (if needed) Date and Time II - KINGSVILLE - METER RUN - BEFORE PL WEET LUG ماه. ,19 Repeat (if needed) Date and Time Repeat (if needed) Date and Time: 3.0 0.2 Goal/Baseline 3.0 2.5 0.1, 0.3 2.5 Yellow >0.5 Red =2.0 CANALLY C #2.0 m Action - Be Specific with Details - Increase/Decrease - Cl2 and/or LAS - Actual #s if Nitrite Nitrate FAA R/NR Total Free Mono Applicable F2 - DRISCOLL - AFTER NR 07 327 0.16 Repeat (if needed) Date and Time Repeat (if needed) Date and Time G2 - DRISCOLL BOOSTER - AFTER NAME OF THE OWNER, WHICH IS NOT THE OWNER, WHEN THE OWNER, WHE Repeat (if needed) Date and Time Repeat (if needed) Date and Time H2 - BISHOP EAST- AFTER NR MARKET MARKET .06 3.72 1396 ω/، Repeat (if needed) Date and Time: Repeat (if needed) Date and Time 12 - KINGSVILLE - METER RUN - AFTER NR PROPERTY OF 1.45 .00 1.32 .19 Repeat (if needed) Date and Time Repeat (if needed) Date and Time: Action - Be Specific with Details - Increase/Decrease - Cl2 and/or LAS - Actual #s if Free Nitrite Total Mono FAA Nitrate Applicable **BISHOP WEST - BEFORE** NR SAME 257 .02 Repeat (if needed) Date and Time: Repeat (if needed) Date and Time: BISHOP WEST- AFTER NR SEE STATE OF THE STATE OF TH 105 Repeat (if needed) Date and Time Repeat (if needed) Date and Time:

SOUTH TEXAS WATER AUTHORITY WEEKLY NAP FORM - SPURLINE

							_		DRAFTED 09282017 AMENDED 10242017 AMENDED 10292018 AMENDED 11062018
ATE: <u>Sept 2,20</u>		Goal/Baseline	2.5		2.5	0.2]		
IITIAL HERE:		Yellow	1.5	′	1.5	0.1, 0.3			For additional ACTION details - attach sheets if needed.
		Red	達1:0金		*1.0	>0.5	 		<u></u>
	R/NR				Mono	FAA	Nitrite	Nitrate	Action: Be Specific with Details - Increase/Decrease - Cl2 and/or LAS - Actual #s if Applicable
B1 - CENTRAL - BEFORE	NR		۲.٦(רמי	2.46	.21	<u> </u>		
Repeat (if needed) Date and Time: Repeat (if needed) Date and Time:					<u> </u>				
C1 - BANQUETE - BEFORE	R		3.27	0.09	2,85	0.22			
Repeat (if needed) Date and Time: Repeat (if needed) Date and Time:									
D1 - SABLATURA PARK - BEFORE	R		329	006	2.90	0.22			
Repeat (if needed) Date and Time: Repeat (if needed) Date and Time:									
E1 - AGUA DULCE - BEFORE	R		3.05	0.07	2.4	0.29			
Repeat (if needed) Date and Time: Repeat (if needed) Date and Time:									
NA		Goal/Baseline	3.0		3.0	0.2	1		
	ł	Yellow	2.5	-	2.5	0.1, 0.3	1		
	ļ	Red	\$2.0	The state of	2.0 2	>0:5			•
	R/NR				Mono	FAA	Nitrite	Nitrate	Action: Be Specific with Details - Increase/Decrease - Cl2 and/or LAS - Actual #s if Applicable
B2 - CENTRAL - AFTER	NR		3-61	57	3.44	0.18			
Repeat (if needed) Date and Time: Repeat (if needed) Date and Time:									
C2 - BANQUETE - AFTER	NR !		3,27	0.09	2,85	0.32			
Repeat (if needed) Date and Time: Repeat (if needed) Date and Time:									
02 - SABLATURA PARK - AFTER	NR		3,29	006	2.90	0,22			
Repeat (if needed) Date and Time:						,			
Repeat (if needed) Date and Time:			ليب		<u> </u>			ļ	
E2 - AGUA DULCE - AFTER	NR #		305 V	207	2,64	0.29		<u> </u>	
Repeat (if needed) Date and Time: Repeat (if needed) Date and Time:									
-					Mono	FAA	Nitrite	Nitrate	Action: Be Specific with Details - Increase/Decrease - Cl2 and/or LAS - Actual #s if Applicable
CENTRAL - WEST - MR	NR		361	اطاهر	A. S.		er de sheet it general er	14000 10000 10000 10000 10000 10000 10000 10000 10000 10000 10000 10000 10000 10000 10000 10000 10000 10000 10000 10000	T .
Repeat (if needed) Date and Time:				I		A STATE OF	STATE OF THE		
Repeat (if needed) Date and Time:			, ,	(l	The state of the s	一、6%、多数的	A CONTRACTOR	Control of the Park	

SOUTH TEXAS WATER AUTHORITY WEEKLY NAP FORM - ENTRY AND MAINLINE DRAFTED 09282017 AMENDED 10242017 AMENDED 10292018 DATE: Sept 11,20
INITIAL HERE: A Goal/Baseline 3.5 3,5 0.2 Yellow 3.0 3.0 0.1, 0.3For additional ACTION details - attach sheets if needed. Red -2.5≍ 2.5 <0.1 or >0.5 Action - Be Specific with Details - Increase/Decrease - Cl2 and/or LAS - Actual #s if Nitrite Nitrate **ENTRY** R/NR Total Free Mono FAA Applicable A - STEVENS - MR R 1997 AND 1987 AND 1987 AND Repeat (if needed) Date and Time: Repeat (if needed) Date and Time: Goal/Baseline 2.0 2.0 0.2 1.5 0.1, 0.3 1.5 Yellow Red 1.0 1.0 >0:5 Action - Be Specific with Details - Increase/Decrease - Cl2 and/or LAS - Actual #s if Nitrite Nitrate MAIN LINE - 42" LINE R/NR Total Free Mono FAA Applicable F1 - DRISCOLL - BEFORE NR 0.17 Repeat (if needed) Date and Time: Repeat (if needed) Date and Time: G1 - DRISCOLL BOOSTER - BEFORE 334 09 1,93 Repeat (if needed) Date and Time: Repeat (if needed) Date and Time: H1 - BISHOP EAST - BEFORE 09 Repeat (if needed) Date and Time: Repeat (if needed) Date and Time: II - KINGSVILLE - METER RUN - BEFORE R WORKS SHOW Repeat (if needed) Date and Time: Repeat (if needed) Date and Time: 3.0 3.0 0.2 Goal/Baseline 2.5 2.5 0.1. 0.3 Yellow Red 2.0 2.0 ∞ **>**0.5 Action - Be Specific with Details - Increase/Decrease - Cl2 and/or LAS - Actual #s if Nitrite Nitrate R/NR Total Free Mono FAA Applicable F2 - DRISCOLL - AFTER NR THE RESIDENCE OF THE PARTY OF T 294 322 1/4 Repeat (if needed) Date and Time: Repeat (if needed) Date and Time: G2 - DRISCOLL BOOSTER - AFTER 2,02,04 1.84 Repeat (if needed) Date and Time: Repeat (if needed) Date and Time: H2 - BISHOP EAST- AFTER NR 3,69 108 3,38 Repeat (if needed) Date and Time: Repeat (if needed) Date and Time: 12 - KINGSVILLE - METER RUN - AFTER NR STATEMENT OF THE STA Repeat (if needed) Date and Time: Repeat (if needed) Date and Time: Action - Be Specific with Details - Increase/Decrease - Cl2 and/or LAS - Actual #s if Free Nitrate Total Mono Nitrite FAA Applicable BISHOP WEST - BEFORE NR Repeat (if needed) Date and Time: Repeat (if needed) Date and Time: BISHOP WEST- AFTER NR SEE Repeat (if needed) Date and Time: Repeat (if needed) Date and Time:

SOUTH TEXAS WATER AUTHORITY WEEKLY NAP FORM - SPURLINE

8 /							_		DRAFTED 09282017 AMENDED 10242017 AMENDED 10292018 AMENDED 11062018		
DATE: <u>Spt. 11,20</u> INITIAL HERE: <u>D&H</u>		Goal/Baseline	2,5		2.5	0.2]	•			
INITIAL HERE:		Yellow	1.5		1.5	0.1, 0.3]	For additional ACTION details - attach sheets if nea			
		- Red	≨1:0≅	300	-1.0-	>0 <u>.5</u>	<u> </u>				
	R/NR		Total	Free	Mono	FAA	Nitrite	Nitrate	Action: Be Specific with Details - Increase/Decrease - Cl2 and/or LAS - Actual #s if Applicable		
B1 - CENTRAL - BEFORE	NR		3,27	0.06	2134	0,18		ļ <u>.</u>			
Repeat (if needed) Date and Time: Repeat (if needed) Date and Time:				}	 -		 	<u> </u>			
C1 - BANQUETE - BEFORE	R		3,50	0.09	3.07	0.25					
Repeat (if needed) Date and Time: Repeat (if needed) Date and Time:											
D1 - SABLATURA PARK - BEFORE	R		326	200	3.14	0.29					
Repeat (if needed) Date and Time: Repeat (if needed) Date and Time:											
E1 - AGUA DULCE - BEFORE	R		312	anı	2.00	0.27	<u> </u>	 			
Repeat (if needed) Date and Time: Repeat (if needed) Date and Time:			-7-		~;50	6/1/2/					
		Goal/Baseline	3.0	 	3.0	0.2	<u>. </u>	الــــــــــــــــــــــــــــــــــــ			
		Yellow	2.5		2.5	0.1, 0.3					
		Red	2:0	- Designation of	2.0	+:->0:5					
	R/NR			Free	Mono	FAA	Nitrite	Nitrate	Action: Be Specific with Details - Increase/Decrease - Cl2 and/or LAS - Actual #s if Applicable		
B2 - CENTRAL - AFTER	NR				2.74	8.30		f			
Repeat (if needed) Date and Time: Repeat (if needed) Date and Time:											
C2 - BANQUETE - AFTER	NR		3,50	0.09	3.07	0.25					
Repeat (if needed) Date and Time: Repeat (if needed) Date and Time:											
D2 - SABLATURA PARK - AFTER	NR		326	0.05	3.14	0129					
Repeat (if needed) Date and Time: Repeat (if needed) Date and Time:							•				
E2 - AGUA DULCE - AFTER	NR		3:13	0.06	2.80	0.27			······································		
Repeat (if needed) Date and Time: Repeat (if needed) Date and Time:					-						
N.			Total	Free	Mono	FAA	Nitrite	Nitrate	Action: Be Specific with Details - Increase/Decrease - Cl2 and/or LAS - Actual #s if Applicable		
CENTRAL - WEST - MR	NR		4.12		-12-0110 -12-0110	Electric Character		1,7,1,440			
Repeat (if needed) Date and Time:				- 10 /		The second secon	and the state				
Repeat (if needed) Date and Time:						The same of the sa	y some	02.00			

SOUTH TEXAS WATER AUTHORITY WEEKLY NAP FORM - ENTRY AND MAINLINE DRAFTED 09282017 AMENDED 10242017 AMENDED 10292018

DATE: <u>G-16-20</u>		Goal/Baseline	3.5	7	3.5	0.2	7		
		Yellow	3.0		3.0	0.1,0.3]		For additional ACTION details - attach sheets if needed.
INITIAL HERE: NG		Red	∞2.5∂	280,750,75	2.5	<0.1 or >0.5	<u> </u>		Action - Be Specific with Details - Increase/Decrease - Cl2 and/or LAS - Actual #s if
ENTRY	R/NR		Total	Free	Mono	FAA	Nitrite	Nitrate	Action - Be Specific with Details - increase Decrease - Ci2 and/or CAS - Actual #s if Applicable
A - STEVENS - MR	R		374	کن.	3.53	-(12-			
Repeat (if needed) Date and Time:				<u> </u>		,			
Repeat (if needed) Date and Time:				<u> </u>		<u> </u>		<u></u>	
		Goal/Baseline	2.0		2.0	0.2	Ì		
		Yellow	1.5		1.5	0.1, 0.3			
Г		Red	事1.0要	AMONTON.	1.0	>0.5	 -	, — т	Action - Be Specific with Details - Increase/Decrease - Cl2 and/or LAS - Actual #s if
MAIN LINE - 42" LINE	R/NR		Total	Free	Mono	FAA	Nitrite	Nitrate	Applicable Applicable
F1 - DRISCOLL - BEFORE	NR		2.18	Jo.	2.02	0:21			
Repeat (if needed) Date and Time:									
Repeat (if needed) Date and Time:		I the state of the							
G1 - DRISCOLL BOOSTER - BEFORE	R		2.24	רמד	200	.20	ļ	 	
Repeat (if needed) Date and Time: Repeat (if needed) Date and Time:				 	 				
H1 - BISHOP EAST - BEFORE	R		2.23	·oī	2.12	,22	·		
Repeat (if needed) Date and Time:									
Repeat (if needed) Date and Time:		EL CONTROL CON			6.1	0.0			<u> </u>
I1 - KINGSVILLE - METER RUN - BEFORE Repeat (if needed) Date and Time:	R		214	مان	1.54	-23		 	
Repeat (if needed) Date and Time:	······								
<u> </u>		0 10 1	3.0		3.0	0.3			
		Goal/Baseline Yellow	3.0 2.5		2.5	0.2			•
		Red	2.0		2.0	>0.5			
ľ	D 2 770				,,	1	Nitrite	Nitrate	Action - Be Specific with Details - Increase/Decrease - Cl2 and/or LAS - Actual #s if
F2 - DRISCOLL - AFTER	R/NR				Mono	FAA	1110210	ATILIAN	Applicable
Repeat (if needed) Date and Time:	NR		1.0-1	400	 >. /\	-18		 	
Repeat (if needed) Date and Time:		·							
G2 - DRISCOLL BOOSTER - AFTER	R								
Repeat (if needed) Date and Time; Repeat (if needed) Date and Time;									
H2 - BISHOP EAST- AFTER	NR		3.52	0	338	-19			
Repeat (if needed) Date and Time;	114	The state of the s	سا د سم	.01	370	- 17			
Repeat (if needed) Date and Time:									
12 - KINGSVILLE - METER RUN - AFTER	NR		7.14	وي.	(5)4	. 23			
Repeat (if needed) Date and Time: Repeat (if needed) Date and Time:									
Repeat (it needed) Date and Time.	*	<u> </u>							
			Total	Free	Mono	FAA	Nitrite	Nitrate	Action - Be Specific with Details - Increase/Decrease - Cl2 and/or LAS - Actual #s if Applicable
				.67					търговия
BISHOP WEST - BEFORE	NR		2.O L						· · · · · · · · · · · · · · · · · · ·
Repeat (if needed) Date and Time:	NR		2.0 (
Repeat (if needed) Date and Time: Repeat (if needed) Date and Time:			2.01						
Repeat (if needed) Date and Time:			7.01						

SOUTH TEXAS WATER AUTHORITY WEEKLY NAP FORM - SPURLINE

DRAFTED 09282017 AMENDED 10242017 AMENDED 10292018 AMENDED 11062018 Goal/Baseline 2.5 2.5 0.2 Yellow 1.5 1.5 0.1, 0.3 For additional ACTION details - attach sheets if needed. Red =1.0 1.0 >05 Action: Be Specific with Details - Increase/Decrease - Cl2 and/or LAS - Actual #s if Applicable R/NR Total Free FAA Nitrite | Nitrate Mono **B1 - CENTRAL - BEFORE** NR 75.0 ص٥ 7.52 Repeat (if needed) Date and Time: 0.37 Repeat (if needed) Date and Time: . U. C1 - BANQUETE - BEFORE 7.40 01/2/1 Repeat (if needed) Date and Time: Repeat (if needed) Date and Time: D1 - SABLATURA PARK 228 2.94 ,31 BEFORE Repeat (if needed) Date and Time: Repeat (if needed) Date and Time: E1 - AGUA DULCE - BEFORE I STATE OF THE STA .29 Repeat (if needed) Date and Time: Repeat (if needed) Date and Time: Goal/Baseline 3.0 3.0 0.2 2.5 2.5 0.1.0.3 Yellow Red 2.0 2.0 >0.5 R/NR Total Free Mono FAA Nitrite Nitrate Action: Be Specific with Details - Increase/Decrease - Cl2 and/or LAS - Actual #s if Applicable **B2 - CENTRAL - AFTER** 07 3,49 0.29 NR CATALOG CONTRACTOR 3.76 Repeat (if needed) Date and Time: Repeat (if needed) Date and Time C2 - BANQUETE - AFTER NR 2 2 49 Ö, 2-71 \mathcal{J}_{Φ} Repeat (if needed) Date and Time: Repeat (if needed) Date and Time D2 - SABLATURA PARK - AFTER NR 328 DP 7.64 18. Repeat (if needed) Date and Time Repeat (if needed) Date and Time: E2 - AGUA DULCE - AFTER NR MARKET STATES 25 .75 09 206 Repeat (if needed) Date and Time Repeat (if needed) Date and Time Total Free Mono FAA Nitrite Nitrate Action: Be Specific with Details - Increase/Decrease - Cl2 and/or LAS - Actual #s if Applicable CENTRAL - WEST - MR NR MANAGEMENT <u> 388</u> 10. Repeat (if needed) Date and Time: Repeat (if needed) Date and Time:

NUECES WATER SUPPLY CORPORATION WEEKLY NAP FORM

Date: <u>Set 11, 20</u>		Goal/Baseline	3.00		3.00	0.20	<0.02	>0.10 or <0.50	,
INITIAL HERE: DAH.		Yellow	2.50		2.50	<0.10 or >0.30	>0.03	>0.50	
-		Red	2.00	1 Marie 1	2.00	>0.5	>0.05	<0.10 or >0.60 °	
ENTRY	R/NR					FAA	Nitrite	Nitrate	Action
AI - BISHOP EAST GST	NR				3.09	0110	ļ		
B1 DRISCOLL GST	NR				2.95	0,13		ļ,	
F	NR				3,55	0.23			
					2.62	0.31	<u> </u>		
F					2.99	0.23			
F1 BANQUETE RURAL MR	NR		316	005	2,86	0.28	L	<u> </u>	
		Goal/Baseline	1.50		1.50	0.30	<0.02		
	į	Yellow	1.00		1.00	<0.15 or >0.45		>0.50	
Г			0.75					∘<0.10 or≥0.60	
			Total	Free	Mono	FAA	Nitrite	Nitrate	Action
A3 IRMA RÉYES, 4445 FM 3354 BISHOP									
B3 H. BROOKS, 1924 FM 892, DRISCOLL	NR.								
	NR								
_	NR								
E3 FV @ SWEETWARER SUBD, NOR OF S. PARK PS	NR I		- 1	· j		i		l J	
F3 FV @ CR 83 & FM 624, BANQUETE									

NUECES WATER SUPPLY CORPORATION WEEKLY NAP FORM

Date: 9-11-20	ı	Goal/Baseline	3.00		3.00	0.20	<0.02	>0.10 or <0.50	
INITIAL HERE: ULS		Yellow	2.50		2.50	<0.10 or >0.30		>0.50	
 		Red	2.00		2.00	>0.5=	≥0.05°	<0.10 or>0.60	
ENTRY	R/NR		Total	Free	Mono	FAA	Nitrite	Nitrate	Action
A1 - BISHOP EAST GST	NR								
B1 DRISCOLL GST	NR								
C1 CENTRAL WEST GST	NR								
DI AGUA DULCE GST	NR								
E1 SABLATURA PARK GST									
FI BANQUETE RURAL MR	NR								
		Goal/Baseline	1.50		1.50	0.30	<0.02	>0.10 or <0.50	
		Yellow	1.00		1.00	<0.15 or >0.45	>0.03	>0.50	
_							>0:05	<0.10 or >0.60	
MAX WATER AGE	R/NR		Total	Free	Mono		Nitrite	Nitrate	Action
A3 IRMA REYES, 4445 FM 3354 BISHOP	NR		1.97			0.32			
B3 H. BROOKS, 1924 FM 892, DRISCOLL	NR			0.05	2.36	0.36			
C3 FV @ CR 28, LOST CREEK SUBD, CENTRAL	NR			0000	174	٥. كا			
D3 FV @ LA PALOMA SUBD. N OF CR 16, A. DULCE	NR			80.0	1.54	0.39			
E3 FV @ SWEETWARER SUBD, NOR OF S. PARK PS		SHAPE SHAPE ST	1.64			0.36			
F3 FV @ CR 83 & FM 624, BANQUETE	NR		1 00		000	0.39			

NUECES WATER SUPPLY CORPORATION WEEKLY NAP FORM

Date: 9-14-20	Cool/Booding							
	Goal/Baseline	3.00		3.00	0.20	<0.02	>0.10 or <0.50	•
INITIAL HERE:N(4_0H	Yellow	2.50		2.50	<0.10 or >0.30	>0.03	>0.50	
3011	Red	2.00		2.00	>0.5	>0.05	<0.10 or >0.60-	·
ENTRY R	VR.	Total	Free	Mono	FAA	Nitrite	Nitrate	Action
A1 - BISHOP EAST GST N	R	3-63	[0]	3	0.26			
B1 DRISCOLL GST N	R	363	10,	351	0.27			
C1 CENTRAL WEST GST N		378		3,54	0.29			
D1 AGUA DULCE GST_1	R	300	.69	244	.31			
EI SABLATURA PARK GST N	R R	373	,6Y	2,92	.30			
F1 BANQUETE RURAL MR N	R	<u> ንኒ</u>	1261	302	.31			
			·					
	Goal/Baseline							
		1.30		1.50	0.30	<0.02		
	Yellow	1.00		1.00	<0.15 or >0.45		>0.50	
			78.	£0.75=	<0:10 or ≥0:50	≥0.05	≤0.10 or>0.60	
MAX WATER AGE	√R R R R R	Total	Free	Mono	FAA	Nitrite	Nitrate	Action
A3 IRMA REYES, 4445 FM 3354 BISHOP N	R Property and the second	2.18	Zo.	J-0/	0.32			
B3 H. BROOKS, 1924 FM 892, DRISCOLL N	R ASSESSED	ર હ્યા	70,	246	0.29			
C3 FV @ CR 28, LOST CREEK SUBD, CENTRAL N	R	352	,ST	332	0.31		<u> </u>	
D3 FV @ LA PALOMA SUBD. N OF CR 16, A. DULCE N		200		194	.40			
E3 FV @ SWEETWARER SUBD, NOR OF S. PARK PS N	R	7.88	ا يور،	2.53	.30			
F3 FV @ CR 83 & FM 624, BANQUETE N			.01		0.23			

RICARDO WATER SUPPLY CORPORATION WEEKLY NAP FORM

Date: 9-10 - CO Goal/Baseline 1.5 1.5 0.2 < 0.02 < 0.50 and > 0.10			,	,		,			AMENDED 06252018
ENTRY A - RICARDO MASTER MR NR Coal/Baseline 1.0 1.0 0.2	Date: 9-10-00	Goal/Baseline	1.5		1.5	0.2	< 0.02	< 0.50 and > 0.10	
Total Free Mono FAA Nitrite Nitrate Action	INITIAL HERE: WA	Yellow	1.0		1.0	< 0.10 or > 0.30	> 0.03	>0.50	
A - RICARDO MASTER MR NR		Red	0.75		0.75	<0.10 or> 0.50	> 0.05	<0.10 and ≥ 0.60	
Goal/Baseline 1.0 1.0 0.2	ENTRY		Total	Free	Mono	FAA	Nitrite	Nitrate	Action
Yellow 0.8 0.8 0.0	A - RICARDO MASTER MR NR		1.31	0.05	1.22	0.24			
Yellow 0.8 0.8 0.0				_					
Red		Goal/Baseline	1.0		1.0	0.2]		
BEFORE INJECTIONS R/NR Total Free Mono FAA Niffic Niffac Action			0.8		0.8	< 0.10 or > 0.30			
B1 - RWSC PS #1 SAMPLE TAP NR		Red	∞0.6 [∞]	NEW STATE	0.6	<0.10 or> 0.50			
C1 - RWSC PS #2 SAMPLE TAP NR	BEFORE INJECTIONS R/NR					FAA	Milite	Numate	Action
D1 - RWSC PS #3 SAMPLE TAP NR	B1 - RWSC PS #1 SAMPLE TAP NR		0.40	o •	0.30	0,09			
Goal/Baseline 3.0 2.0 0.2	C1 - RWSC PS #2 SAMPLE TAP NR		૦.54	5.54	0.37	0,12			
Yellow 1.5 1.5 < 0.10 or > 0.30 Red 1.0 1.0 < 0.10 or > 0.50 Red 1.0 2.0 0.0 2.7 C1 - RWSC PS #1 WEST GST NR 2.0 0.0 2.7 0.2 D1 - RWSC PS #3 NORTH GST NR 2.0 0.0 2.47 0.2 D1 - RWSC PS #3 NORTH GST NR 2.0 0.0 2.47 0.2 Goal/Baseline 1.5 1.5 0.2 < 0.02 < 0.50 and > 0.10 Yellow 1.0 1.0 < 0.10 or > 0.30 > 0.03 > 0.50 Red 0.75 0.75 < 0.10 or > 0.50 < 0.10 and > 0.60 MAXIMUM WATER AGE Total Free Mono FAA Nitrite Nitrate Action H - FLUSH VALVE @ CR 1016 PS 1 ZONE NR 2.0 0.08 1.95 √2.0 Red 1.5 1.5 0.2 < 0.05 0.10 and > 0.60 Call Free Mono FAA Nitrite Nitrate Action Action Total Free Mono FAA Nitrite Nitrate Action Call Free Mono FAA Nitrite Nitrate Action Action	D1 - RWSC PS #3 SAMPLE TAP NR	2007	0.62	0.04	0.50	0.07			
Yellow 1.5 1.5 < 0.10 or > 0.30 Red 1.0 1.0 < 0.10 or > 0.50 Red 1.0 2.0 0.0 2.7 C1 - RWSC PS #1 WEST GST NR 2.0 0.0 2.7 0.2 D1 - RWSC PS #3 NORTH GST NR 2.0 0.0 2.47 0.2 D1 - RWSC PS #3 NORTH GST NR 2.0 0.0 2.47 0.2 Goal/Baseline 1.5 1.5 0.2 < 0.02 < 0.50 and > 0.10 Yellow 1.0 1.0 < 0.10 or > 0.30 > 0.03 > 0.50 Red 0.75 0.75 < 0.10 or > 0.50 < 0.10 and > 0.60 MAXIMUM WATER AGE Total Free Mono FAA Nitrite Nitrate Action H - FLUSH VALVE @ CR 1016 PS 1 ZONE NR 2.0 0.08 1.95 √2.0 Red 1.5 1.5 0.2 < 0.05 0.10 and > 0.60 Call Free Mono FAA Nitrite Nitrate Action Action Total Free Mono FAA Nitrite Nitrate Action Call Free Mono FAA Nitrite Nitrate Action Action	 -								
Red 1:0 1:0 <0:10·or≥0:50		Goal/Baseline	3.0		2.0	0.2			
DOWNSTREAM LOCATIONS					1.5	< 0.10 or > 0.30			•
B1 - RWSC PS #1WEST GST NR 29 29 00 20 20 20 20 20 20 20 20 20 20 20 20		Red	1:0	加速	1.0				
C1 - RWSC PS #2 SW GST NR			Total	Free	Mono	FAA_	Nitrite	c Nimite **	Action
D1 - RWSC PS #3 NORTH GST NR 2.60 0.06 2.47 0.27 0.27 0.20						0,76			
Goal/Baseline 1.5 1.5 0.2 < 0.02 < 0.50 and > 0.10 Yellow 1.0 1.0 < 0.10 or > 0.30 > 0.03 > 0.50 Red 0.75 0.75 < 0.10 or > 0.50 > 0.05 < 0.10 and > 0.60 H - FLUSH VALVE @ CR 1016 PS 1 ZONE NR 1.5 1.5 0.2 < 0.02 < 0.50 and > 0.10 and > 0.50 Red 1.5 1.5 0.2 < 0.02 < 0.50 and > 0.10 and > 0.50 Red 0.75 < 0.10 or > 0.50 > 0.05 < 0.10 and > 0.60 H - FLUSH VALVE @ CR 1016 PS 1 ZONE NR 1.5 1.5 1.5 0.2 < 0.02 < 0.50 and > 0.10 Red 0.75 < 0.10 or > 0.50 > 0.05 < 0.10 and > 0.60 Red 0.75 0.75 < 0.10 or > 0.50 > 0.05 < 0.10 and > 0.60 H - FLUSH VALVE @ CR 1016 PS 1 ZONE NR 1.5	C1 - RWSC PS #2 SW GST NR					0.26			ļ
1.5	D1 - RWSC PS #3 NORTH GST NR		5.60	0,06	2.47	0.27			
1.5									
1.5		Goal/Basaline				· · · · · · · · · · · · · · · · · · ·			
Red 0.75 0.75 < 0.10 or > 0.50 > 0.05 < 0.10 and > 0.60		Goal/Dascinic						< 0.50 and > 0.10	
MAXIMUM WATER AGE Total Free Mono FAA Nitrite Nitrate Action H - FLUSH VALVE @ CR 1016 PS 1 ZONE NR スプラント スタート・アント・アント・アント・アント・アント・アント・アント・アント・アント・アン									
H - FLUSH VALVE @ CR 1016 PS 1 ZONE NR						····			
							Nitrite	Nitrate	Action
		e series.	216						
	I - FLUSH VALVE @ CR 2215 PS 2 ZONE NR				1.56	- ।প			
J-FLUSH VALVE @ FM 772 PS 3 ZONE NR 0.95 0.95 0.94 0.81 0.37	J - FLUSH VALVE @ FM 772 PS 3 ZONE NR		0.95	0.04]	0.81	0.37			

RICARDO WATER SUPPLY CORPORATION WEEKLY NAP FORM

AMENDED 0625201:

2 11 12 2	<u></u>							AMENDED 06252018
Date: 9-16-20	Goal/Baseline	1.5		1.5	0.2	< 0.02	< 0.50 and > 0.10	
INITIAL HERE: V6	Yellow	1.0		1.0	< 0.10 or > 0.30	> 0.03	>0.50	
·	Red	0.75	2000 2000 2000 2000 2000 2000 2000 200	0.75	<0.10 or > 0.50	> 0.05	$< 0.10 \text{ and} \ge 0.60$	
ENTRY		Total	Free	Mono	FAA	Nitrite	Nitrate	Action
A - RICARDO MASTER MR NR		1.77	0.06	154	o 25			
	Goal/Baseline	1.0		1.0	0.2]		
	Yellow	0.8		0.8	< 0.10 or > 0.30			
	Red	0.6	335	ଃ0.6 🎚	< 0.10 or > 0.50			
BEFORE INJECTIONS R/NR				Mono	FAA	Nitrate	The Nitrate	Action
B1 - RWSC PS #1 SAMPLE TAP NR				0.81	0.13			
C1 - RWSC PS #2 SAMPLE TAP NR		0,69	0.02	1.19	0.13			
D1 - RWSC PS #3 SAMPLE TAP NR		1.81	0.04	1,60	0,22			
								
	Goal/Baseline	3.0		2.0	0.2			
	Yellow	1.5		1.5	< 0.10 or > 0.30			
		1.0		1.0	< 0.10 or > 0.50	Design to the State of		
DOWNSTREAM LOCATIONS				Mono		Minite	Ninate	Action
B1 - RWSC PS #1WEST GST NR			0.07		0.19			Rasal (12 by 21bs
C1 - RWSC PS #2 SW GST NR		3./8			0.14			<u>'</u>
D1 - RWSC PS #3 NORTH GST NR		2.92	0.06	2,54	0.11			
	<u></u>							
	Goal/Baseline							
		1.5		1.5	0.2		< 0.50 and > 0.10	·
	Yellow	1.0	and mark Se w	1.0	< 0.10 or > 0.30	> 0.03	>0.50	·
		0.75					< 0.10 and > 0.60	
MAXIMUM WATER AGE		Total			FAA	Nitrite	Nitrate	Action
H - FLUSH VALVE @ CR 1016 PS 1 ZONE NR		1-89			0,28			
I - FLUSH VALVE @ CR 2215 PS 2 ZONE NR	Manager and Company of the Company o	2,24		1.96	0.20			<u></u>
J - FLUSH VALVE @ FM 772 PS 3 ZONE NR		7.06	0.06	1.8]	0.24			

RICARDO WATER SUPPLY CORPORATION WEEKLY NAP FORM

AMENDED 06252018

								AMENDED 06252018
Date: 9-21-23	Goal/Baseline	1.5		1.5	0.2	< 0.02	< 0.50 and > 0.10	
INITIAL HERE: 9 VLG	Yellow	1.0		1.0	< 0.10 or > 0.30	> 0.03	>0.50	
	Red	0.75	and the second	:0:7 <i>5</i> ;2	≤0.10 or > 0.50	> 0.05	< 0.10 and > 0.60	
ENTRY	建于新史 文章	Total	Free	Mono	FAA	Nitrite	Nitrate	Action
A - RICARDO MASTER MR NR		1.94	0.05	1.84	0-25			
							· · · · · · · · · · · · · · · · · · ·	
	Goal/Baseline	1.0		1.0	0.2	}		
	Yellow	0.8		0.8	< 0.10 or > 0.30			
	Red	-0.6	N. S. C.	≝0.6⊛	< 0.10 or > 0.50%			
BEFORE INJECTIONS R/NE		Total			FAA	Nitrite	Secondaries	Action
B1 - RWSC PS #1 SAMPLE TAP NR		0.49	40,0	0.34	0.19			
C1 - RWSC PS #2 SAMPLE TAP NR		048	0.02	0.57	0.22			
D1 - RWSC PS #3 SAMPLE TAP NR		ር/12 ·	0.04	0.62	0.20			
-			·			_		
	Goal/Baseline	3.0		2.0	0.2			
	Yellow	1.5		1.5	$\leq 0.10 \text{ or} > 0.30$			
	Red	1:0		1.0	<0:10 or > 0:50			
DOWNSTREAM LOCATIONS		Total			FAA	Nitrite	Nitrate	Action
B1 - RWSC PS #1WEST GST NR		250			0.35			
C1 - RWSC PS #2 SW GST NR			D. De 1		0.32			
D1 - RWSC PS #3 NORTH GST NR		3.10	0.03	2:12	0.13			
	Goal/Baseline							
		1.5		1.5	0.2		< 0.50 and > 0.10	
	Yellow	1.0		1.0	< 0.10 or > 0.30	> 0.03	>0.50	
					<0:10 or > 0:50			
MAXIMUM WATER AGE		Total]			FAA	Nitrite	Nitrate	Action
H - FLUSH VALVE @ CR 1016 PS 1 ZONE NR			0.03		0.29			
I - FLUSH VALVE @ CR 2215 PS 2 ZONE NR		2.02			0,29			
J - FLUSH VALVE @ FM 772 PS 3 ZONE NR		156 1	J.01.	141	0.34			

SCHEDULE OF FEES FOR TAPS, EXTENSIONS & REPAIRS

SCHEDULE OF FEES FO	UK TAPS, EXTENS		
		Beginning	Beginning
		Oct. 2018	Oct. 2019
		FY2019	<u>FY2020</u>
Tap Installation		\$250.00	\$260.00
Meter Installation (Permanent & Temporary)		\$100.00	\$110.00
Meter Register only		\$35.00	\$45.00
metal regions only		400.00	Ų 10100
Meter Box Installation	each	\$50.00	\$60.00
Meter Box Lid only	each	\$25.00	\$35.00
Valve Installation with tap (2in 3in.)	each	\$300.00	\$300.00
and extensions (4in 10in.)	each	\$400.00	\$400.00
Customer Service Inspection - first inspection		\$75.00	\$75.00
Subsequent inspections on same meter		\$50.00	\$50.00
Subsequent hispections on same meter		φ30.00	φου.υυ
Road Bore - 3" line or less		\$24.00 per f	ft. \$30.00 per ft.
- greater than 3" line		\$28.00 per f	•
3		, and the part of	,
Long Service Connections		\$2.00 per 1	ft. \$2.25 per ft.
Line Extensions - 2" line or less		\$2.55 per 1	ft. \$2.55 per ft.
- 2.5" line		\$2.70 per 1	ft. \$2.70 per ft.
- 3.0" line		\$2.95 per t	ft. \$2.95 per ft.
- 4.0" line or greater 1st 100) ft.	\$5.45 per 1	ft. \$5.45 per ft.
- 4.0" line or greater 101 ft 8	ֆ up	\$5.00 per	ft. \$5.00 per ft.
Meter Unlock Fee - regular hours		\$60.00	\$60.00
Meter Unlock Fee - after hours		\$90.00	\$90.00
Meter Removal Fee		\$60.00	\$60.00
Customer Call Out to Shut Off Water		\$35.00	\$35.00
or check for possible leak on customer's		ψ55.00	Ψ30.00
side of meter during regular working hours			
(aide solfficere during regular working nours			
Meter Testing (residential)		\$25.00	\$25.00
Line Repairs with equipment	up to 4" line	\$180.00	\$200.00
Line Repairs/per hour charge		\$270.00	\$300.00
/overtime charge	over 4" line	\$250.00	\$270.00
/per hour charge		\$375.00	\$405.00
/overtime charge			
Danielo Call Out		¢50.00	600.00
Repair Call Out	per man hour	\$50.00	\$60.00
without excavation equipment			
***Includes bee control			
After Hour Call Outs - per man hour	per man hour	\$75.00	\$85.00
(one hour minimum charge)	por man nour	ψ. σ.σσ	400.00
·			
Weekend Residual Checks	per man hour	\$60.00	\$70.00
Hydrant Installation		hourly	hourly
		rate	rate
Valve Installation (not with new tap)		hourly	hourly
		rate	rate



SOUTH TEXAS WATER AUTHORITY

2302 E. SAGE RD.

KINGSVILLE, TEXAS 78363 September 11, 2020

S20-141

Nueces Water Supply Corporation P O Box 415 Kingsville, TX 78364

DATE	DESCRIPTION	W.O. #	Invoiced to others	Due to STWA
08/02/20	After hours call-out to close curb-stop at acct. #100-Smith, CR 77 by FM 3354.	6889	35.00	35.00
08/04/20	Customer service inspection at acct. #1257-Garcia, The Ranch. Passed inspection.	6890	75.00	75.00
08/05/20	Sprayed for bees at acct. #989-Otahal, acct. #114-Guzman, and acct. #1186-Faske.	6891	0.00	90.00
08/05/20	Meter reservice at acct. #1268-Equivel, meter box was also place.	6892	110.00	170.00
07/28/20	Meter unlock at acct. #164-Rodriguez, TVII/Lot 16 CR 77. Meter was locked due to default on COVID 19 payment plan.	6893	0.00	30.00
08/10/20	Meter removal at CR 16. Bridges Specialty no longer using the water hauling meter.	6894	0.00	60.00
08/11/20	Meter reservice at acct. #1270-Cantrell-Sweetwater.	6895	110.00	110.00
08/10/20	Customer service inspection at acct. #1266-Arriaga, CR 18. Passed inspection.	6896	75.00	75.00
08/02/20	Weekend residual checks on rural system and read meters.	6897	0.00	87.50
08/09/20	Weekend residual checks on rural system and read meters.	6898	0.00	35.00
08/12/20	Customer service inspection at acct. #1270-Cantrell, Sweetwater. Passed inspection.	6899	75.00	75.00
08/13/20	Customer service inspection at acct. #1268-Esquivel, Cindy Park I. Passed inspection.	6900	75.00	75.00
08/13/20	Tap & meter set at acct. #1269-DeBarge, CR 14.	6901	735.00	430.00
08/14/20	Repaired leaking flush valve on Hwy 77 & FM 2826.	6902	0.00	510.00

DATE	DESCRIPTION	W.O. #	Invoiced to others	Due to STWA
08/14/20	Repaired leaking flush valve on south side of CR 91 & CR 38.	6903	0.00	210.00
08/17/20	Report of leak caused by customer doing bulldozer work on property at acct. #383-Prukop. Customer replaced our meter box with their own. Installed new meter. Returned after repairs were made on customer's side, found still leaking. Closed curbstop.	6904	145.00	145.00
08/17/20	Customer service inspection at acct. #122-Oyervides, Beechcraft. Passed inspection.	6905	75.00	75.00
08/17/20	Zachary Construction reported leaking 2" valve at CR 79 and FM 666 on southeast corner. Replaced valve.	6906	0.00	1191.25
08/16/20	Weekend residual checks on rural system and read meters.	6907	0.00	35.00
08/19/20	Meter change out at acct. #275-Perez, CR 38. Field Tech went out to verify reading due to an estimated bill. Found register had come off.	6908	0.00	110.00
08/19/20	Customer service inspection at acct. #1237-Silva, CR 2175. Passed inspection.	6909	75.00	75.00
08/21/20	Bee control at acct. #364-Jacobson, FM 3354.	6910	0.00	30.00
08/20/20	After hours call-out to check pressure loss at Bishop East hydro tank. Level hose came off.	6911	0.00	70.00
08/23/20	Weekend residual checks on rural system and read meters.	6912	0.00	35.00
08/25/20	Picked up flush valves for Field Tech-V. Gonzalez.	6913	0.00	52.50
08/25/20	Regular hour unlock at acct. #793-Salinas, Jalin Subdivision. Balance paid in full.	6914	0.00	30.00
08/25/20	Register change-out at acct. #896-Villarreal, CR 10. Register not working.	r 6915	0.00	45.00
08/18/20	Replace broken meter box and lid at acct. #314-Cuellar, Ramirez St., Spring Gardens Subdivision.	6916	0.00	60.00
08/25/20	Regular hour call-out to acct. #148-Navarro, Nye Peterson. Shut off water at customer's request due to leak on property and no cut-off valve. Returned to turn water back on.	6917	35.00	35.00

DATE			Invoiced	Due to
	DESCRIPTION	W.O. #	to others	STWA
08/16/20	Bee control on flush valve on Hwy 44 east of Banquete.	6918	0.00	90.00
08/26/20	Replaced broken meter box at acct. #773-Garcia, Fiesta Ranch, CR 75B.	6919	0.00	60.00
08/27/20	Report of leak at acct. #1023-42 Convenience, Hwy 77 and FM 70. No leaks found. Replaced lid on meter box.	6920	0.00	35.00
08/28/20	Repaired valve on CR 77 and FM 3354 at northeast corner. Dug up valves and placed casing over them.	6921	0.00	800.00
08/30/20	Meter removal at customer's request to cancel at acct. #67-Hess.	6922	0.00	60.00
08/30/20	Weekend residual checks on rural system and read meters.	6923	0.00	35.00

Total Due STWA \$ 5,136.25 Amount Invoiced to Others \$ 1,620.00

Payment due by September 25, 2020 Thank you!

2302 E. SAGE RD.

KINGSVILLE, TEXAS 78363

INVOICE

S20 - 137

September 10, 2020

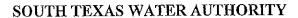
Nueces Water Supply Corporation P.O. Box 415 Kingsville, Texas 78364

	Description				Amou	nt Due
	No. of Connections This Month:	102	.5		-	
1025	General Maintenance (per connection) @	\$	6.25		\$	6,406.25
1025	Read Meters (per connection) @	\$	1.95			1,998.75
3	Sample Collection (per sample) @	\$	40.00			120.00
	Billing Services for Month of: August, 2020					
199 1025 2 1025 15779	Statements @ Meter Removal/Cancel Letters @ Administration (per connection) @	\$ \$ \$ \$ \$ \$	1.10 2.00 1.75 6.00 0.10	08/10/20 08/10/20 08/03/20		218.90 2,050.00 3.50 6,150.00 1,577.90 28.15
1	Developer analysis @	\$	200.00	Bishop Farm Equipment		200.00
				TOTAL	\$	18,753.45

Payment Due By September 30, 2020

Thank You!

For more information about the Authority, including information about the Authority's board and board meetings, please go the Comptroller's Special Purpose District Public Information Database located at https://spdpid.comptroller.texas.gov/ or the Authority's website www.stwa.org



STWA

2302 E. SAGE RD.

S20-140

KINGSVILLE, TEXAS 78363 September 11, 2020

Ricardo Water Supply Corporation 2302 E. Sage Road Kingsville, TX 78363

DATE	DESCRIPTION	W.O.#	Invoiced to others	Due to STWA
8/1/2020	Weekend residual checks on rural system and read meters. Also adjusted chlorine at PS #1 and PS #2.	6320	0.00	245.00
8/3/2020	Ricardo Water Supply Corporation meeting, Frances De Leon and Jo Ella Wagner.	6321	0.00	179.88
8/9/2020	After hours repair on flush valve run over by mower. Valve was located at the end of CR 1026.	6322	0.00	1,392.50
8/7/2020	2nd customer service inspection at acct. #1227-Perez, KJE, Lot 8, FM 772. Passed inspection.	6323	50.00	50.00
8/9/2020	Weekend residual checks on rural system and read meters. Also set out flush valves on CR 1050, CR 2170 and CR 1020.	6324	0.00	175.00
8/7/2020	Customer service inspection at acct. #1228-Garcia, CR 2150. Passed inspection.	6325	75.00	75.00
8/3/2020	Customer service inspection at acct. #1227-Perez, KJE, Lot 8, FM 772. Failed inspection.	6326	75.00	75.00
8/11/2020	Regular hour call-out to shut off water for repair at acct. #382-Muscat, FM 772.	6327	35.00	35.00
8/8/2020	Weekend residual checks on rural system and read meters.	6328	0.00	35.00
8/11/2020	After hour call-out to open curbstop after repair at acct. #382-Muscat, FM 772.	6329	70.00	70.00
8/13/2020	Tap and meter set at acct. #1240-Garza, CR 2160.	6330	585.00	430.00
8/15/2020	After hours due to GST/Tower Failure at PS #2, pressure transmitter may have been damaged when GST roof callapsed and hit line on outside of tank. PS #1 opened to help serve PS #2 area. Nigel returned to close valves.	6331	0.00	367.50

DATE	DESCRIPTION	W.O. #	Invoiced to others	Due to STWA
8/13/2020	Regular hour call-out to shut off water for repair at acct. #382-Muscat, FM 772. 2nd request.	6332	35.00	35.00
8/16/2020	Weekend residual checks on rural system and read meters.	6333	0.00	70.00
8/18/2020	After hour call-out due to power outage at PS #3, generator down at PS #1.	6334	0.00	70.00
8/18/2020	Customer service inspection at acct. #1240-Garza, CR 2160. Failed inspection.	6335	75.00	75.00
8/18/2020	Regular hour lock out due to default payment plan on acct. #1033-Alaniz, FM 2619. Returned to unlock after payment was received.	6336	0.00	30.00
8/17/2020	After hours delivering chlorine and starting BacT Samples.	6337	0.00	70.00
8/15/2020	Weekend residual checks on rural system and read meters.	6338	0.00	70.00
8/22/2020	Weekend residual checks on rural system and read meters.	6339	0.00	70.00
8/21/2020	Regular hour repair at acct. #333-Garcia, FM 1118. Repaired leak on 2" pipe coming from a union, spliced and fixed with 2 clamps.	6340	0.00	1,050.00
8/21/2020	Tap and meter set at acct. #1241-De La Cruz, FM 1118.	6341	585.00	430.00
8/21/2020	After hour work locating water line for tap at acct. #1241-De La Cruz, FM 1118. Tap on WO #6341	6342	0.00	315.00
8/23/2020	Weekend residual checks on rural system and read meters.	6343	0.00	70.00
8/25/2020	Regular and after hours time to repair broken flush valve on CR 2192, west side of CR 1046. Found valve had popped off from glued fitting.	6344	0.00	792.50
8/26/2020	After hours for emergency line locate at CR 1060 south of CR 2170.	6345	0.00	17.50
8/19/2020	2nd customer service inspection at acct. #1240-Garza, , CR 2160. Passed inspection.	6346	50.00	50.00
8/26/2020	Meter removal at acct. #899-Campos, CR 1014 and CR 2140. Meter removed due to non-payment COVID 19 payment plan default.	6347	0.00	60.00

			Invoiced	Due to
DATE	DESCRIPTION	W.O.#	to others	STWA
8/26/2020	Customer service inspection at acct. #1238-Rinche, Nix Road. Passed inspection.	6348	75.00	75.00
8/30/2020	Weekend residual checks on rural system and read meters.	6349	0.00	192.50

Total Due STWA \$6,672.38
Amount Invoiced to Others \$1,710.00

Payment due by September 25, 2020 Thank You!

2302 E. SAGE RD.

KINGSVILLE, TEXAS 78363

INVOICE

S20 - 135

September 10, 2020

Ricardo Water Supply Corporation P.O. Box 1572 Kingsville, Texas 78364

	Description				A	mount Due
	No. of Connections This Month:	104	9			
1049	General Maintenance (per connection) @	\$	5.65		\$	5,926.85
1049	Read Meters (per connection) @	\$	2.50			2,622.50
3	Sample Collection (per sample) @	\$	40.00			120.00
	Billing Services for Month of: August, 2020					
215 1058 3 1049 13818	Final Notice Cards @ Statements @ Meter Removal/Cancel Letters @ Administration (per connection) @ Copies @ Postage	A & & & &	1.10 2.00 1.75 6.00 0.10	08/11/20 08/11/20 08/03/20		236.50 2,116.00 5.25 6,294.00 1,381.80 21.15
				TOTAL	\$	18,724.05

Payment Due by September 30, 2020

Thank You!

For more information about the Authority, including information about the Authority's board and board meetings, please go the Comptroller's Special Purpose District Public Information Database located at https://spdpid.comptroller.texas.gov/ or the Authority's website www.stwa.org

ATTACHMENT 3

FY 2020 Budget Amendments

Memorandum

To: South Texas Water Authority Board of Directors

From: Carola G. Serrato, Executive Director

Date: September 25, 2020

Re: Fiscal Year 2020 Budget Amendments - Final

Background:

Enclosed is an amended FY 2020 budget, with Revenue, Tax and Special Services as the funds within the *General Fund*.

Analysis:

1. Total Revenues increased by \$159,814.

- 2. Total Administrative/Operations Expenditures without Capital Outlay increased by \$106,268 the majority of which is attributed to an increase in water purchased and repairs/maintenance. It should be noted that a portion of the repairs/maintenance increase is as a result of equipment damaged from storms. The majority of those expenses were offset by insurance claims and credited in the miscellaneous revenue line item.
- 3. Budget Section Summaries are as follows:
- Payroll Costs decreased by \$6,662 with the majority of the adjustment attributed to a savings on group insurance premiums. The Board may note that the projected salaries are \$12,641 higher. That increase is as a result of paying out accumulated time for the previous Receptionist and O&M Supervisor in the amount of approximately \$8,900 and payroll costs (\$12,200) for CP techs when they are performing work that is not eligible under the bond requirements. You will also note that the CP amount is nearly identical to the \$12,641 figure; the \$8,900 increase is being offset by the O&M Supervisor vacancy.
- <u>Supplies and Materials</u> increased by \$46,750. This change is primarily attributed to the repairs and maintenance including the aforementioned repairs from storm damage as well as \$3,000 for the Agua Dulce MOV, \$5,000 for the Driscoll pump, \$12,000 for vacuum regulators for the chlorine scales, \$3,200 for repairs to the Kingsville Meter Run and about \$4,400 for repairs to ventilation fans on the chlorine buildings.
- <u>Professional Fees</u> increased by \$13,627 which is due to the legal fees and engineering. The legal fees are associated with wholesale customer negotiations and Aqui IV. The engineering fees are related to the Corrpro survey work.
- <u>Total Consumable Supplies/Materials</u> decreased by \$2,700 primarily due to postage and chemical savings.
- Recurring Operating Costs decreased by \$22,700 which is as a result of utility and property insurance savings as well as a reduction in travel training meetings resulting from COVID-19.
- Miscellaneous Expenses increased by \$750 as a result of an IRS penalty which staff is disputing.
- 4. **Total Capital Outlay** increased by \$37,600 which is associated with the installation of the new flowmeter at the Driscoll Disinfection Booster Station and the Kingsville-RWSC Disinfection Booster Station, which were projects approved by the Board. The \$8,610 in Capital Outlay Engineering is also associated with the Kingsville-RWSC Disinfection Booster Station.
- 5. Total Other Financing Sources did not have any changes.

Memo 09/25/20 Page 2 of 2

6. The **Net Ending Balance** is a positive balance of \$344,908 which could potentially increase by \$25,000 from the Major Repair line item if there are no such repairs in the remaining week of the fiscal year.

Staff Recommendation:

Approve the final FY 2020 Budget amendments.

Board Action:

Determine whether to approve the recommended amendments.

Summarization:

Overall, the ending balance from the original budget approved in September of 2019 compared to the proposed amended budget is an increase of \$15,945.

SOUTH TEXAS WATER AUTHORITY

GENERAL FUND

FY2020 ADOPTED AND PROPOSED FINAL BUDGETS

0.070059 M & O RATE 0.016852 I & S RATE

\$0.426386	HANDI	ING	CHARGE	
MU.47.0.700	11/4/31/1		CHANGE	

	2020	2020	2020	2020	2020	
	ADOPTED	FINAL	FINAL	FINAL	PROPOSED	
	BUDGET	BUDGET	BUDGET	BUDGET	FINAL	VARIANCE
REVENUES		REVENUE	SPEC. SERV.	TAX FUND	BUDGET	
Water Service Revenue	\$1,336,941	\$1,414,144			\$1,414,144	\$77,203
Handling Charge Revenue	\$226,930	\$238,579			\$238,579	\$11,649
Premium Incremental Increase	\$20,000	\$23,200			\$23,200	\$3,200
Surcharge - Out of District	\$7,787	\$9,660			\$9,660	\$1,873
Ad Valorem (Current)	\$1,465,721			\$1,491,975	\$1,491,975	\$26,254
Delinquent Taxes	\$30,000			\$31,575	\$31,575	\$1,575
Penalty & Interest	\$19,000			\$23,535	\$23,535	\$4,535
Interest Earnings	\$60,000	\$26,525			\$26,525	-\$33,475
Other Revenue	\$0					\$0
Operating & Maintenance Fees	\$613,325		\$646,325		\$646,325	\$33,000
Miscellaneous Revenues	\$12,000	\$46,000			\$46,000	\$34,000
TOTAL REVENUES	\$3,791,704	\$1,758,108	\$646,325	\$1,547,085	\$3,951,518	\$159,814
				!		
EXPENDITURES	·					
Water Service Expenditures:						
Bulk Water Purchases	\$1,336,941	\$1,414,144			\$1,414,144	\$77,203
Water Loss	\$0	\$0			\$0	
TOTAL WATER SERVICE	\$1,336,941	\$1,414,144			\$1,414,144	\$77,203
Payroll Costs						
Salaries & Wages -						
Permanent Employees	\$624,584	\$356,037			\$637,225	
Vacation Buy-Back		\$7,487			\$7,487	1
Part-Time Employee	\$17,292				\$8,310	
Overtime - NWSC	\$12,000		•		\$17,320	
Stand-by Pay - NWSC	\$1,300		=		\$1,300	
Overtime - RWSC	\$12,000		•		\$12,377	
Stand-by Pay - RWSC	\$1,300				\$1,300	
Overtime - STWA	\$12,500	•			\$14,500	1
Stand-by Pay - STWA	\$1,300				\$1,300	
Janitorial Pay - STWA Overtime	\$8,500				\$8,500	
Employee Retirement Premiums	\$86,449				\$96,166	
Group Insurance Premium	\$369,467	•			\$332,650	
Unemployment Compensation	\$1,890				\$2,592	1
Workers' Compensation	\$13,067	1			\$13,660	1
Car Allowance	\$6,000				\$6,000	
Hospital Insurance Tax	\$8,525				\$8,825	1
TOTAL PERSONNEL	\$1,176,174	\$628,926	\$540,586		\$1,169,512	-\$6,662
Supplies & Materials						
Repairs & Maintenance	\$80,000	\$127,500	1		\$127,500	\$47,500
Meter Expense	\$5,000	1			\$9,250	
Tank Repairs	\$50,000				\$45,000	
Major Repairs	\$25,000				\$25,000	
TOTAL SUPPLIES & MATERIALS	\$160,000				\$206,750	1
	1,	1 ,200,,000			1 ,,	I

	2020	2020	2020	2020	2020	
	2020 ADOPTED	2020 FINAL	2020 FINAL	FINAL	PROPOSED	
	BUDGET	BUDGET	BUDGET	BUDGET	FINAL	
	BUDGET	REVENUE	SPEC, SERV.	TAX FUND	BUDGET	
Other Operating Expenditures:		RETEROS	or Bot BBRT.	,,,,,,		
Professional Fees						
Legal	\$30,000	\$39,000			\$39,000	\$9,000
Auditing	\$9,750	\$9,454			\$9,454	-\$296
Engineering	\$12,500	\$22,535			\$22,535	\$10,035
Management & Consulting	\$7,500	\$7,500			\$7,500	\$0
Inspections	\$6,000	\$2,000			\$2,000	-\$4,000
Tax Collector Fees	\$50,177			\$50,120	\$50,120	-\$57
Appraisal District Fees	\$26,225			\$25,170	\$25,170	-\$1,055
Leak Detection	\$0	\$0			\$0	\$0
Banquete Overhead Tank Demolition	\$35,000	\$35,000			\$35,000	\$0
TOTAL PROFESSIONAL FEES	\$177,152	\$115,489		\$75,290	\$190,779	\$13,627
	1					
Consum Supplies/Materials	010.500	ea (07	\$3,893		\$6,500	-\$4,000
Postage	\$10,500	\$2,607	\$10,265		\$0,500 \$27,500	-\$4,000 -\$2,500
Printing/Office Supplies/Tech Support	\$30,000	\$17,235 \$6,000	· ·		\$6,000	\$2,500 \$0
Janitorial/Site Maintenance	\$6,000	·			\$68,500	
Fuel/Lubricants/Repairs	\$60,000 \$50,500	\$37,087	\$31,413		\$45,500	-\$7,000
Chemicals/Water Samples	\$52,500 \$1,500	\$45,500 \$3,800			\$3,800	\$2,300
Safety Equipment	\$1,300 \$2,000	\$3,800 \$2,000			\$2,000	•
Small Tools TOTAL CON, SUPPLIES/MATERIALS	\$162,500	\$2,000 \$114,229			\$159,800	-\$2,700
TOTAL CON, SOFT LIES/MATERIALS	\$102,500	\$114,227	Ψ+3,371		0100,000	<i>\$2,700</i>
Recurring Operating Costs						
Telephone/Communications	\$22,000	\$15,555	\$7,945		\$23,500	
Utilities	\$110,000	\$95,000			\$95,000	
D & O Liability Insurance	\$3,500	\$3,250			\$3,250	
Property Insurance	\$47,300				\$43,975	i '
General Liability	\$3,200				\$1,850	
Auto Insurance	\$2,225				\$2,500	
Travel/Training/Meetings	\$10,000				\$5,500	
Rental-Equipment/Uniforms	\$5,000				\$5,250	
Dues/Subscriptions/Publication	\$15,000	· ·			\$15,000	
Pass Through Cost	\$400				\$100	
Educational Materials	\$0				\$0	
TOTAL RECURRING OPER, COSTS	\$218,625	\$187,980	\$7,945		\$195,925	-\$22,700
Miscellaneous						
Miscellaneous Expenditures	\$7,500	\$8,250	1	-	\$8,250	-\$750
TOTAL MISCELLANEOUS	\$7,500				\$8,250	\$750
						212425
Total Administrative & Operations Exp.	\$3,238,892	\$2,675,768	\$594,102	\$75,290	\$3,345,160	\$106,268
Capital Outlay						
Capital Acquisition	\$225,350	\$254,340	1		\$254,340	\$28,990
Engineering	\$0	ł .			\$8,610	
TOTAL CAPITAL OUTLAY	\$225,350				\$262,950	
		ĺ				
TOTAL EXPENDITURES	\$3,464,242	\$2,938,718	\$594,102	\$75,290	\$3,608,110	\$143,868
	I	j			l	I

	2020	2020	2020	2020	2020	
	ADOPTED	FINAL	FINAL	FINAL	PROPOSED	
	BUDGET	BUDGET	BUDGET	BUDGET	FINAL	
		REVENUE	SPEC. SERV.	TAX FUND	BUDGET	
Excess (Deficiencies) of						
Revenue Over Expenditures	\$327,463	-\$1,180,610	\$52,223	\$1,471,795	\$343,408	\$15,945
•						
OTHER FINANCE SOURCE (USES)						
Transfer to Other Funds						
Disposition of Assets (Surplus Sale)	\$1,500	\$1,500	\$0	\$0	\$1,500	\$0
Transfer from Tax Accounts	\$0	\$1,471,795	\$0	-\$1,471,795		\$0
111110111	• • •	, -, ,	·	. , ,		
TOTAL OTHER FINANCING	\$1,500	\$1,473,295	\$0	-\$1,471,795	\$1,500	\$0
SOURCES (USES)	*-,	,,,,,,,,,,,,,,,,,,,,,,,,,,,,,,,,,,,,,,,		, ,		
55 511 (5525)						
EXCESS (DEFICIENCES) OF						:
REVENUES OVER OTHER						
SOURCES (USES)	\$328,963	\$292,685	\$52,223	\$0	\$344,908	\$15,945
oookobo (oobo)	\$320,703	\$2,000	<i>\$02,220</i>	Ψ	\$5,500	72-,- 10
NET INCOME	\$328,963	\$292,685	\$52,223	\$0	\$344,908	\$15,945

Capital Acquisition

Capital Acquisition	Budgeted	Spent or Cost	Variance
ODICINIAL DIDCETED	Duageted	01 0030	T ON TONY
ORIGINAL BUDGETED	#20.500	\$34,205	\$1,705
a. New Truck	\$32,500		\$17,000
b. RWSC Booster	\$15,000	\$32,000	\$17,000
c. Technology Upgrades		***	00.016
 3 computers upgrades & installation 	\$5,000	\$2,684	-\$2,316
d. Large Air Compressor	\$25,000	\$20,400	-\$4,600
e. Truck Utility Bed	\$11,000 Not purchasing due to server upgrade	\$0	-\$11,000
f. New Chlorine & LAS Scales	\$16,850	\$17,135	\$285
g. Banquete PS Including Hydro Tank	\$120,000 Committed to Banquete PS project	\$120,000	\$0
ADDITIONAL PURCHASES			
a. McCauley - In-line Flow meter	\$0	\$16,500	\$16,500
b. Toolbox new field truck-2019 purchase	\$0	\$302	\$302
c. Technology Upgrades			
1) Server Upgrade	\$0	\$11,114	\$11,114
	·		
	\$225,350	\$254,340	\$28,990
Engineering	\$0	\$7,750	\$7,750

SOUTH TEXAS WATER AUTHORITY DEBT SERVICE FUND FY2020 PROPOSED FINAL BUDGET

REVENUES	2020 ADOPTED BUDGET	Year to date 8/31/2020	2020 PROPOSED FINAL BUDGET	VARIANCE
Ad Valorem - Current	\$369,962	\$358,235	\$359,300	-\$10,662
Ad Valorem - Definquent	\$9,500	\$8,252		-\$820
Penalty & Interest - Tax Accounts	\$5,500	\$4,771	· '	-\$450
Out-of-District Surcharge	\$1,873	\$1,717		\$77
Interest on Temporary Investments	\$4,250	\$1,817		-\$2,400
Miscellaneous	\$0	\$1		\$1
TOTAL TAXES & INTEREST	\$391,085	\$374,793		-\$14,254
OTHER FINANCING SOURCES				
	<u>\$0</u>	<u>\$0</u>	<u>\$0</u>	\$0
TOTAL OTHER FINANCE SOURCES	\$0	\$0	\$0	\$0
Total Revenue and Other				
Financing Sources	\$391,085	\$374,793	\$376,831	-\$14,254
EXPENDITURES				
Fiscal Agent Fees	\$200	\$200	\$200	\$0
Bond Interest Expense	\$117,850	\$117,850	\$117,850	\$0
Bond Principal Payments	\$230,000	\$230,000	\$230,000	\$0
Tax Collector Fees	\$12,070	\$14,640	\$12,056	-\$14
Appraisal District Fees	\$6,308	\$6,054	\$6,054	-\$254
Miscellaneous Fees	<u>\$0</u>	<u>\$0</u>	<u>\$0</u>	\$0
TOTAL EXPENDITURES	\$366,428	\$368,744	\$366,160	-\$268
OTHER USES				
TOTAL EXPEND. & OTHER USES	\$366,428	\$368,744	\$366,160	-\$268
Excess Revenues and Other Financing Sources Over (Under) Expenditures and Other Uses	\$24,657	\$6,050	\$10,672	\$13,985
	Ψ2 1,007	ψ0,000	Ψ10,072	1 415,705

SOUTH TEXAS WATER AUTHORITY FY 2020 FINAL BUDGET CAPITAL PROJECT FUND

Cost of Bond Issuance:

\$107,386.40

Proposition #1: REGIONAL WATERLINE

Proposition #3: BISHOP FACILITY

\$1,900,000.00

Proposition #2: KINGSVILLE PUMP STATION

\$2,925,000.00 \$375,000.00 CURRENT BALANCE: as of August 31, 2020

\$725,753

¢5 207 296 40

	\$5,307,386.40					
					2020	FINAL
	2013, 2014, 2015	2017	2018	2019	REVENUE &	2020
	2016	REVENUE &	REVENUE &	REVENUE &	EXPEND.	REVENUE &
	REVENUE &	EXPEND.	EXPEND.	EXPEND.	as of 08/31/20	EXPEND.
REVENUES	EXPEND.					
Bond Proceeds	\$5,307,386.40	\$0.00	\$0.00	\$0.00	\$0.00	
Interest Earnings	\$13,683.19	\$11,987.27	\$17,651.00	\$22,436.25	\$7,679.00	
Other Income	<u>\$7,167.00</u>	<u>\$0.00</u>	<u>\$0.00</u>	<u>\$0.00</u>	\$0.00	\$10,000.00
Total Revenue and Other						
Financing Sources	\$5,328,236.59	\$11,987.27	\$17,651.00	\$22,436.25	\$7,679.00	\$18,533.00
EXPENDITURES						
Right of Way Acquisition	\$57,436.00	\$0.00	\$0.00	\$0.00	\$0.00	\$0.00
Engineering Fees	\$589,080.00	\$102,326.00	\$5,400.00	\$0.00	\$0.00	\$0.00
Construction Costs	\$2,739,136.33	\$375,603.27	\$228,483.70	\$6,441.00	\$0.00	\$305,000.00
42" Line - Cathodic Protection	\$0.00	\$0.00	\$0.00	\$149,872.34	\$134,109.00	\$150,000.00
Pipeline Condition Assessment	\$100,605.00	\$0.00	\$0.00	\$0.00	\$0.00	\$0.00
Legal & Administrative Fees	\$61,988.00	\$0.00	\$0.00	\$0.00	\$0.00	\$0.00
Cost of Bond Issuance	\$98,669.00	\$0.00	\$0.00	\$0.00	\$0.00	\$0.00
Miscellaneous Fees	<u>\$0.00</u>	\$0.00	<u>\$0.00</u>	<u>\$0.00</u>	\$4,369.00	<u>\$10,000.00</u>
TOTAL EXPENDITURES	\$3,646,914.33	\$477,929.27	\$233,883.70	\$156,313.34	\$138,478.00	\$465,000.00
TOTAL EXPEND. & OTHER USES	\$3,646,914.33	\$477,929.27	\$233,883.70	\$156,313.34	\$138,478.00	\$465,000.00
Excess Bond Proceeds/ Transfer						11.00
to Debt Service to use toward first						
Debt Service payment.	\$8,717.50	\$0.00	\$0.00	\$0.00	\$0.00	\$0.00
Total Financing Expenditures	\$3,655,631.83	\$477,929.27	\$233,883.70	\$156,313.34	\$138,478.00	\$465,000.00
Excess Revenues and Other						
Financing Sources Over (Under)					44.60 -0.5 -3	0.445.457.00
Expenditures and Other Uses	\$1,672,604.76	-\$465,942.00	-\$216,232.70	-\$133,877.09	-\$130,799.00	-\$446,467.00
FUND BALANCE	\$1,672,604.76	\$1,206,662.76	\$990,430.06	\$856,552.97	\$725,753.97	\$410,085.97